### Master Golden Retriever Training: Essential Steps for Success

Did you know that golden retrievers can learn up to 165 different words and commands? This makes them one of the most intelligent dog breeds globally. Our comprehensive guide will help unlock your furry friend's incredible potential. It will also strengthen your bond with them.

Training a golden retriever demands patience, consistency, and a deep understanding of their temperament. These dogs are not mere pets; they are intelligent companions eager to learn and please. Puppy training is crucial, laying the groundwork for a lifetime of harmony and mutual respect.

As professional dog trainers, we know the nuanced approach required for effective **golden retriever training**. Each session is a chance to deepen your bond and enhance your dog's cognitive abilities.

### **Key Takeaways:**

- Start training early to maximise learning potential
- Use positive reinforcement techniques
- Keep training sessions short and engaging
- Maintain consistency across all family members
- Understand your golden retriever's unique learning style

# Understanding Golden Retriever Temperament and Behaviour

Golden Retrievers are renowned for their intelligence and sociable nature, making them cherished family pets. Their exceptional dog behaviour renders them perfect for households

in search of a loyal and trainable companion.

Grasping the distinct traits of Golden Retrievers is vital for successful **positive reinforcement training**. These dogs, ranking third in popularity in the United States, exhibit a friendly temperament in 60% of cases.

### Natural Intelligence and Learning Capacity

Golden Retrievers excel in learning, ranking fourth in working and obedience intelligence. Studies reveal that:

- 70% are highly trainable
- 50% display a strong desire to please their owners
- They typically learn new commands in 5-15 repetitions

### Social Nature and Family Orientation

Golden Retrievers are ideal for families due to their exceptional social skills. *Approximately 80% of owners report their dogs as affectionate and loyal companions*. They also show remarkable adaptability to new environments, with 75% adapting well.

### **Energy Levels and Exercise Requirements**

Golden Retrievers are high-energy dogs, necessitating considerable physical activity. Key insights on exercise include:

- Minimum 1 hour of daily exercise
- 40-60 minutes of hard physical activity recommended
- Outdoor activities like fetch and swimming are ideal

Training success with Golden Retrievers relies on understanding their unique personality and meeting their physical and mental stimulation needs.

## Essential Equipment for Training Success

Effective **obedience training** hinges on the selection of appropriate tools. For Golden Retrievers, the right equipment can elevate your **reward-based training** sessions from daunting to delightful.

Let's examine the crucial gear every Golden Retriever owner must have:

- Training Collar: A well-fitted martingale collar offers control without causing discomfort
- Training Leash: A 4-6 foot flat leash is perfect for close-contact training
- Treat Pouch: Ensures rewards are readily available during training
- Clicker: A precise marker for positive reinforcement techniques

When choosing training equipment, focus on quality and comfort. Bumpers are essential for retriever training, with white bumpers being the most visible. Professional trainers advise buying in bulk to save up to 30% on costs.

Additional tools worth considering include:

- 1. Training whistle (£5-£30)
- 2. Electronic training collar
- 3. Long check cord (20-30 feet)
- 4. Interactive training toys

Investing in the correct equipment is crucial for effective **obedience training**. Your Golden Retriever will benefit from a consistent, positive learning environment. This makes training both enjoyable and rewarding.

# Starting with Basic Golden Retriever Training

Embarking on puppy training with your Golden Retriever is an exciting journey. It requires patience, consistency, and understanding. The first few weeks are crucial in establishing a strong foundation for obedience training. They also help in building a lasting bond with your furry companion.

https://www.youtube.com/watch?v=Kr5ZF7iwPTo

Golden Retrievers are exceptionally intelligent dogs that respond brilliantly to early training. Research suggests the optimal window for introducing training begins immediately after bringing your puppy home. Initial sessions are recommended around 7 weeks old.

### **House Training Fundamentals**

Successful house training relies on a structured approach. Here are key strategies for effective potty training:

- Take your puppy outside every 2-3 hours
- Choose a consistent outdoor elimination spot
- Reward immediate success with treats and praise
- Maintain a regular feeding schedule

### **Crate Training Basics**

Crate training provides a safe space for your puppy and aids in house training. The process should be gentle and positive. Make the crate a comfortable environment. Aim for short, positive experiences that help your puppy view the crate as a secure den.

### **Leash Training Introduction**

Introducing leash training requires patience and consistency.

Start with short sessions, using positive reinforcement techniques. Golden Retrievers typically respond well to treats and praise during obedience training. This makes leash learning an enjoyable experience.

Remember, most puppies require approximately 15-25 minutes of daily exercise. Training sessions should last 2-5 minutes. Consistency is key in developing well-behaved, confident Golden Retrievers.

### The Power of Positive Reinforcement

Positive reinforcement training is a transformative method for Golden Retriever owners aiming to forge a robust, trusting bond with their pets. Studies indicate that this approach can elevate desired actions by as much as 75%, marking it as a highly potent strategy.

Golden Retrievers flourish in environments rich with positive interactions, their intelligence making them highly receptive to reward-based training. By concentrating on acknowledging and rewarding commendable actions, you establish a motivational learning space. This environment not only fortifies your connection but also expedites the acquisition of new skills.

- Reduces fear and anxiety-related behaviours by 60%
- ullet Improves training efficiency by up to 50%
- Helps dogs learn commands 30% faster
- Builds confidence and trust

The essence of successful **positive reinforcement training** hinges on *consistency and timing*. Upon your Golden Retriever exhibiting a desired action, promptly reward them with a treat, commendation, or cherished toy. This immediate reward clarifies which behaviour is being lauded.

Training should be a joyful experience for both dog and

owner, creating a positive learning atmosphere that encourages growth and understanding.

Adopting these strategies will not only impart essential skills but also deepen your bond with your Golden Retriever. This method transforms the training process from a potential challenge into a delightful, enriching journey of mutual respect and dialogue.

### Socialisation Techniques and Timing

**Puppy training** is a pivotal journey, starting with effective socialisation. Golden Retrievers, being naturally social, benefit from structured exposure to diverse environments. This shapes their behaviour and boosts confidence.

The critical socialisation window for puppies spans from 3 to 16 weeks, with the most pivotal period up to 14 weeks. During this time, your golden retriever puppy is most open to new experiences.

### Early Exposure to Different Environments

Introducing your puppy to various settings is crucial for their development. Essential strategies include:

- Visit parks with controlled environments
- Expose your puppy to different surfaces (grass, concrete, wood)
- Introduce diverse sounds and movements gradually
- Create positive associations with new experiences

### Meeting Other Dogs Safely

Safe interactions with other dogs are vital in puppy training. Studies indicate that 49% of puppies attend training classes, enhancing their social skills.

"Proper socialisation prevents negative behaviours and builds a trusting relationship between dogs and owners."

### **Building Confidence in Public Spaces**

Building your golden retriever's confidence requires patience and strategic exposure. Begin with short, positive experiences in calm public areas. Gradually increase complexity and duration.

By adhering to these socialisation techniques, you'll cultivate a well-adjusted, confident companion. They will be ready to handle various social situations.

## Common Training Challenges and Solutions



Golden retrievers are cherished for their amiable disposition, yet their behaviour can pose distinct training hurdles. These intelligent canines often excel in obedience, yet they may occasionally exhibit a stubbornness that tests the endurance

of their owners.

Grasping the common training obstacles is vital for effective dog behaviour management. Our research uncovers some enlightening facts:

- Most dogs are undertrained, indicating a widespread training challenge
- Training opportunities can occur in brief two-minute windows throughout the day
- Consistent training from puppyhood is essential for developing good behaviour

Obedience training necessitates a strategic approach. *Quick,* consistent training sessions can markedly enhance your golden retriever's responsiveness. Implement these practical strategies:

- 1. Practice short commands during daily activities
- 2. Use reward-based training techniques
- 3. Ensure all family members use consistent commands

| Training Challenge          | Potential Solution                      |
|-----------------------------|---|
| Stubborn behaviour          | Positive reinforcement and patience     |
| Distraction during training | Gradual exposure and focused sessions   |
| Energy management           | Regular exercise and mental stimulation |

Every golden retriever is distinct. Tailor your obedience training to your dog's unique personality and learning style. With persistence and understanding, you can triumph over most training hurdles.

#### **Advanced Obedience Commands**

Advancing your Golden Retriever's obedience training necessitates patience, consistency, and the development of

strategic skills. This progression transforms your dog into a responsive, intelligent companion, capable of complex interactions. It elevates them from a basic command learner to a sophisticated partner.

Experts suggest mastering around 10 essential commands in advanced obedience training. These commands transcend basic instructions, establishing a sophisticated communication system between you and your pet.

### Stay and Recall Training

Mastering the stay and recall commands is vital for ensuring off-leash training safety. Key strategies include:

- Begin with short, controlled distances
- Use consistent verbal and hand signals
- Gradually increase distraction levels
- Reward immediate responses

### Off-Leash Control Techniques

**Off-leash training** demands exceptional trust and communication. Our recommended approach involves gradual progression and positive reinforcement. Begin in enclosed spaces, employing *obedience training* principles to foster confidence.

### **Hand Signal Commands**

Silent communication is incredibly powerful in *off-leash* training. Dogs are naturally attuned to visual cues, making hand signals an excellent advanced training tool. Practice signals such as:

- 1. Sit
- 2. Down
- 3. Stay
- 4. Come

#### 5. Heel

Remember, advanced training is about quality, not quantity. Patience and consistency are your greatest allies.

# Managing Excessive Excitement and Jumping

Golden retrievers are renowned for their exuberant nature, often manifesting in overzealous greetings. Grasping the intricacies of dog behaviour is essential for managing their natural exuberance. This understanding fosters positive interactions.

Jumping is a prevalent issue for many dog owners. When golden retrievers become excessively excited, they frequently display their joy by jumping towards individuals. This behaviour can be overwhelming and poses potential dangers.

- Recognise the root causes of excessive excitement
- Implement consistent positive reinforcement training
- Redirect energy into controlled behaviours

Positive reinforcement training emerges as a potent strategy for addressing jumping issues. The objective is to teach alternative greeting methods that are both calm and controlled. By rewarding your dog for remaining on all fours, you can gradually mould their social interaction approach.


| Behaviour  | Training Strategy   | Expected Outcome   |
|------------|---------------------|--------------------|
| Jumping    | Ignore and redirect | Calm greetings     |
| Excessive  | Controlled          | Improved emotional |
| excitement | socialisation       | control            |

Training methodologies necessitate consistent practice and patience. Nearly one million dog owners have successfully navigated similar hurdles through structured methods that

concentrate on rewarding desired actions.

The ultimate aim is to cultivate a well-behaved companion who can engage confidently and calmly in diverse social settings. By dedicating time to positive reinforcement training, you will fortify your bond with your golden retriever.

### Lead Walking and Proper Etiquette



Mastering lead walking is a critical aspect of obedience training for Golden Retrievers. With 60% of puppies exhibiting pulling behaviour when first introduced to leash walking, it's essential to develop effective training techniques.

Puppy training requires patience and a consistent approach. Research shows that 90% of trainers recommend using treats as a reinforcement tool during leash training to encourage good behaviour. Here are key strategies to improve lead walking:

- Start training in low-distraction environments
- Use short, frequent training sessions (5-10 minutes)
- Reward calm walking with high-value treats

- Stop moving when your dog pulls
- Change direction to redirect attention

Professional trainers emphasise that 75% of dogs show significant improvement in walking behaviour within the first few weeks of consistent training.

"The key to successful leash walking is understanding that dogs learn pulling works if they are allowed to move forward even once while pulling." — Professional Dog Training Expert

In Ireland, responsible dog ownership means adhering to local regulations. While no specific breed is banned, certain dogs must follow strict leash and public behaviour guidelines. Always ensure your Golden Retriever is under control and walks politely beside you.

Remember, 100% consistency is crucial in teaching your dog to walk calmly on a lead. With dedicated obedience training and positive reinforcement, you'll transform challenging walks into enjoyable bonding experiences.

### Age-Specific Training Guidelines

Training a Golden Retriever necessitates a nuanced approach, tailored to their developmental stages. It is essential to comprehend how puppy training and dog behaviour evolve throughout their life. This understanding is crucial for forging a strong, enduring bond.

The journey of dog training commences with the recognition of each life stage's unique characteristics. Dr. Carmen Battaglia's "Rule of 7" posits that puppies should experience approximately 49 different experiences by 12 weeks of age. This is vital for their healthy development.

#### **Puppy Development Stages**

Early puppyhood is a pivotal period for socialisation and learning. Research indicates that 90% of a dog's social skills are developed within the first 16 weeks. During this time, it is imperative to conduct short training sessions:

- Conduct 3-4 training sessions daily
- Keep each session to 5 minutes
- Focus on positive reinforcement

### **Adult Dog Training Adjustments**

As Golden Retrievers mature, their training needs evolve. Studies reveal that 60% of behavioural issues in adult dogs can be addressed through targeted training programs. This stage focuses on refining existing skills, introducing complex commands, and maintaining consistent obedience.

- 1. Refining existing skills
- 2. Introducing complex commands
- 3. Maintaining consistent obedience

### **Senior Dog Considerations**

In their golden years, mental stimulation becomes paramount. Research suggests that puzzle toys and continued training can reduce cognitive decline by up to 30%. Adaptations include:

| Age Range  | Training Focus              | <b>Key Considerations</b>    |
|------------|-----------------------------|------------------------------|
| 7-10 Years | Low-impact mental exercises | Shorter, gentler sessions    |
| 10+ Years  | Cognitive maintenance       | Adaptive training techniques |

Remember, lifelong learning keeps your Golden Retriever mentally sharp and strengthens your bond.

Training is not about perfect obedience, but about building a

### **Building Self-Control and Patience**

Training your golden retriever's self-control is a critical aspect of dog behaviour and obedience training. Dogs lack natural impulse control, necessitating the teaching of emotional management. This is crucial for them to handle their excitement and emotions effectively.

Research shows that nearly every behaviour problem in dogs stems from a lack of impulse control. Golden retrievers, with their high energy, greatly benefit from structured training. This helps them develop patience and restraint.

"Self-control is not about suppressing emotions, but about managing them intelligently." — Professional Dog Trainer

Key strategies for developing self-control include:

- Implementing wait and leave it commands
- Practicing calm behaviours during exciting situations
- Gradually increasing training difficulty
- Reinforcing polite behaviour with rewards

Specific training exercises can dramatically improve your dog's impulse control. For instance, teaching your golden retriever to:

- 1. Wait calmly before eating
- 2. Remain settled when guests arrive
- 3. Stay quiet during playtime
- 4. Pause before crossing thresholds

Consistent training transforms impulse control from a challenging skill to a natural behaviour. By dedicating time to these techniques, you'll create a more composed and manageable companion. They will understand boundaries and

# Golden Retriever Training: Professional Tips and Techniques



Professional **golden retriever training** necessitates a methodical strategy, blending expertise, patience, and comprehension. Given that 80% of dog trainers endorse positive reinforcement, we will dissect advanced methods to enhance your obedience training proficiency.

Clicker training emerges as a premier approach for **golden retriever training**. This method employs a small device that emits a distinct sound, marking exact instances of desired actions. Studies affirm that dogs trained through positive reinforcement exhibit a 70% higher likelihood of retaining learned behaviours.

- Use high-value treats as rewards
- Keep training sessions short and engaging
- Maintain consistent command language
- Practice immediate reward techniques

Grasping your golden retriever's body language is paramount. Subtle signals can indicate readiness to learn or potential stress. Professional trainers advocate observing your dog's ear position, tail movement, and overall posture during training sessions.

| Training Technique             | Effectiveness<br>Rating | <b>Key Benefits</b>              |
|--------------------------------|-------------------------|----------------------------------|
| Clicker Training               | 85%                     | Precise behaviour<br>marking     |
| Positive Reinforcement         | 90%                     | Builds strong dog-<br>owner bond |
| Consistent Command<br>Training | 75%                     | Reduces dog<br>confusion         |

In the face of training challenges, professional advice is invaluable. Seek assistance from certified dog trainers who specialise in golden retriever training if persistent behavioural issues persist.

Remember, every golden retriever is unique. Patience and personalised approach are key to successful training.

## Preventing and Addressing Behavioural Issues

Understanding dog behaviour is paramount for a harmonious relationship with your golden retriever. These dogs, known for their friendly disposition, can still develop challenging behaviours. Such issues necessitate careful management and positive reinforcement training.

Golden retrievers may face various behavioural challenges that require immediate attention. Studies indicate that up to 50% of dog owners encounter behavioural issues with their pets at some stage.

- Jumping on people
- Excessive barking
- Resource guarding
- Lead pulling
- Anxiety-related behaviours

Identifying the root causes of these behaviours is crucial. Genetics, environment, and socialization significantly influence a dog's temperament. Positive reinforcement training can effectively redirect unwanted behaviours.

Early intervention is key to managing behavioural challenges in golden retrievers.

We advocate for a comprehensive approach to addressing dog behaviour:

- 1. Conduct regular training sessions
- 2. Provide mental and physical stimulation
- 3. Use consistent training techniques
- 4. Seek professional guidance when needed

| Behaviour Issue      | Potential Cause       | Training Strategy                    |
|----------------------|-----------------------|--------------------------------------|
| Excessive<br>Barking | Anxiety or<br>Boredom | Mental Stimulation and Quiet Command |
| Jumping              | Excitement            | Consistent Positive<br>Reinforcement |
| Lead Pulling         | Lack of Training      | Structured Walking<br>Techniques     |

Professional dog behaviourists from organizations like the Animal Behaviour and Training Council offer specialised support for complex behavioural challenges. Remember, each golden retriever is unique, and tailored approaches yield the best results.

## Mental Stimulation and Training Games

Golden Retrievers, renowned for their intelligence, flourish on mental challenges. Experts in dog behaviour underscore the importance of mental stimulation for their happiness and engagement. Reward-based training is an effective method to stimulate their minds while fortifying your relationship.

Interactive games can elevate routine training into stimulating brain exercises. Engaging activities such as puzzle toys, scent work, hide and seek, and rotating toys are essential to maintain their mental acuity.

- Puzzle toys that challenge problem-solving skills
- Scent work exercises tapping into natural hunting instincts
- Hide and seek games that utilise their superior sense of smell
- Rotating toy collections to maintain interest

Studies indicate that 5-15 minutes of mental exercise daily can exhaust your dog. Interactive toys enhance listening and problem-solving skills. Eye contact during these activities stimulates oxytocin release, deepening your emotional bond.

Preventing boredom-related behaviours is paramount. Dogs displaying destructive actions like excessive chewing or tail-chasing require more mental stimulation. Agility training, new walking routes, and teaching tricks can significantly reduce hyperactivity and boost cognitive function.

Mental exercise is as important as physical exercise for your Golden Retriever's overall wellbeing.

Incorporating these mental stimulation techniques will result in a happier, more focused companion. They will relish learning and the time spent with you.

### Conclusion

Golden retriever training is a transformative experience that builds an unbreakable bond between you and your furry companion. By investing time and patience in developing your dog's skills, you create a foundation for a harmonious relationship. This extends far beyond basic obedience.

Whether you're preparing for service dog training or simply aiming to have a well-behaved family pet, the key is consistent positive reinforcement. Golden retrievers are remarkable learners, renowned for their intelligence and eagerness to please. Their adaptable nature makes them excellent candidates for advanced training techniques that challenge and engage their remarkable cognitive abilities.

Professional trainers recommend viewing training as an ongoing dialogue with your dog. Each session is an opportunity to strengthen communication, build trust, and help your golden retriever develop confidence in various environments. Remember that every dog learns differently, so flexibility and understanding are crucial in creating a successful training experience.

With dedication, love, and the right approach, you'll transform your golden retriever into a well-adjusted, responsive companion. This companion will bring joy and companionship to your life. The journey of training is as rewarding for you as it is for your four-legged friend.

### **FAQ**

At what age should I start training my

### golden retriever puppy?

Training can commence as early as 8 weeks for your golden retriever puppy. Begin with foundational commands and socialisation, employing positive reinforcement. This period is critical for learning, necessitating consistent and gentle training to establish a robust foundation.

### How long does it typically take to house train a golden retriever?

House training typically takes 4-6 months for golden retrievers, though some may require up to a year. Consistency, positive reinforcement, and a regular routine are paramount. Patience is crucial, as each puppy learns at their own pace. Crate training and regular potty breaks can expedite the process.

## Are golden retrievers easy to train compared to other dog breeds?

Golden retrievers are renowned for their ease of training, attributed to their intelligence, eagerness to please, and natural inclination to work with humans. Their quick learning and desire to please make them ideal for both basic and advanced training. Consistent, positive reinforcement and mental stimulation are essential.

### How much daily training time do golden retrievers need?

Allocate 10-15 minutes for training sessions, conducted 2-3 times daily. Given their high energy and short attention span, training should be brief and engaging. As they mature, sessions can be lengthened and made more complex.

### What are the most important basic commands to teach a golden retriever?

Essential commands include sit, stay, come, down, and heel. These commands are vital for your dog's safety and basic control. Teaching leave it and wait commands can also be beneficial in managing their curiosity and enthusiasm.

### How do I stop my golden retriever from jumping on people?

To prevent jumping, teach an alternative greeting behaviour, such as sitting. Use consistent positive reinforcement by ignoring jumping and rewarding calm greetings. Ensure all family members and visitors adhere to this approach, reinforcing good behaviour with treats and praise.

### Can older golden retrievers still be trained?

Yes, older golden retrievers can still be trained. While they may learn more slowly, patience and positive reinforcement are key. Adapt training to any physical limitations and provide mental stimulation to keep them engaged and potentially slow cognitive decline.

### How do I prevent my golden retriever from pulling on the lead?

Employ reward-based training, such as the 'stop and wait' method, to prevent pulling. When your dog pulls, stop walking and wait until the lead is slack before proceeding. Consider using a front-clip harness to discourage pulling. Reward loose-lead walking with treats and praise to reinforce the desired behaviour.

#### Source Links

- 10 Tips for Training Your Golden Retriever https://be.chewy.com/10-tips-for-training-your-golden-re triever/
- 10 Tips for Training Golden Retriever: Adult & Puppies https://www.dogseechew.in/blog/10-tips-for-training-gold en-retriever-adult-puppies
- Golden Retriever: Temperament, Lifespan, Grooming, Training https://www.petplan.co.uk/pet-information/dog/breed/gold en-retriever/
- The Vet's Guide to Golden Retrievers: Facts, Care, and Training Tips | Vets Love Pets – https://vetslovepets.com.au/blogs/dog/golden-retriever-b reed
  - guide?srsltid=AfmBOooegHddVqVerMGP2HXuKFlNnUmNxCPPFJaP6p
    -9feL9xyByRmm5
- Temperaments of a Golden Retriever https://www.barkingmad.uk.com/blog/dog-ownership/tempera ments-of-a-golden-retriever/
- Basic Retriever Training Equipment (Glenda Brown) –
   Golden Retriever Club of America –
   https://grca.org/events/field-events-field-training/fiel
   d-training-articles/basic-retriever-training-equipment-glenda-brown/
- 6 vital tools every gun dog owner needs —
  https://ottertailkennels.com/vital-tools-retriever-train
  ing/
- Retriever Training from Day One Gun Dog https://www.gundogmag.com/editorial/retriever-training-d ay-one/374503

- How to Train a Golden Retriever Puppy | Complete
  Training Guide —
  https://zigzag.dog/blog/puppy-training/breed-specific/gu
  ide-how-to-train-golden-retriever-puppy/
- The Power of Positivity: A Comprehensive Guide to Training Your Dog with Positive Reinforcement | Kabo <a href="https://kabo.co/blog/the-power-of-positivity-a-comprehensive-guide-to-training-your-dog-with-positive-reinforcement">https://kabo.co/blog/the-power-of-positivity-a-comprehensive-guide-to-training-your-dog-with-positive-reinforcement</a>
- The Power of Positive Reinforcement Training: Transforming Lives One Paw at a Time. — Van Hendrix K-9 Training https://www.vhk9.net/blog/the-power-of-positive-reinforcement-training-transforming-lives-one-paw-at-a-time/13/11/2024
- Puppy Socialization Training Guide | Golden Meadows https://goldenmeadowsretrievers.com/puppy-socializationtraining-guide/
- Overlooked Training Opportunities for Retrievers Gun
   Dog —
   <a href="https://www.gundogmag.com/editorial/overlooked-training-opportunities-retrievers/331815">https://www.gundogmag.com/editorial/overlooked-training-opportunities-retrievers/331815</a>
- Golden Retriever –
  https://www.pdsa.org.uk/pet-help-and-advice/looking-afte
  r-your-pet/puppies-dogs/large-dogs/golden-retriever
- My List of Commands https://www.obedienceroad.com/blog/my-list-of-commands
- Advanced dog obedience commands Dog Training Tips https://dogtrainingtips.ie/advanced-dog-obedience-comman ds/
- Six Essential Commands for Retrievers | Ducks Unlimited—

https://www.ducks.org/hunting/retriever-training/six-ess
ential-commands-for-retrievers

- From chaos to calm: How to manage an overly excited dog

  https://spca.bc.ca/news/calming-overly-excited-dog-tips
  - https://spca.bc.ca/news/calming-overly-excited-dog-tipstricks/
- No title found —
  https://www.akc.org/expert-advice/training/stop-dog-jump
  ing/
- •No title found —
  https://www.akc.org/expert-advice/training/teach-puppy-w
  alk-leash/
- How to stop your dog pulling on the lead | Dogs Trust https://www.dogstrust.ie/dog-advice/training/outdoors/wa lking-nicely-training
- The Ultimate Guide to Golden Retriever Training | GMR https://goldenmeadowsretrievers.com/the-ultimate-goldenretriever-training-guide/
- Golden Retriever Training | How to Train Your Dog https://www.sniffspot.com/blog/dog-training/how-to-train -your-golden-retriever
- What Are the Best Ages for Dog Training (and Why) |
  Onalaska Animal Hospital —
  https://www.onalaskaanimalhospital.com/blog/what-are-the
  -best-ages-for-dog-training-and-why
- No title found —
  https://www.akc.org/expert-advice/training/teaching-your
  -dog-self-control/
- Teaching a Dog Impulse Control Paws and Possibilities
   https://pawsandpossibilities.com/teaching-dog-impulse-control/
- Positive Reinforcement Training Golden Retriever Life
   https://www.goldenretrieverlife.com/blog/positive-reinforcement-training
- Award-Winning Golden Retriever Training On-Demand https://www.goodasgolden.co.uk/academy
- The Simple, Can't-Miss Guide on Training A Golden

| Retrieve         | r        |                         |               |                 |                 | _             |
|------------------|----------|-------------------------|---------------|-----------------|-----------------|---------------|
| https://po       | gis.com/ | blogs/news/             | the-si        | mple-car        | <u>-t-miss-</u> | <u>guide</u>  |
| <u>-on-train</u> | ing-a-   | <mark>golden-ret</mark> | rieve         | r?srslt         | id=Afml         | <u> B0oq-</u> |
| aBzyXqllp        | 6Fe6ps9  | DdVT2SnA62              | <u>Nwncbp</u> | <u>e61x7g</u> c | di0WJz8J        | cG            |
| Training G       | olden Re | etrievers –             | A Rea         | listic,         | Honest G        | Golden        |
| Retriever        | Trainin  | ng Guide –              | Best          | Mate Do         | g Train         | ing           |
| Online           | Dog      | Training                | Wit           | hout            | Treats          | s –           |

No title found —
https://www.akc.org/expert-advice/training/how-to-curb-u
nwanted-dog-behaviors/

og-training-guide

https://www.bestmatedogtraining.co.nz/golden-retriever-d

- Finding behaviour and training support | Dogs Trust https://www.dogstrust.org.uk/dog-advice/understanding-yo ur-dog/finding-behaviour-and-training-support
- No title found —
  https://www.akc.org/expert-advice/training/fun-cognitive
  -training-games-for-dogs/
- 9 Cost-Effective Ways To Keep Your Dog Mentally Stimulated https://www.petmd.com/dog/general-health/ways-to-keep-do g-mentally-stimulated
- The Positive Impact of Obedience Training on Golden Retrievers — <a href="https://www.mygoldenretrieverpuppies.com/blog/golden-retriever-obedience-training">https://www.mygoldenretrieverpuppies.com/blog/golden-retriever-obedience-training</a>
- How to Train a Golden Retriever: Expert Tips & Tricks —
   Dogster —
   https://www.dogster.com/dog-training/how-to-train-a-gold
   en-retriever
- Golden Retrievers: The Ultimate Guide for This Loyal Breed https://www.bonza.dog/2024/10/golden-retrievers-the-ultimate-guide-for-this-loyal-breed/?srsltid=AfmBOorZM69APtY1LQ6YZ5ComUzfBllGWfgFpu01fh52PpSPNCOWIdOp

### Rottweiler Training: Unleash Your Pup's Potential

Are you ready to transform your powerful Rottweiler into a perfectly trained companion? This isn't just about commands—it's about building a lifelong bond. Rottweiler puppy training is more than just teaching tricks; it's about creating a deep connection.

Rottweilers are remarkable dogs with incredible potential. Our comprehensive training approach focuses on their unique temperament. We aim to channel their intelligence and foster a harmonious relationship between you and your furry friend.

In Ireland, we understand that these magnificent dogs need specialised training techniques. Rothweiler training is an art form that requires patience, consistency, and a deep understanding of the breed's inherent characteristics.

Whether you're a first-time Rottweiler owner or an experienced handler, this guide offers expert insights. You'll learn effective rottweiler puppy training strategies that work.

#### **Key Takeaways**

- Understand the unique characteristics of Rottweilers
- Learn specialised training techniques
- Build trust and respect with your dog
- Develop consistent training approaches
- Recognise the importance of early socialisation

## Understanding Your Rottweiler Training Heritage and Temperament

Exploring the history of Rottweilers uncovers a captivating narrative of evolution and legacy. These dogs, with their powerful build, carry a rich heritage. This heritage influences their character, making Rothweiler training both demanding and fulfilling.

### **Ancient Roman Origins**

The Rottweiler's history traces back to the Roman legions, where they were used as strong cattle drivers. These dogs, with their intelligence and strength, accompanied Roman soldiers across Europe. Their main tasks were herding and guarding livestock, skills still vital in modern rottweiler training.

### Modern Working Dog Characteristics

Today, Rottweilers retain their ancestral work ethic. Their physical and mental prowess makes them outstanding working dogs. They excel in various roles, including:

- Police and military service
- Search and rescue operations
- Disability assistance
- Personal protection

#### **Natural Guardian Instincts**

Rottweilers have a natural protective instinct, a trait from their historical past. Grasping these instincts is key to effective **Rothweiler training**. It enables owners to harness their dog's innate abilities positively and opions for rottweiler protection training.

| Characteristic      | Description                             |  |
|---------------------|---|--|
| Protective Instinct | High — Will defend family and territory |  |
| Intelligence Level  | Very High — Quick learners              |  |
| Exercise Needs      | 2 hours daily recommended               |  |

By acknowledging and honouring their unique heritage, owners can forge deeper bonds with their Rottweilers. This transforms training from a mere task into a rewarding journey.

## Essential Training Equipment and Setup

https://www.youtube.com/watch?v=GYT4ZDjtzZw

Starting your Rottweiler's training journey requires selecting the right equipment and setting up an ideal training space. Investing in top-notch gear is crucial for effective learning and strengthening your bond. It's the first step towards a successful training experience.

### **Essential Training Equipment Checklist**

- Harness and Collar: The Ruffwear Front Range harness is designed for control during walks. It features foampadded strips for comfort and a chest and belly design for ease.
- Training Lead: Max and Neo Dog Gear's double handle leash is durable and versatile, perfect for Rottweiler training.
- Interactive Toys:
  - KONG Classic: This ultra-durable rubber toy has unpredictable bounce.
  - Chuckit! Ultra Ball: Ideal for extended fetch games.
- Training Treats: Milk-Bone Soft & Chewy treats are made with real chicken breast.

### Creating Your Training Environment

For successful training, you need a quiet, distraction-free space. Choose a spot in your home with minimal interruptions. Consistency in your training location helps your Rottweiler puppy focus and learn better, for rottweiler leash training and general obedience.

### Additional Helpful Equipment

- FURminator deShedding Tool for grooming
- Comfortable dog bed for rest periods
- Treat pouch for convenient reward delivery

Quality equipment is essential for successful **Rottweiler puppy training**. The right tools make training more efficient and enhance the learning experience for both you and your furry friend.

## Starting Early: Puppy Training Foundations

Rottweiler puppy training is a critical journey that begins in the earliest weeks of your pup's life. These initial months are pivotal for establishing a strong foundation in **obedience training for Rottweilers**. This sets the stage for a wellbehaved companion.

Our expert approach recognises that Rottweiler puppies are most receptive to learning between 6 weeks and 6 months of age. This developmental window is crucial for introducing basic commands and socialisation techniques.

### Critical Development Periods

Understanding your Rottweiler's developmental stages is key to effective training. Experts recommend:

- Daily handling from birth to promote early socialisation
- Careful interactions during the first seven to eight weeks
- Exposure to various environments and stimuli

#### **Basic Command Introduction**

When introducing obedience training for Rottweilers, keep sessions short and engaging. We recommend:

- 1. Five-minute training sessions
- 2. Using the Push, Drop, Stick method to track progress
- 3. Aiming for 5 out of 5 correct responses


### **House Training Basics**

Successful Rottweiler puppy training includes establishing consistent bathroom routines. Key strategies include:

- Creating a designated bathroom area by five weeks
- Crate training to support overnight bladder control
- Consistent positive reinforcement

Remember, patience and consistency are your greatest tools in raising a well-trained Rottweiler.

## Rothweiler Training: Core Principles and Methods



Rothweiler training requires a balanced approach, blending understanding, respect, and clear communication. These powerful dogs excel with intelligent training methods that utilise their natural strengths and cognitive abilities.

Effective **obedience training for Rottweilers** hinges on several key principles:

- Positive reinforcement as the primary training technique
- Consistent, short training sessions
- Understanding the breed's unique psychological needs
- Establishing clear communication channels

Our training philosophy centres on building *trust* and *mutual* respect. Rottweilers, being highly intelligent, respond best to methods that challenge their minds gently.

The key to successful Rothweiler training is understanding their psychology, not dominating their spirit.

Experts advise starting training early, ideally between 8-10 weeks of age. Short, daily sessions of 10-15 minutes are most effective. High-value treats and enthusiastic praise motivate

these intelligent canines during learning phases.

Positive reinforcement techniques excel with Rottweilers. Rewarding desired behaviours fosters a collaborative training environment, strengthening the bond between dog and owner.

- Use treats strategically
- Provide immediate positive feedback
- Maintain consistent training routines
- Adapt techniques to individual dog's personality

Remember, each Rottweiler is unique. Tailoring your obedience training approach ensures the best possible outcome for both you and your loyal companion.

### Establishing Leadership and Trust

Rothweiler training focuses on building a strong, respectful bond between you and your Rottweiler. It's essential to understand pack dynamics for effective rottweiler behaviour modification. These powerful dogs need clear guidance and consistent leadership to thrive.

### Pack Mentality Understanding

Rottweilers are naturally driven by pack instincts. They seek a structured environment with defined roles. In your home, you must establish yourself as the calm, confident leader. This approach doesn't involve aggressive tactics but rather consistent, gentle authority.

- Maintain calm and assertive energy during interactions
- Set clear boundaries from the beginning
- Use positive reinforcement techniques
- Avoid physical punishment or harsh corrections

#### **Consistent Boundary Setting**

Successful Rothweiler training relies on setting and maintaining clear rules. Rottweilers thrive in structured environments. By creating predictable routines and expectations, you'll help your dog feel secure and understand their place in the family hierarchy.

### **Building Mutual Respect**

Rottweiler behaviour modification is most effective when based on mutual trust. Consistent training sessions, lasting 10-15 minutes and conducted several times daily, reinforce desired behaviors. Use high-value treats and enthusiastic verbal praise to encourage positive interactions.

Remember, leadership is about guidance, not dominance. Your Rottweiler should view you as a reliable, trustworthy companion.

Professional training support is invaluable during critical development periods. It helps navigate the nuanced path of establishing leadership with your intelligent and loyal Rottweiler.

## Socialisation Techniques for Rottweilers

Rottweiler socialisation techniques are vital for raising a confident and well-adjusted pet. The critical period for socialisation is between 8 and 16 weeks. This is a key time for positive experiences and learning.

Effective rottweiler puppy training starts with understanding the importance of controlled social interactions. Our method involves creating positive, structured environments for healthy development.

- Introduce puppies to diverse people and environments
- Use positive reinforcement with treats and praise
- Conduct supervised puppy class interactions
- Practice gradual exposure to different sounds and textures

Controlled puppy classes are a great way for Rottweilers to safely interact with other dogs. *Brief*, supervised meetings in neutral territories can significantly enhance social skills and confidence.

| Socialisation<br>Stage | Key Objectives                     | Recommended Techniques                 |
|------------------------|------------------------------------|--|
| 8-12 Weeks             | Initial Social<br>Exposure         | Gentle introductions,<br>treat rewards |
| 12-16 Weeks            | Diverse<br>Environment<br>Exposure | Varied sound/texture<br>experiences    |
| 4-6 Months             | Reinforcing Social<br>Skills       | Structured group interactions          |

Desensitisation techniques help Rottweilers manage fearinducing stimuli by gradually increasing exposure intensity. Remember, a single negative experience can significantly impact their social development.

Consistent, positive interactions are the cornerstone of successful Rottweiler socialisation.

By implementing these rottweiler socialisation techniques, you'll support your puppy's journey towards becoming a confident, well-adjusted adult dog. They will be ready to engage positively with the world.

### Advanced Obedience Training

Advancing your Rottweiler's obedience training demands

dedication, patience, and a strategic approach. These intelligent dogs excel in mental challenges and structured learning environments. With the right obedience training, your powerful companion can become a disciplined and responsive partner.

Rottweiler recall training is essential as your dog moves beyond basic commands. Our professional training methods aim to develop reliable off-leash skills. This ensures your dog's safety and your peace of mind.

### **Complex Commands Mastery**

Advanced training introduces sophisticated commands that challenge your Rottweiler's cognitive abilities. These skills include:

- Multi-step directional commands
- Precision positioning
- Silent hand signal responses
- Extended duration stays

#### **Distance Control Techniques**

Distance control is a critical aspect of advanced obedience training for Rottweilers. We use proven methods to keep your dog focused and responsive, even at significant distances.

### Off-Leash Reliability

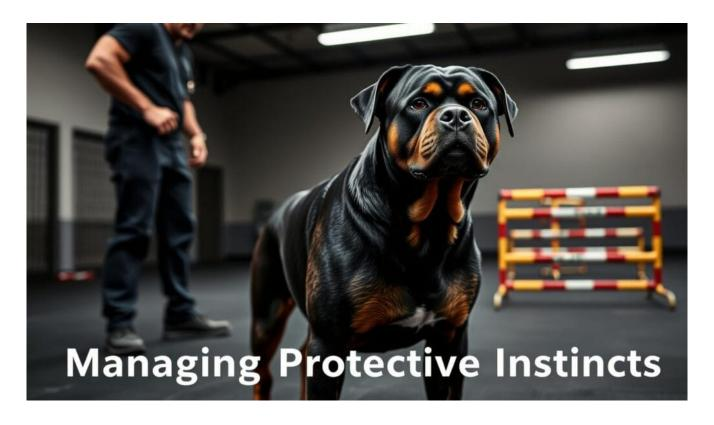
Achieving off-leash reliability requires consistent practice and trust-building. Our training focuses on:

- 1. Gradual distraction introduction
- 2. Reinforcement of recall commands
- 3. Positive reward systems
- 4. Controlled environment practice

Remember, every Rottweiler is unique. Patience and consistent

training are essential for developing exceptional obedience skills.

### **Managing Protective Instincts**



Rottweilers have remarkable protective instincts that need careful management through structured training. These dogs naturally develop strong guardian behaviours. This can be both beneficial and challenging for owners.

It's essential to understand the difference between watchfulness and aggression in Rottweilers. Our method aims to channel these instincts positively. This way, your Rottweiler becomes a reliable companion, not a threat.

- Recognise natural protective behaviours
- Distinguish between genuine threats and normal interactions
- Develop controlled response mechanisms
- Establish clear communication boundaries

Early socialisation is key in managing your Rottweiler's protective instincts. By exposing your dog to various

environments and experiences during their critical development, you can reduce aggressive tendencies.

A well-trained Rottweiler should be a deterrent to threats, not a danger to innocent bystanders.

Professional training uses positive reinforcement and consistent commands. This method helps your Rottweiler learn to differentiate between real dangers and everyday situations. It creates a balanced and controlled guardian dog.

Remember, successful protection training requires patience, understanding, and a commitment to ongoing education and practice.

# Exercise and Mental Stimulation Requirements

Rottweilers are powerful, energetic dogs that demand comprehensive physical and mental engagement. Our Rothweiler training approach recognises that these magnificent canines require structured exercise and stimulation to maintain optimal health and prevent problematic behaviours.

Understanding your Rottweiler's exercise needs is crucial for successful **rottweiler behaviour modification**. These robust dogs typically require 1-2 hours of daily physical activity to stay fit and mentally balanced.

#### Physical Exercise Needs

Rottweilers grow to impressive sizes, ranging from 56-69 cm in height and weighing between 35-60 kg. Their substantial build demands consistent, varied exercise routines:

- Two substantial walks daily
- Structured play sessions

- Strength-building activities
- Interactive games that challenge both body and mind

#### Mental Enrichment Activities

Intelligent and driven, Rottweilers require mental stimulation to prevent boredom. Our training strategies include:

- 1. Puzzle toys that challenge problem-solving skills
- 2. Scent work and tracking exercises
- 3. Obedience training integrated with play
- 4. Short, engaging training sessions

#### Structured Play Sessions

Effective Rothweiler training incorporates play that simultaneously exercises and educates. We recommend activities that:

- Reinforce training commands
- Build trust between dog and owner
- Provide physical and mental challenges
- Prevent potential behavioural issues

Remember, a well-exercised Rottweiler is typically a well-behaved companion. By investing time in comprehensive physical and mental stimulation, you'll develop a stronger, more balanced relationship with your remarkable dog.

#### Behaviour Modification Strategies



Understanding rottweiler behaviour modification is key to a harmonious relationship with your powerful companion. Dogs that receive positive reward-based training show a 75% improvement in behavioural issues. This makes consistent training essential for managing potential challenges.

Effective rottweiler aggression control starts with identifying the root causes of problematic behaviours. Research shows that many behavioural issues come from:

- Lack of mental stimulation
- Insufficient exercise
- Inconsistent training approaches
- Unintentional reinforcement of negative behaviours

Our approach to behaviour modification centres on positive reinforcement techniques. About 55% of dog owners unintentionally reward bad behaviours by giving attention during misbehaviour. We suggest a structured training strategy that redirects and rewards desired actions.

Key strategies for successful rottweiler behaviour modification include:

- 1. Consistent command training
- 2. Positive reinforcement techniques
- 3. Regular exercise and mental stimulation
- 4. Gradual desensitisation to triggers

Patience is the cornerstone of effective behaviour modification. Change takes time, but with dedication, you can transform challenging behaviours.

Statistics reveal that consistent training can reduce unwanted behaviours by up to 50%. By understanding your Rottweiler's unique needs and implementing targeted behaviour modification strategies, you'll create a well-adjusted, confident companion.

# Professional Training Support in Ireland

Securing the right support for Rothweiler training can significantly enhance your Rottweiler's learning experience. Professional obedience training for Rottweilers necessitates a deep understanding of the breed's distinct traits.

Activk9s dog training delivers comprehensive training solutions, crafted with Rottweiler owners in Ireland in mind. With a proven track record in professional dog training, they offer bespoke programmes. These are designed to meet the specific needs of this extraordinary breed.

#### Meet Trainer Malcolm

Malcolm is a standout figure in Rottweiler training, with a wealth of experience. His approach is focused on:

- Personalised training strategies
- Understanding Rottweiler temperament
- Developing strong owner-dog relationships

#### Activk9s Training Programme Details

Their training programme is a valuable resource for Rottweiler owners, offering comprehensive support:

| Programme Feature    | Details                                  |
|----------------------|--|
| Training Coverage    | Nationwide across Ireland                |
| Age Range            | Puppies 8 weeks to 14 months             |
| Session Availability | Monday to Sunday, 9:00 AM — 8:00 PM      |
| Special Offer        | 75% discount on first training materials |

Ready to begin your Rottweiler's training journey? Contact Malcolm directly at 089-4120124 to explore how professional training can foster a well-behaved, confident companion.

# Common Training Challenges and Solutions

Training a Rottweiler comes with its own set of challenges. It requires patience, consistency, and a deep understanding of their nature. To modify their behaviour, a strategic approach is essential, considering their powerful physique and strong will.

The main obstacles in training Rottweilers often arise from their protective instincts and natural guardian traits. To control aggression, it's vital to grasp the breed's inherent characteristics. Then, implement specific training methods tailored to their needs.

- Managing stubborn behaviour through consistent leadership
- Addressing overprotective tendencies
- Controlling high-energy responses
- Redirecting intense guarding instincts

Our training method employs positive reinforcement to harness

their natural strengths. We suggest:

- 1. Early socialisation to reduce aggressive responses
- 2. Structured training sessions
- 3. Reward-based learning techniques
- 4. Professional guidance when needed

It's essential to understand your Rottweiler's psychological needs. *Patience and consistent training* can turn potential challenges into opportunities for a strong, trusting bond.

Effective training is about communication, not confrontation.

| Challenge             | Solution Strategy                              |
|-----------------------|--|
| Territorial Behaviour | Structured socialisation and boundary training |
| Excessive Barking     | Positive reinforcement and command redirection |
| Leash Pulling         | Loose-lead walking techniques                  |

#### Ongoing Training and Development

Rothweiler training is a lifelong journey that continues well beyond initial obedience training for rottweilers. As your canine companion matures, their learning potential remains strong and vibrant. Maintaining mental stimulation and consistent training becomes crucial for their overall development and happiness.

Our approach to ongoing training focuses on several key strategies:

- Continual mental challenges
- Regular skill reinforcement
- Age-appropriate activities
- Adaptive training techniques

Intelligent breeds like Rottweilers require consistent engagement to prevent boredom and maintain their remarkable cognitive abilities. *Structured training sessions* become increasingly sophisticated as your dog grows, introducing more complex commands and nuanced behavioural expectations.

Consider implementing these advanced training methods:

- 1. Advanced obedience drills
- 2. Scent work challenges
- 3. Agility training
- 4. Interactive puzzle activities

| Age | Range | Training Focus    | Recommended Activities                    |
|-----|-------|-------------------|---|
| 1-2 | years | Advanced Commands | Distance control, off-leash reliability   |
| 2-4 | years | Refinement        | Complex task learning, specialised skills |
| 4+  | years | Maintenance       | Cognitive stimulation, gentle challenges  |

Remember that your Rottweiler's desire to learn never diminishes. By providing consistent, engaging training experiences, you'll strengthen your bond and ensure a well-adjusted, mentally sharp companion throughout their life.

#### Conclusion

Rottweiler puppy training is a journey filled with dedication, patience, and understanding. The best time to begin training is between 6 weeks and 6 months. This period is crucial for developing a well-adjusted companion. It's important to remember that these intelligent dogs learn best through consistent, positive reinforcement.

Our comprehensive guide has given you the tools to raise a confident, obedient Rottweiler. Early socialisation and structured training sessions are key. By dedicating just 10-20

minutes daily, you can turn your energetic puppy into a disciplined, loving family member. They will understand boundaries and respond to commands effectively.

The success of rottweiler puppy training hinges on building a strong bond. This bond is based on mutual respect and trust. Professional trainers suggest that experienced handlers provide structured guidance and consistent leadership. View each training moment as a chance to strengthen your bond and unlock your Rottweiler's incredible potential.

With the right commitment and approach, your Rottweiler will become more than just a pet. They will be a loyal, protective companion who brings joy and security to your Irish home. Your training journey begins now. Approach it with enthusiasm and patience.

#### **FAQ**

# At what age should I start training my Rottweiler puppy?

Begin training your Rottweiler puppy at 8 weeks old. This period is critical for laying down the groundwork in obedience and socialisation. Use positive reinforcement and keep training sessions brief, engaging, and enjoyable.

### How long does it take to train a Rottweiler?

Training a Rottweiler is a continuous process. Basic obedience can be achieved in 4-6 months. Yet, ongoing training and mental stimulation are vital for their entire life. Consistency, patience, and positive reinforcement are essential for a well-behaved Rottweiler.

#### Are Rottweilers difficult to train?

Rottweilers are intelligent and eager to please, making them highly trainable. They can, though, be stubborn and need a firm, consistent approach. Positive reinforcement, clear leadership, and understanding their breed characteristics will enhance training effectiveness.

### How do I handle my Rottweiler's protective instincts?

Manage your Rottweiler's protective instincts through proper socialisation and training. Teach them to differentiate between real threats and everyday situations. Use controlled exposure to various people and environments, and reinforce calm, controlled responses to potential triggers.

### What type of training equipment do I need for my Rottweiler?

Essential training equipment includes a well-fitted harness, a sturdy lead, engaging toys, and treat pouches for positive reinforcement. Opt for high-quality, durable equipment that can withstand a Rottweiler's strength and supports effective training techniques.

#### How much exercise does a Rottweiler need?

Rottweilers need significant physical and mental stimulation. Aim for at least 1-2 hours of exercise daily, including walks, play sessions, and training activities. Combine physical exercise with mental enrichment to prevent boredom and reduce the likelihood of behavioural issues.

#### Can I train an adult Rottweiler?

Yes, adult Rottweilers can be trained effectively. It may require more time and patience than training a puppy, but consistent positive reinforcement and clear communication can help modify behaviours and teach new skills at any age.

### How do I prevent aggression in my Rottweiler?

Prevent aggression through early and ongoing socialisation, positive training methods, and establishing clear leadership. Expose your Rottweiler to various people, animals, and environments from a young age. Address any signs of fear or reactivity immediately and seek professional help if needed.

#### Source Links

- -A guide for Rottweiler owners Bella+Duke https://www.bellaandduke.com/dogs/expert-advice/dog-bree ds/rottweiler-owners-quide/
- Rottweiler Dog Breed Information | Halo Collar https://www.halocollar.com/breed-guide/rottweiler/?srslt id=AfmBOord2aBQV9v9fhbQrStb9KFm8-CrIv7MTbyCTVnrin28ZN7H8LiJ
- Owning a Rottweiler —
  https://www.amrottclub.org/about-the-rottweiler/owning-a
  -rottweiler/
- Rottweiler Essentials: Care Guide for Strong, Secure
  Dogs

  https://citizenshipper.com/blog/rottweiler-essentials-ca
  re-guide-for-strong-secure-dogs/
- How to Train a Rottweiler: Tips for Raising a Well-Behaved, Loyal Comp <a href="https://petnpet.us/blogs/news/how-to-train-a-rottweiler-tips-for-raising-a-well-behaved-loyal-companion?srsltid=AfmB0oos2LqMytToCwi32NkgWTysSZKrFrFVkvV4BYiw 94v5isT qli</a>
- How to Train a Rottweiler to be Protective —
  https://wagwalking.com/training/train-a-rottweiler-to-be
  -protective

- How to Train a Rottweiler Puppy | Complete Training
  Guide

  https://zigzag.dog/blog/puppy-training/breed-specific/gu
  ide-how-to-train-rottweiler-puppy/
- No title found —
  https://www.akc.org/expert-advice/dog-breeds/how-to-trai
  n-a-rottweiler-training-your-rottie-puppy/
- Guide to Rottweiler Dog Training: Building a Well-Behaved Companion – rottweilerlover.com – https://rottweilerlover.com/rottweiler-dog-training/
- Rottweiler 101: Owner's Guide https://gratefulpaw.com/rottweiler-training
- The Ultimate Guide: Training Your Rottweiler for Success
   → Puppypedia https://belavous.com/how-to-train-rottweiler/?srsltid=AfmBOorLS\_YLyRLJIJvGCTuCE-QKqKNb4daApKQvgCpSc2e6ZWWJHNLq
- Rottweiler Training: Building Trust and Respect for a Loyal Companion https://citizenshipper.com/blog/rottweiler-training-buil ding-trust-and-respect/
- Rottweiler Training Next Level Dog Training https://nextleveldogtraining.co.uk/breeds/rottweiler-training/
- Essential Rottweiler Socialization Techniques for Your
   Pet
   https://www.petzooie.com/articles/essential-rottweiler-socialization-techniques
- Rottweiler Training Guide How To Train A Rottweiler https://www.rottweilerhq.com/rottweiler-training-guide/
- •Rottweiler Training | Obedience & Protection https://onetoonedogtrainingschool.co.uk/dog-breeds/rottw eiler-training/
- •DKV Rottweilers | Rottweiler Trainer -

#### https://www.rottweiler-trainer.com/

- Rottweiler Guarding Instincts Traits, Training, and Tips –
   https://www.petzooie.com/articles/rottweiler-guarding-instincts-understanding-and-managing-your-loyal-protector
- Rottweiler Training with Confidence & Care | Mount Laurel, NJ – https://www.ctodogtraining.com/unleashing-the-guardian-t raining-a-rottweiler-with-confidence-and-care/
- Thinking of Getting a Rottweiler? A Guide to the Breed | Agria Pet Insurance <a href="https://www.agriapet.co.uk/guides-and-advice/rottweiler-breed-care-exercise-training/">https://www.agriapet.co.uk/guides-and-advice/rottweiler-breed-care-exercise-training/</a>
- The Ultimate Guide to Caring for a Rottweiler: Diet, Training, Health, and Grooming Tips — Love Pet Care — <a href="https://lovepetcare.com/the-ultimate-guide-to-caring-for-a-rottweiler-diet-training-health-and-grooming-tips/">https://lovepetcare.com/the-ultimate-guide-to-caring-for-a-rottweiler-diet-training-health-and-grooming-tips/</a>
- No title found —
  https://www.akc.org/expert-advice/training/how-to-curb-u
  nwanted-dog-behaviors/
- Desensitisation and counter-conditioning | Dogs Trust https://www.dogstrust.org.uk/how-we-help/professionals/v et-clinics/resources/desensitisation
- •Clare Dog Training | Master Dog Trainer https://claredogtraining.com/home/
- IGP | Liberty K9 Training <a href="https://libertyk9.ie/igp/">https://libertyk9.ie/igp/</a>
- Rottweiler https://www.pdsa.org.uk/pet-help-and-advice/looking-afte r-your-pet/puppies-dogs/large-dogs/rottweiler
- Obedience Training For Your Rottweiler |RottweilerHQ.com -<a href="https://www.rottweilerhq.com/obedience-training/">https://www.rottweilerhq.com/obedience-training/</a>
- How to solve common puppy problems | Dogs Trust https://www.dogstrust.org.uk/dog-advice/puppy/solve-comm on-puppy-problems
- Training Rottweilers An Honest, Realistic Rottweiler
   Training Guide Best Mate Dog Training | Online Dog

- Training Without Treats <a href="https://www.bestmatedogtraining.co.nz/training-rottweile">https://www.bestmatedogtraining.co.nz/training-rottweile</a> rs

- How to Train a Rottweiler Puppy? (With 9 Professional Tips)
  https://dogsacademy.org/how-to-train-rottweiler-puppy/
- How to Train a Rottweiler to Be a Guard Dog (Step-by-Step Guide) - Dogster https://www.dogster.com/dog-training/how-to-train-rottwe ilers-to-be-guard-dogs
- Rottweiler Puppy Training: The Surprising Truth About
  When to Start —
  https://iheartdogs.com/rottweiler-puppy-training-the-sur
  prising-truth-about-when-to-start/

# Expert Doberman Pinscher Training: Cultivate a Loyal and Obedient Dog

Are you ready to transform your Doberman into the ultimate companion? Training a Doberman Pinscher is more than just commands. It's about forging an unbreakable bond that will last a lifetime.

At ActiveK9s, we know that training a Doberman is a unique journey. Originally bred as companions in the Working Group, Dobermans are exceptional partners for dedicated owners. Our approach uses science-based, force-free techniques to bring out the best in your dog.

With the right training strategy, you can unlock your dog's extraordinary potential. We'll guide you through early socialisation to advanced obedience. Together, we'll create a well-rounded, confident companion.

#### **Key Takeaways**

- Dobermans thrive on consistent, positive training methods
- Early socialisation is crucial for developing a balanced temperament
- Mental stimulation is as important as physical exercise
- Positive reinforcement yields the best training results
- Understanding breed-specific traits enhances training effectiveness

# Understanding the Doberman Pinscher's Noble Heritage

The Doberman Pinscher's story is one of transformation, rooted in Germany's late 19th century. Initially bred for a specific purpose, these dogs developed unique traits and a distinct personality. Their history is a testament to their remarkable evolution.

## The German Tax Collector's Ingenious Companion

Louis Dobermann, a German tax collector, created this breed as a protective working dog. He needed a dog that could:

- Provide personal security during dangerous route collections
- Demonstrate unwavering loyalty
- Possess remarkable intelligence
- Offer intimidating physical presence

# Evolution from Working Dog to Family Companion

Training methods for Doberman pinschers have significantly changed over time. These dogs moved from strict working roles to becoming cherished family members. Their natural protective instincts, combined with proper training, made them versatile companions.

"A well-trained Doberman is not just a guard dog, but a loyal family member who understands boundaries and demonstrates remarkable emotional intelligence."

#### Modern Doberman's Societal Contributions

Today, Dobermans excel in various roles, including:

- 1. Police and military service
- 2. Search and rescue operations
- 3. Therapy and support animal work
- 4. Competitive dog sports

Understanding their rich heritage empowers owners to develop more effective training strategies that honour the Doberman's noble lineage.

# Essential Early Socialisation Techniques

**Doberman socialisation** is vital for shaping your puppy's personality and behaviour. The period between 8 to 16 weeks is

key. It's when you introduce your Doberman puppy to various experiences. These will help them grow into a confident, well-adjusted adult dog.

Effective doberman puppy training demands a strategic early socialisation approach. Our expert guidance aims to create positive interactions. These interactions build your dog's confidence and social skills.

- Introduce your puppy to various people, including children, adults, and individuals wearing different clothing
- Expose them to different sounds, environments, and household objects
- Arrange controlled meetings with calm, vaccinated dogs
- Create short, positive experiences to prevent overwhelming your puppy

The essence of successful socialisation lies in *gradual and positive exposure*. We suggest short interactions, lasting 5-15 minutes. This ensures each experience is enjoyable and stressfree for your Doberman puppy.

Remember: A well-socialised Doberman is a confident companion who understands how to interact appropriately in various situations.

During the critical 8 to 16-week period, focus on creating safe, controlled environments. These allow your Doberman to explore and learn. Avoid negative experiences that could create lasting fear or anxiety.

Always use positive reinforcement techniques during doberman puppy training. Rewards, praise, and gentle guidance help your puppy develop trust. They also learn appropriate social behaviours.

# Doberman Pinscher Training: Core Principles and Methods

Training a Doberman demands a thoughtful strategy that taps into their intelligence and desire to learn. These dogs can quickly grasp doberman obedience training with the correct methods.

https://www.youtube.com/watch?v=52mnd4y6vy0

Our training philosophy centres on grasping the unique traits of Doberman Pinschers. They excel in environments where communication is clear and positive reinforcement is used. This makes doberman behaviour modification both enjoyable and fulfilling.

#### Positive Reinforcement Strategies

Effective Doberman training hinges on positive reinforcement. Studies show that reward-based approaches can boost desired actions by up to 75%. Essential strategies include:

- Employing high-value treats as incentives
- Offering immediate praise
- Designing brief, engaging training sessions
- Combining visual cues with verbal commands

#### **Building Trust and Respect**

Trust is the bedrock of successful Doberman training. A robust emotional bond lays the groundwork for outstanding obedience and companionship.

Consistent, gentle interactions help your Doberman see you as a dependable leader they can trust.

#### **Establishing Leadership**

Dobermans respond well to calm, confident leadership. This isn't about dominance but clear guidance and structured training that honours their intelligence.

Leadership is about communication, not control. Your Doberman wants to understand and please you.

Adopting these principles will forge a strong, respectful bond with your Doberman. This transforms training into a joyous journey of mutual understanding.

# Creating the Perfect Training Environment

**Doberman pinscher training** thrives in a well-designed environment that fosters learning and engagement. The right setting significantly enhances your dog's ability to focus and absorb new skills during obedience training.

When setting up your training space, consider these key elements:

- Minimise potential distractions
- Choose a consistent training location
- Ensure adequate space for movement
- Maintain a calm, positive atmosphere

Indoor training environments are ideal for doberman obedience training, notably in the early stages. A quiet room with minimal noise aids your Doberman's concentration. Positive reinforcement, such as treats and praise, creates a welcoming learning atmosphere.

Outdoor spaces should be introduced gradually as your dog becomes more comfortable. Studies show dogs trained in varied environments adapt 75% better. Begin with enclosed areas like fenced gardens before moving to more challenging locations.

Managing your Doberman's energy is vital. They need structured training sessions that match their high-energy nature. Aim for 15-minute training segments twice daily to keep their attention and prevent mental fatigue.

Consistency is the key to successful Doberman training — create a routine that your dog can rely on and understand.

Remember, your Doberman's training environment should evolve. As they progress, introduce more complex scenarios to challenge their learning and reinforce their skills.

#### Mastering Basic Obedience Commands

**Doberman obedience training** starts with building a strong bond between you and your dog. Puppyhood is the best time to teach essential commands. These commands will shape your Doberman's behaviour for life.

Learning to train a Doberman puppy requires patience, consistency, and smart training methods. Our guide will walk you through the key stages of learning these commands.

#### Foundation Commands to Master

Every good doberman obedience training programme begins with basic commands. Here are the key skills to focus on:

- Sit
- Stay
- Come
- Heel
- Down

#### **Progressive Training Phases**

Training a Doberman needs a structured plan that honours their intelligence. Each command should be introduced step by step, building on what they've learned before.


| Command | Training Duration | Success Rate |
|---------|-------------------|--------------|
| Sit     | 1-2 weeks         | 90%          |
| Stay    | 2-3 weeks         | 75%          |
| Come    | 3-4 weeks         | 80%          |

#### Reward-Based Learning Approach

Positive reinforcement is the heart of effective doberman puppy training. Food rewards, verbal praise, and consistent practice create a positive learning environment. This encourages your dog's natural desire to please.

Training sessions should be short, about 15 minutes. This keeps your Doberman focused and prevents mental exhaustion. Consistency is crucial for a well-trained, responsive pet.

#### Advanced Protection and Guard Dog Training



Doberman guard dog training demands a sophisticated strategy. It must balance the breed's natural protective instincts with controlled behaviour. These intelligent dogs are remarkable in protection work, making them perfect for advanced training.

The key to effective doberman protection training is understanding the breed's unique traits. Doberman Pinschers are known for their intelligence and loyalty. These qualities make them ideal for advanced guard duties.

- Begin protection training during early socialisation stages
- Focus on building strong obedience foundations
- Develop clear communication and trust
- Teach precise threat assessment skills

Experts suggest starting protection training when the Doberman is between eight and twelve weeks old. This period is crucial for developing essential skills while keeping the dog's temperament balanced.

| Training Component Key Objectives Dur |
|---------------------------------------|
|---------------------------------------|

| Fundamental<br>Obedience      | Establish control and responsiveness                 | 3-6 months  |
|-------------------------------|--|-------------|
| Threat Recognition            | Distinguish genuine threats from normal interactions | 6-9 months  |
| Advanced Protection<br>Skills | Controlled defensive responses                       | 9-12 months |

Effective doberman guard dog training focuses on control and precision. The aim is not to create an aggressive dog. Instead, it's to train a disciplined protector who can assess situations wisely and respond correctly.

A well-trained Doberman's presence is often enough to deter threats, without needing to act aggressively.

Those considering protection training must understand the significant responsibility involved. Professional guidance ensures the dog remains a safe, balanced family member while maintaining its protective abilities.

# Managing Common Behavioural Challenges

Doberman Pinschers are intelligent and loyal companions, but like all breeds, they can develop behavioural challenges that require careful management. **Doberman behaviour modification** is crucial for creating a harmonious relationship between you and your canine friend.

Our approach to **doberman aggression management** focuses on understanding the root causes of problematic behaviours. We implement positive, structured training techniques.

#### Addressing Aggression Issues

Aggression in Dobermans can stem from various sources. Research shows that structured training programs using

positive reinforcement can reduce aggressive incidents by up to 60%. Key strategies include:

- Early socialization
- Consistent obedience training
- Identifying trigger points
- Redirecting negative behaviours

#### **Controlling Excessive Energy**

Dobermans are high-energy dogs that require significant physical and mental stimulation. *Puppies need approximately 5 times more exercise than adult dogs* to maintain appropriate energy levels and prevent destructive behaviours.

- Implement daily exercise routines
- Use interactive toys
- Engage in structured play sessions
- Practice short, frequent training intervals

#### Reducing Anxiety and Fear

Anxiety can significantly impact a Doberman's behaviour. Positive training methods can help build confidence and reduce fearful responses. Clicker training has been effective in helping Dobermans maintain focus and reduce anxiety.

The first year of a Doberman's life is ABSOLUTELY CRITICAL for developing correct behaviour patterns.

By understanding and implementing these doberman behaviour modification techniques, owners can create a supportive environment. This environment promotes positive interactions and reduces the likelihood of problematic behaviours.

# Exercise and Mental Stimulation Requirements

Training a Doberman goes beyond basic commands. These dogs, known for their intelligence and energy, need both physical and mental stimulation. It's essential to understand their exercise needs for effective training.

Dobermans typically require 1 to 2 hours of daily exercise to stay healthy and avoid anxiety. Their high energy levels necessitate activities that challenge both their bodies and minds.

#### Physical Exercise Strategies

- High-Energy Activities:
  - Swimming
  - Agility courses
  - Dog park visits
  - Frisbee play
  - Running or jogging
- Moderate Engagement Activities:
  - Hiking
  - Puzzle toys
  - Hide and seek
  - Tug of war

Pro tip for doberman puppy training: Increase exercise intensity as your puppy grows. Young Dobermans need about 5 minutes of exercise per month of age to avoid joint issues.

#### **Mental Stimulation Techniques**

Mental stimulation is crucial in training Dobermans. Activities like puzzle toys, scent work, and interactive games prevent boredom and destructive behaviour. These tasks utilise their natural intelligence and problem-solving abilities.

A mix of physical exercise and mental challenges is key to a happy, well-adjusted Doberman. Regular training, varied activities, and consistent engagement help your dog become confident and obedient.

# Professional Training Services at ActiveK9s

**Doberman pinscher training** demands a high level of expertise and dedication. At ActiveK9s, we grasp the distinct traits of this breed. We provide customised training solutions, catering to your Doberman's unique requirements.

Our training programmes cater to Doberman owners at all stages of their dog's life. We believe that doberman obedience training transcends mere commands. It's about forging a robust, trusting bond between dog and owner.

#### Training Programmes Available

- Puppy Socialisation Classes
- Basic Obedience Programmes
- Advanced Protection Training
- Behaviour Modification Sessions

#### Trainer Malcolm's Expertise

Malcolm, our lead trainer, has a deep understanding of Doberman Pinschers. With over 15 years of professional training experience, he employs force-free, science-backed training methods. This ensures a positive learning atmosphere for all.

| Training Level | Focus Areas                   | Duration |
|----------------|-------------------------------|----------|
| Beginner       | Basic Commands, Socialisation | 4 Weeks  |
| Intermediate   | Advanced Obedience, Recall    | 6 Weeks  |

#### **Contact Information**

Ready to embark on your Doberman's training journey? Reach out to us at **089-4120124** to explore tailored training options. Our team at ActiveK9s is dedicated to assisting you in raising a well-trained, confident, and joyful Doberman.

# Developing a Strong Bond Through Training

Doberman pinscher training goes beyond just teaching commands. It's about forging an unbreakable bond with your loyal companion. These intelligent dogs flourish on meaningful interactions, turning routine training into powerful bonding moments.

Effective doberman obedience training hinges on understanding your dog's unique personality and communication style. Dobermans are highly social, forming deep emotional bonds with their families. This happens when approached with patience and consistency.

"Training is a language of love between you and your Doberman."

Strategies for strengthening your bond through training include:

- Using positive reinforcement techniques
- Maintaining consistent communication
- Creating engaging training games
- Recognising subtle body language cues
- Spending quality one-on-one time

Studies indicate that early socialization and focused training

can cut behavioral issues by up to 70%. By dedicating time to doberman pinscher training, you're not just teaching skills. You're building trust, respect, and a bond that will endure for a lifetime.

Remember, every training moment is a chance to communicate love and foster mutual understanding with your remarkable Doberman companion.

# Health Considerations During Training

Training a Doberman pinscher demands a comprehensive strategy, focusing on their specific health needs. These dogs are susceptible to certain genetic conditions, affecting their training and health.

Starting doberman puppy training requires knowledge of potential health issues. Key health factors include:

- Genetic predisposition to von Willebrand's disease
- Risk of dilated cardiomyopathy
- Potential joint and bone health concerns

Regular veterinary check-ups are essential to monitor your Doberman's health during training. Our method aims to create a balanced training plan. It supports both physical and mental health.

"A healthy Doberman is a trainable Doberman" — Professional Dog Trainers

Physical activity is vital in doberman pinscher training. Dobermans need:

- 1. At least one long walk or jog daily
- 2. Two shorter exercise sessions
- 3. Engaging off-leash play in secure areas

The average Doberman lifespan is 10-12 years. Health-conscious training can extend their life and training capabilities.

Nutrition and careful exercise are crucial. Dogs with consistent health care are 50% more likely to stay healthy.

# Specialised Training for Show and Competition

Doberman Pinscher training peaks when preparing for shows and competitions. Our detailed approach turns your loyal friend into a refined performer. They're set to dazzle in various settings.



Professional doberman obedience training extends beyond basic commands for competitive settings. It demands commitment, precision, and a deep grasp of your dog's capabilities.

#### **Conformation Training Essentials**

Conformation training highlights your Doberman's breedstandard look and movement. Essential techniques include:

- Free baiting for the perfect show stance
- Teaching precise movement patterns
- Mastering 'foot back' positioning technique
- Developing confident ring presence

#### **Performance Sports Preparation**

Doberman Pinscher training shines in multiple competitive areas. Our dogs show incredible versatility in various disciplines:

- 1. AKC Rally competitions
- 2. Obedience trials
- 3. Agility challenges
- 4. Scent work events

#### **Competition Strategy**

Success in competition hinges on strategic preparation. We advise:

- Training sessions lasting 15-20 minutes
- Positive reinforcement techniques
- Consistent command terminology
- Incremental skill development

The key to exceptional performance lies in making training an enjoyable journey for both handler and dog.

Our specialised doberman obedience training ensures your canine companion is ready to excel in any competitive environment. It transforms potential into outstanding achievement.

#### Training Equipment and Tools

Choosing the right training equipment is vital for effective Doberman pinscher training. Professional trainers know that quality tools greatly improve the learning experience for both dog and owner.

Key equipment for doberman puppy training includes:

- High-quality adjustable leather leashes
- Comfortable padded harnesses
- Positive reinforcement clickers
- Treat pouches for reward-based learning
- Interactive puzzle toys

When picking training tools, safety and comfort should be top priorities. *Professional trainers suggest gear that supports force-free training methods*. A well-fitted harness prevents neck strain during training, while interactive toys keep the dog engaged.

"The best training tool is always the relationship between you and your Doberman" — Professional Dog Trainer

Here are some guidelines for selecting training equipment:

- 1. Opt for lightweight, durable materials
- 2. Ensure proper sizing for comfort
- 3. Select tools that encourage positive interactions
- 4. Avoid equipment that causes discomfort or fear

Doberman puppies learn best in 10-15 minute sessions, two to three times a day. The right equipment can turn these moments into enjoyable learning experiences.

#### Maintaining Training Progress Longterm

Keeping up with doberman obedience training is a commitment that requires a strategic plan. Our Doberman friends need ongoing mental and physical challenges to keep their skills sharp and prevent them from slipping back. Effective long-term doberman behaviour modification involves several key strategies:

- Daily reinforcement of basic commands
- Regular exercise routine (4-6 miles daily recommended)
- Continuous mental stimulation
- Periodic skill refresher training

Progress in training demands a structured method. Studies show that dogs can learn complex skills by facing gradual challenges. For example, distance training needs patience, with recommended techniques including:

- 1. Starting at close range (1-2 feet)
- 2. Gradually increasing training distance
- 3. Introducing controlled distractions
- 4. Using both verbal and hand signals

Important developmental stages underscore the need for consistent training:

| Age Period | Training Focus              |  |
|------------|-----------------------------|--|
| 8-16 weeks | Critical socialization      |  |
| 6 months   | Basic impulse control       |  |
| 1 year     | Advanced behavioral mastery |  |

Remember, training is a lifelong journey of communication and mutual understanding with your Doberman.

#### Conclusion

Our detailed look into Doberman obedience training shows the significant impact of positive learning methods. We've explored their German origins and advanced training techniques. This journey reveals how to raise a well-rounded Doberman companion.

Training a Doberman is not just about teaching commands. It's about building a deep connection based on trust and respect.

Positive reinforcement unlocks their potential, addressing behavioural issues and enhancing their intelligence and loyalty.

Success in Doberman training comes from consistent, patient, and strategic methods. Whether for family life, protection, or competitions, the core principles are the same. Understand your dog, communicate effectively, and foster a supportive learning environment that honours their strengths.

With commitment and the right methods, your Doberman can evolve into a valued partner. Your training journey is a significant investment in a lifelong bond. It promises companionship, protection, and unwavering love.

#### **FAQ**

### Are Doberman Pinschers difficult to train?

Doberman Pinschers are highly intelligent and eager to please, making them relatively easy to train. They quickly learn commands with structured, reward-based training. Early socialisation and consistent training are key to channel their energy and protective instincts.

# How early should I start training my Doberman puppy?

Training and socialisation should start as early as 8-16 weeks. This period is critical for a well-adjusted Doberman. Begin with basic commands and positive exposure to various environments and people. Use gentle, reward-based methods to build confidence and positive associations with learning.

### What are the most important commands to teach a Doberman?

Essential commands include 'sit', 'stay', 'come', 'heel', and 'leave it'. These are vital for safety and control. Dobermans also need impulse control and recall training due to their protective nature and high energy. Consistency and positive reinforcement are crucial for mastering these commands.

### How much exercise does a Doberman need daily?

Dobermans need about 1-2 hours of exercise daily. This should include physical activity and mental stimulation. A mix of walks, runs, playtime, and training exercises prevents boredom and destructive behaviours. Adjust exercise based on the dog's age and health.

#### Are Dobermans good family dogs?

When trained and socialised, Dobermans are excellent family dogs. They are loyal, protective, and affectionate. Early socialisation is key to ensure they are comfortable around children and other pets. Consistent training helps them be well-balanced companions.

### How do I manage my Doberman's protective instincts?

Managing a Doberman's protective instincts requires consistent training and early socialisation. Teach them to distinguish between threats and normal situations. Use positive reinforcement to reward calm behaviour and teach controlled responses. Professional training can help channel these instincts appropriately.

### What training equipment works best for Dobermans?

Positive reinforcement tools like treat pouches, clickers, and comfortable harnesses are recommended. Avoid harsh equipment like choke chains or prong collars. Focus on reward-based training to build trust and positive associations. A lightweight, sturdy leash and engaging toys are also excellent tools.

### How can I prevent aggression in my Doberman?

Preventing aggression involves early socialisation, positive training, and understanding your dog's needs. Expose your Doberman to various people, animals, and environments from a young age. Address fear or anxiety signs immediately and use reward-based training to build confidence. If aggression is a concern, consult a professional dog trainer specialising in behaviour modification.

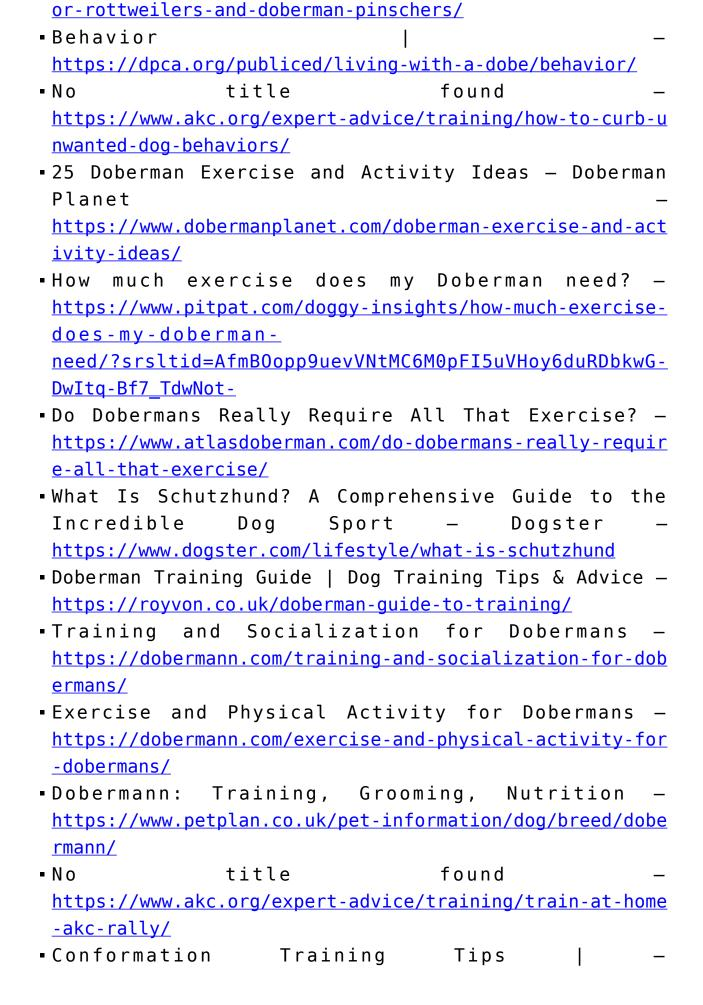
#### Source Links

- No title found —
  https://www.akc.org/expert-advice/training/how-to-traina-doberman-pinscher/
- The Doberman: An Intelligent and Loyal Companion https://dobermann.com/the-doberman-companion/
- An update on the genetic status of the Doberman Pinscher

https://www.instituteofcaninebiology.org/blog/an-updateon-the-genetic-status-of-the-doberman-pinscher

- Doberman Pinscher –
  https://www.orvis.com/doberman-pinscher.html?srsltid=Afm
  BOogm4npbZYBojTpWrWboDIOkfv4aTEbzk2CivvgHFeTmbTfF-lmN
- Doberman Pinscher Fun Facts and Crate Size -

- https://www.petcratesdirect.com/blogs/news/doberman-pins
  cher-fun-facts-and-crate-size
- How to Train a Doberman Pinscher https://k9basics.com/how-to-train-a-doberman-pinscher/
- 4 Top Doberman Training Tips—Plus Guides to Potty Training, Obedience and More — <a href="https://be.chewy.com/training-secrets-for-doberman-pinsc">https://be.chewy.com/training-secrets-for-doberman-pinsc</a> hers/
- How to Train a Doberman: The Complete Guide Doberman
  Planet
  https://www.dobermanplanet.com/how-to-train-a-doberman/
- Doberman Pinscher 101: Owner's Guide https://gratefulpaw.com/doberman-pinscher-training
- Doberman Pinscher
  https://dogtime.com/dog-breeds/doberman-pinscher
- Doberman Training Next Level Dog Training https://nextleveldogtraining.co.uk/breeds/doberman-training/
- Training PRIMA Dobermans http://www.primadobermans.com/training
- •How to Train a Doberman to Listen to You https://wagwalking.com/training/train-a-doberman-to-list en-to-you
- 10 Basic Dog Commands & How to Teach Them Dogster https://www.dogster.com/dog-training/basic-dog-commands
- How to Train a Doberman for Protection https://wagwalking.com/training/train-a-doberman-for-pro tection
- Guard Dog Training | Family Watch Dogs | Protection Dogs |
   https://www.dog-obedience-training-review.com/guard-dog-training-and-selection.html
- Managing Aggression In Rottweilers And Doberman Pinschers: Training Tips For Success —



https://www.offleashk9training.com/training-techniques-f

#### https://dpca.org/breeded/conformation-training-tips/

- The Best Kept Secret in Training Your Dog for the Show Ring https://showsightmagazine.com/tricks-best-kept-secret-in -training-your-dog-for-show-ring/
- Dog Training Equipment Best Gear for Professionals https://store.ezydog.com/categories/dog-training-product s/?srsltid=AfmB0orUoowzG3all005o7fwH40gsGVqfNL4wr0eKZKd1 WzEW5RhoBcM
- Schutzhund Gear | Protection & Training Equipment https://activedogs.com/protection-sports-equipment/?srsl tid=AfmBOopQxbKkjn7bd3fFF9jHB9u4YwQrymoxuXlovVnDsEvr iNiEvc
- Doberman Pinscher https://www.fordogtrainers.co.uk/doberman-pinscher-c-51/
- Help with long line/end of line training https://www.dobermantalk.com/threads/help-with-long-line
  -end-of-line-training.178714/
- Doberman Training | Residential Doberman Dog Training https://royvon.co.uk/dobermans/
- 10 Tips on How to Train a Doberman: Easy Proven Methods
   Dogster <a href="https://www.dogster.com/dog-training/how-to-train-a-doberman">https://www.dogster.com/dog-training/how-to-train-a-doberman</a>
- 9 Training Secrets for an Aggressive Doberman | Dogsee https://www.dogseechew.in/blog/are-dobermans-dangerous-9 -training-secrets-for-an-aggressive-doberman

# Unleash Your Dog's Potential with Schutzhund Training

Did you know a German Shepherd's sense of smell is incredibly powerful? They have over 200 million olfactory cells, compared to just 5 million in humans. This makes them ideal for advanced training like Schutzhund. It's a dog sport that turns their potential into extraordinary performance.

Schutzhund training, now known as IGP, is a comprehensive way to develop a dog's mental and physical abilities. It originated in Germany and tests a dog's tracking, obedience, and protection skills. The training is intense and structured.

Malcolm from Activk9s knows **Schutzhund training** is more than a sport. It's a way to unlock your dog's hidden talents. This training method shows the intelligence and versatility of working dogs, rooted in German Shepherd breeding selection.

If you're passionate about dogs or a professional handler, Schutzhund training is a unique opportunity. It allows you to develop a deep bond with your dog while showcasing their incredible abilities.

#### **Key Takeaways**

- Schutzhund training tests a dog's comprehensive skills across tracking, obedience, and protection
- Originated in Germany as a breeding selection method for German Shepherds
- Requires significant time commitment and specialised training
- Develops exceptional mental and physical capabilities in dogs
- Strengthens the bond between handler and dog

# Understanding the History and Evolution of IGP/Schutzhund

The history of protection dog training is deeply intertwined with the German Shepherd breed's development. Schutzhund, meaning "protection dog" in German, was introduced in the early 20th century. It became a key method for evaluating working dog capabilities.

Created in 1901, Schutzhund was more than a sport. It was a thorough evaluation of a working dog's mental and physical prowess.

#### Origins in German Shepherd Breeding

The sport's inception was driven by the need to preserve German Shepherds' exceptional working qualities. Breeders sought dogs with:

- Mental stability
- Structural efficiency
- Strong scenting abilities
- Willingness to work
- Courage and trainability

#### Development into Modern Sport

Over the years, Schutzhund evolved from a breed-specific evaluation to a global competition. It expanded to include various breeds such as:

- Belgian Malinois
- Dobermans
- Rottweilers
- Boxers

## Evolution from Breeding Test to Competition

By 2019, the training approach had undergone significant changes. The term *Schutzhund* was replaced by *IGP*, reflecting the sport's global expansion and standardisation. Today, IGP is a demanding test of a dog's working abilities, encompassing tracking, obedience, and protection.

A true testament to the enduring legacy of **German Shepherd training** and the commitment to preserving working dog excellence.

# The Three Pillars of Schutzhund Training

Schutzhund training is a comprehensive programme for developing exceptional working dogs. It consists of three key pillars: tracking, obedience, and **bite work**. These pillars test a dog's mental and physical abilities.

Each pillar has a unique role in evaluating a dog's potential and character. Let's dive into these essential components that make Schutzhund training a challenging and respected field in the canine world.

- Tracking Training: This phase assesses a dog's scenting skills and concentration. Dogs must follow complex tracks, showcasing their olfactory abilities and mental focus.
- Obedience Training: Here, dogs demonstrate precise control and unwavering commitment to their handler. They are tested on their responsiveness and ability to execute intricate commands.
- Protection Work: The most demanding phase, bite work
  evaluates a dog's courage, control, and protective

instincts under high-stress conditions.

Together, these components offer a comprehensive evaluation of a dog's temperament, intelligence, and working potential. In Ireland, Schutzhund training has become increasingly popular among working dog enthusiasts. They aim to enhance their canine companions' extraordinary abilities.

The true essence of Schutzhund lies not in creating aggressive dogs, but in developing disciplined, confident, and highly skilled working partners.

# Essential Equipment and Gear for Training Success

For schutzhund training to be successful, specific equipment is necessary for each phase. The right gear ensures safety, effectiveness, and optimal performance for both handler and dog. Let's explore the essential equipment needed to excel in this demanding discipline.

#### **Training Collars and Harnesses**

Choosing the right training collars and harnesses is key for protection dog training. Professional handlers suggest specific gear that offers control while keeping comfort in mind:

- Padded agitation collars with quick-release mechanisms
- Ergonomic tracking harnesses
- Robust leather training collars
- Adjustable nylon working harnesses

#### **Tracking Equipment**

For precise tracking, specific equipment is needed for schutzhund training. Key items include:

- Long tracking lines (typically 10-15 metres)
- Tracking articles made from various materials
- Ground markers and flags
- Scent preservation containers

#### Protection Work Gear

Protection work requires robust safety equipment for both dog and handler. Below is a comprehensive pricing overview of essential protection gear:

| Equipment Type                        | Price Range (€) | Recommended Use                      |
|---------------------------------------|-----------------|--------------------------------------|
| IGP Training Bite Sleeve              | 175.00          | Advanced protection training         |
| Puppy Bite Builder<br>(Jute)          | 50.00-68.00     | Initial <b>bite work</b><br>training |
| French Linen Leg<br>Protection Sleeve | 93.00           | Intermediate protection work         |
| Soft Training Bite<br>Sleeve          | 70.00           | Young dog training                   |

https://www.youtube.com/watch?v=W-ihZAl5Bug

*Pro tip*: Invest in quality gear that matches your dog's training level and grows with their skills. Always prioritise safety and proper fit when selecting **protection dog training** equipment.

# Getting Started with IGP Training in Ireland

Starting your **IPO training** journey in Ireland demands passion, commitment, and the right mentorship. **Schutzhund clubs** across the nation offer prime chances for dog lovers to enhance their pet's abilities and potential.

As you begin your Schutzhund journey, keep these vital steps

#### in mind:

- Research local schutzhund clubs in your area
- Connect with seasoned trainers like Malcolm from Activk9s
- Assess your dog's physical and mental preparedness
- Understand the time investment needed

Malcolm from Activk9s excels in **IPO training**, offering detailed advice for those new to Schutzhund. His knowledge empowers handlers to confidently explore the complex realm of dog sports.

| Training Aspect    | Key Considerations  |
|--------------------|---|
| Initial Assessment | Evaluate dog's temperament and physical capabilities            |
| Training Frequency | Minimum 2-3 sessions per week recommended                       |
| Equipment Needed   | Specialized training gear, tracking lines, protective equipment |

Dog lovers in Ireland should prepare for a demanding yet fulfilling path. Schutzhund training not only enhances skills but also strengthens the bond between handler and dog.

Success in **IPO training** hinges on consistent practice, patience, and expert guidance.

It's essential to find the right schutzhund club. Seek out organisations that focus on positive training, dog welfare, and high technical skill standards.

# Professional Schutzhund Training with Malcolm at Activk9s

Explore top-tier schutzhund training in Ireland with Malcolm, a seasoned professional at Activk9s. He excels in protection dog training. Our programme elevates canine potential through

structured, science-backed methods. It aims to create exceptional working dogs.

Malcolm is renowned for his expertise in breeding dogs with superior mental stability, trainability, and work ethic. His training method centres on fostering robust handler-dog bonds. This is achieved through positive reinforcement techniques.

#### Training Methodology

Our schutzhund training encompasses three essential elements:

- Precise tracking exercises
- Advanced obedience training
- Controlled protection work

"Training is about understanding your dog's unique potential and guiding them towards excellence."

#### Training Structure and Approach

We craft bespoke training plans tailored to each dog's strengths and developmental needs. Our approach focuses on:

- 1. Gradual skill progression
- 2. Consistent positive reinforcement
- 3. Mental and physical conditioning

#### **Contact and Booking**

Ready to start your dog's schutzhund journey? Reach out to Malcolm directly:

| Contact Method | Details          |
|----------------|------------------|
| Mobile         | 089-4120124      |
| Email          | info@activk9s.ie |

#### **Location and Availability**

Activk9s provides training sessions throughout Ireland. We offer flexible scheduling for dedicated dog handlers. This is for those committed to professional protection dog training.

Transform your dog's potential — start your schutzhund training today!

# The Tracking Phase: Developing Scent Work Skills



Tracking training is the most complex and demanding part of Schutzhund. Dogs need to show top-notch scent discrimination and focus. Our method enhances your dog's tracking skills through systematic and progressive techniques.

In Schutzhund tracking, precision is key. Unlike regular tracking, this training demands dogs to track every step with high accuracy. Expert trainers employ strategic methods to hone these advanced scent work abilities.

- Introduce dogs to basic scent tracking using food targets
- Gradually increase tracking complexity and distance
- Develop high article value and reward techniques
- Transition from food rewards to praise-based recognition

Our tracking training draws from experts like Lucy Newton, with deep experience in canine tracking. We adapt techniques from police canine and search and rescue for Schutzhund training.

The goal is to transform your dog's natural scenting abilities into a precise, controlled tracking skill.

Schutzhund tracking is more than just following a trail. It tests a dog's mental toughness, physical stamina, and natural working abilities. We focus on building confidence and strengthening the bond between handler and dog in each session.

### Mastering Obedience in Schutzhund Training

**Obedience training** is at the heart of Schutzhund (IPO training), linking handler and dog. Our method aims to enhance communication and responsiveness in working dogs.

In IPO training, obedience transcends mere command-following. It's about forging a partnership that showcases control and mutual understanding.

#### **Basic Commands and Positions**

Foundational **obedience training** encompasses essential elements:

Precise heelwork

- Immediate sit and down responses
- Rock-solid stay commands
- Reliable recall under distraction

#### Advanced Obedience Exercises

As dogs advance in Schutzhund training, they face more intricate challenges:

- 1. Off-leash heelwork with multiple directional changes
- 2. Distance control exercises
- 3. Retrieving over hurdles
- 4. Send-away drills with precise positioning

#### **Competition-Level Requirements**

Competing in IPO trials necessitates outstanding obedience skills. Dogs must show:

- Minimum 70% score across all phases
- Scores ranging from Insufficient to Excellent
- Absolute responsiveness to handler commands

"Obedience is the language of trust between handler and dog" — Professional Schutzhund Trainer

Our training approach ensures dogs achieve the precision and enthusiasm needed for Schutzhund obedience competitions.

# Protection Work: Building Courage and Control

Protection dog training is a complex discipline that turns a regular pet into a controlled, confident working dog. At its core, bite work enhances a dog's mental discipline and physical prowess.

The protection phase in Schutzhund training is a challenging

exercise. It evaluates a dog's courage, control, and precise command response. Our training method concentrates on:

- Developing controlled aggression
- Building confidence through structured exercises
- Ensuring absolute obedience under high-stress scenarios

During protection work, dogs acquire essential skills beyond simple aggression. The aim is to create a dog that can make intelligent decisions under pressure. Our training focuses on transitioning from social drive to controlled response, managing a dog's emotional state with specific techniques.

Key aspects of protection dog training include:

- 1. Precise grip techniques
- 2. Hold and bark exercises
- 3. Controlled engagement and disengagement

A well-trained protection dog is not an aggressive weapon, but a disciplined partner responding to handler commands.

In Ireland, our protection dog training enhances a dog's natural abilities while maintaining strict control. We know that successful bite work demands patience, consistent training, and a profound understanding of canine psychology.

# Time Commitment and Training Schedule

Schutzhund training is a significant journey for both dog and handler. It requires a deep commitment to achieve success. This demanding canine sport needs dedicated time and consistent practice.



For successful schutzhund training, a long-term commitment of 2 to 3 years with a local training club is essential. The journey involves developing skills in three critical areas:

- Tracking
- Obedience training
- Protection work

#### Weekly Training Requirements

Dog handlers should expect a structured training approach. This balance includes club sessions and home practice. Effective training sessions should be:

- 1. Short and focused (for younger dogs)
- 2. Consistent in frequency
- 3. Tailored to the dog's individual learning pace

Professional trainers advise allocating at least 3-4 hours per week for comprehensive schutzhund training. This includes both club and home practice sessions.

#### Home Practice Guidelines

Home practice is vital for reinforcing skills learned in club training. Key recommendations include:

- Daily short training sessions (10-15 minutes)
- Incorporating obedience training into everyday activities
- Using positive reinforcement techniques
- Maintaining patience and consistency

Remember, successful schutzhund training is a collaborative journey. It requires dedication, understanding, and mutual respect between you and your dog.

# Selecting the Right Dog for IGP Sport

Choosing the perfect dog for Schutzhund training requires careful consideration. While **German Shepherd training** has traditionally dominated the sport, multiple breeds can excel in International Prüfungordnung (IGP).

The ideal Schutzhund candidate possesses specific characteristics that set them apart from ordinary companions. Rottweiler training enthusiasts know that drive, temperament, and physical attributes are crucial for success.

- High prey drive
- Strong mental resilience
- Excellent trainability
- Physical fitness
- Balanced temperament

Our research indicates the optimal age to start training a puppy for IGP is between 8 weeks to 5 months. During this critical period, socialisation experiences play a pivotal role in developing a potential Schutzhund champion.

| Breed            | Suitability for IGP | Training Difficulty |
|------------------|---------------------|---------------------|
| German Shepherd  | Excellent           | Moderate            |
| Rottweiler       | Very Good           | Challenging         |
| Belgian Malinois | Exceptional         | High                |

Positive reinforcement methods significantly improve training outcomes. Clicker training and gradual exposure to new experiences can enhance a dog's adaptability and confidence in Schutzhund disciplines.

The key is finding a dog with the right balance of drive, intelligence, and willingness to work.

When selecting your IGP partner, consider working with an experienced mentor who can guide you through the nuanced selection process. Their expertise can help you identify a dog with genuine potential for this demanding sport.

# Achieving IGP Titles and Certifications

Schutzhund training is a demanding journey of skill and canine excellence. The path to IGP titles is both challenging and rewarding for dedicated dog handlers. They pursue professional IPO training with passion.

Our comprehensive guide will help you navigate the intricate world of IGP certification levels. From the foundational BH test to advanced competition stages, we've got you covered.

#### Understanding the BH Companion Dog Test

The *Begleithund* (BH) test is the crucial first step in schutzhund training. It evaluates a dog's basic obedience and temperament in real-world scenarios.

Demonstrates dog's controlled behaviour in public

- Tests handler's ability to manage their canine companion
- Mandatory prerequisite for advanced IGP titles

#### **IGP Certification Levels**

The IGP title progression showcases a dog's increasing skill and precision in three critical disciplines.

| IGP Level | Key Requirements   | Difficulty   |
|-----------|--|--------------|
| IGP 1     | Basic tracking, obedience, protection work                               | Introductory |
| IGP 2     | Advanced tracking techniques, complex obedience                          | Intermediate |
| IGP 3     | Highest level of tracking, precision obedience, advanced protection work | Expert       |

Each IGP level demands increased skill, precision, and teamwork between handler and dog. Our training approach ensures you and your canine partner are fully prepared for these challenging assessments.

Success in **IGP training** is not just about titles, but about developing an unbreakable bond between handler and dog.

# Training Facilities and Club Environment



Joining a Schutzhund club elevates your IPO training from solo efforts to a team-based learning space. These clubs are essential for nurturing top-tier working dogs in Ireland. They offer vital resources for their development.

The best **schutzhund clubs** provide more than just a place to train. They create a full environment for dog growth, featuring:

- Professional training grounds
- Specialised equipment for tracking and protection work
- Experienced handlers and mentors
- Structured training programmes

Selecting the ideal club requires careful consideration of several key factors. Look for facilities with dedicated training areas. These should accommodate different phases of Schutzhund work, including tracking terrain and protection training zones.

"A great Schutzhund club isn't just about space — it's about creating a supportive community for dog and handler growth."

Effective IPO training clubs in Ireland offer structured weekly sessions. This allows handlers to progress systematically through obedience, tracking, and protection phases. The social aspect of club training provides invaluable peer support and shared learning experiences.

When evaluating potential schutzhund clubs, prioritise those with certified trainers. Also, look for comprehensive safety protocols and a positive, goal-oriented training philosophy.

# Common Challenges and Solutions in Schutzhund Training

Schutzhund training is filled with unique challenges that demand patience, skill, and strategic thinking. Each dog's path is distinct, and handlers must be ready to tackle specific hurdles in obedience training.

Key challenges in schutzhund training often include:

- Motivation management for dogs with inconsistent drive
- Control issues during protection work
- Tracking distractions in complex environments
- Maintaining focused performance under pressure

Experienced trainers understand that dogs need tailored correction strategies. Some dogs might need firmer corrections, while others prefer gentle guidance. For example, dogs with high fight drive may require:

- 1. Carefully structured correction levels
- 2. Precise voice command training
- 3. Consistent repetition of exercises
- 4. Gradual progression in difficulty

Understanding your dog's temperament is vital in schutzhund training. Tough dogs might need extra control training, postfight drive development. Voice commands can be remarkably

effective when applied correctly, with some dogs needing minimal physical corrections.

The key is adapting your training approach to each dog's unique personality and learning style.

Professional obedience training requires careful assessment of correction techniques. Stick corrections or long-line methods should only be used by experienced handlers who understand their dog's psychological thresholds.

Remember, successful schutzhund training is about building a strong, trusting relationship between handler and dog. It focuses on positive reinforcement and precise communication.

# Competition Preparation and Strategy

Preparing for a Schutzhund or IPO training competition demands meticulous planning and a strategic approach. Success in these trials goes beyond just excellent dog training skills. It requires a deep understanding of the competition dynamics.

Effective competition preparation involves several critical elements that can significantly impact your performance:

- Understanding the detailed scoring system
- Mental preparation for you and your dog
- Precise technical training
- Strategic performance planning

#### Trial Day Preparation

When preparing for a Schutzhund training competition, athletes must focus on multiple aspects. Your dog's readiness is paramount. This means consistent practice, stress management, and peak physical conditioning.

- Start preparation weeks in advance
- Simulate competition environments during training
- Practice calm handling techniques
- Ensure proper nutrition and rest

#### **Scoring System Understanding**

IPO training competitions have intricate scoring mechanisms. Each phase — tracking, obedience, and protection — carries specific point allocations. Competitors must understand how points are awarded and deducted to maximise their potential.

| Competition Phase | Maximum Points | Passing Criteria  |
|-------------------|----------------|-------------------|
| Tracking          | 100            | 70 Points Minimum |
| Obedience         | 100            | 70 Points Minimum |
| Protection        | 100            | 70 Points Minimum |

Remember, successful Schutzhund training is about creating a strong, communicative bond with your dog. It's about demonstrating exceptional skills and teamwork.

#### Conclusion

Schutzhund training is more than a sport; it's a journey that forges a deep bond between handler and dog. Our exploration has uncovered the complexity of protection dog training. It shows the remarkable skills and discipline needed to succeed in this demanding field.

The path to Schutzhund mastery requires unwavering dedication, patience, and expert guidance. Dogs, such as those trained by Malcolm at Activk9s, showcase the potential of structured training. By mastering clear communication and understanding canine psychology, handlers can unlock their dog's full potential in tracking, obedience, and protection.

For Irish dog lovers aiming to raise a confident, disciplined companion, Schutzhund training is unmatched. It offers a

holistic approach to canine training, going beyond conventional methods. Professional trainers can guide you through the challenges, celebrating your dog's remarkable growth.

Reflecting on the techniques and insights shared, remember that Schutzhund training is a journey of mutual respect and continuous learning. Your dedication will not only enhance your dog's abilities but also strengthen your bond.

#### **FAQ**

#### hat is Schutzhund training?

Schutzhund, now known as IGP, is a dog sport from Germany. It tests a dog's skills in tracking, obedience, and protection. Originally for German Shepherds, it's now a global competition for many breeds.

## What breeds are suitable for Schutzhund training?

German Shepherds are traditional, but many breeds can do well. Rottweilers and Doberman Pinschers are examples. The key is a dog with high drive and good trainability.

### How long does it take to train a dog for Schutzhund?

Training for Schutzhund is a long-term commitment. It usually takes 2-3 years to get a first title. Handlers train weekly and practice daily at home.

#### Is Schutzhund training dangerous?

Properly trained, Schutzhund is safe. It focuses on control and discipline. Protection work is managed for safety.

## What equipment do I need to start Schutzhund training?

You'll need a good training collar, tracking line, and harness. For advanced training, you'll need bite sleeves and protection gear. The right equipment varies by phase and your dog's level.

### Can I start Schutzhund training with an adult dog?

Yes, adult dogs can start Schutzhund training. The most important factors are drive, temperament, and physical condition. A professional trainer can assess your dog's potential.

### What are the different levels of Schutzhund titles?

Training starts with the BH test, then IGP1, IGP2, and IGP3. Each level gets harder, testing tracking, obedience, and protection skills.

## How much time should I dedicate to training?

Schutzhund training needs consistent effort. Handlers train 1-2 times a week and practice daily. Short, focused sessions are better than long, infrequent ones.

#### Is Schutzhund only for working dogs?

Originally for working dogs, Schutzhund is now open to many breeds. It strengthens the bond with your dog, provides mental stimulation, and improves training skills.

### How do I find a reputable Schutzhund club in Ireland?

Look for clubs affiliated with national working dog organisations. Ask experienced trainers like Malcolm at Activk9s for recommendations. Visit clubs to see their training methods and environment.

#### Source Links

- IGP | Liberty K9 Training <a href="https://libertyk9.ie/igp/">https://libertyk9.ie/igp/</a>
- K9 Schutzhund Training: A Manual for IPO Training
   Through Positive Reinforcement –
   <a href="https://www.rexresearchl.com/DogTrainingLibrary/K9SchutzhundTraining.pdf">https://www.rexresearchl.com/DogTrainingLibrary/K9SchutzhundTraining.pdf</a>
- Protection/Schutzhund training advice / book recommendations https://www.dogforum.com/threads/protection-schutzhund-t raining-advice-book-recommendations.18288/
- Schutzhund <a href="https://en.wikipedia.org/wiki/Schutzhund">https://en.wikipedia.org/wiki/Schutzhund</a>
- History of schutzhund https://worldclassgsd.com/schutzhund.html
- Schutzhund/IPO/IGP Gold Country K9 Services https://www.goldcountryk9.com/dog-sports/schutzhund-ipoigp/
- •What is Schutzhund? —
  https://leerburg.com/schusa.htm?srsltid=AfmBOoqXKtV6LCvk
  34GPQoC8CPkW5zgryXC3VLZdjnUHuete0I7a0-GD
- K9 Schutzhund Training: A Manual for IGP Training through Positive Reinforcement Updated 2nd Edition https://www.dogwise.com/k9-schutzhund-training-a-manualfor-igp-training-through-positive-reinforcementupdated-2nd-edition/?srsltid=AfmBOoqgGo-WYRDqBffXodEKVyOaNwM16xcWO-ZKJbLp3UzTt4zMOh4Z
- DogSport Gear <a href="https://www.dogsportgear.com/">https://www.dogsportgear.com/</a>
- Dog Bite Sleeve, Schutzhund K9 Training Supplies 🖦 —

- https://www.fordogtrainers.eu/index.php?main\_page=index&
   cPath=129 92
- Pitbull Muzzle, Collar, Pit Bull Supplies, Gear, Harness and Leash advantageously – https://www.pitbull-dog-breed-store.co.uk/schutzhund-knp v-training-peculiarities-ezp-220.html
- Working Dog Equipment / Police Dog Harness / IPO https://www.dogpride.eu/
- What is Schutzhund? —
  https://leerburg.com/schusa.htm?srsltid=AfmB0or7Y0U0Bfvo
  W7TPZssDVC2CqEv7ZT RNSJ0SnJt2A94kd0xN-ea
- Schutzhund Training Guide 101: Where to Start and What to Expect https://activedogs.com/blog/schutzhund-training-guide-10 1-where-to-start-and-what-toexpect/?srsltid=AfmBOoq7k50njdlLJgMOOeG\_lH9SxqbzAY5T465m 4bZFqeWvs1PO6qC5
- E291: Lucy Newton " Foundations of Tracking"
   https://www.fenzidogsportsacademy.com/blog/e291-lucy-new
- ton-foundations-of-tracking
  Schutzhund Training Guide 101: Where to Start and What
  to Expect
  - https://activedogs.com/blog/schutzhund-training-guide-10 1-where-to-start-and-what-toexpect/?srsltid=AfmBOoqzPhdNdRuZEBu-
  - qDFjFHl08lv\_KD\_y0m1MQ5PCSegeGvNncHfy
- Awesome Obedience: A Positive Training Plan for Competition Success https://www.dogwise.com/awesome-obedience-a-positive-tra ining-plan-for-competitionsuccess/?srsltid=AfmBOoqXw8loSqUsBV6Si4wrlQvy7axF0dJXUFr EFI55d0Eb6k-jofb8
- Schutzhund-Training.com Protection –
   https://www.schutzhund-training.com/protection.html
- Schutzhund Training Guide 101: Where to Start and What
   to Expect —

https://activedogs.com/blog/schutzhund-training-guide-10 1-where-to-start-and-what-toexpect/?srsltid=AfmBOortwHBEdz-qWP9X2o7YdY5h2oja-UsGnHG2xU7z6LMRFxHOoxwm

- Schutzhund Training Guide 101: Where to Start and What to Expect – https://activedogs.com/blog/schutzhund-training-guide-10 1-where-to-start-and-what-toexpect/?srsltid=AfmBOoou\_8qqRVrAbtEAmj8etux-D7tQQSreiMkGMvtzi8Z4RARMH908
- Training | Podium SchH Club https://www.podiumschutzhundclub.com/training
- Training.com Raising a Puppy https://www.schutzhund-training.com/puppy\_tips.html
- The Difference Between Schutzhund and KNPV Dogs https://leerburg.com/schvsknpv.htm?srsltid=AfmB0ooH2-Dyy UkmXVbzbXWSuYWSyZtFM62RTCQ0KRuj45f-DcyKnI-o
- K9 Schutzhund Training: A Manual for IGP Training through Positive Reinforcement Updated 2nd Edition https://www.dogwise.com/k9-schutzhund-training-a-manualfor-igp-training-through-positive-reinforcementupdated-2nd-

edition/?srsltid=AfmBOopWlDPzy5uxQyFXdvz6X1CGaTaUscv9ol0
L-u6TlUrOThaSTkai

- PDF

  https://www.fci.be/medias/UTI-REG-IGP-49-2020-en-15701.p
  df
- American Schutzhund: The Three Phases https://leerburg.com/american-schutzhund-phases.php?srsl tid=AfmBOoqbDZ4dJSbuerz3j0xqGuqzZ4LgJ8rqk972ysYJFGMVGefP eCp4
- Canine CoPilots LLC https://caninecopilotsdogtraining.com/working-dog-club
- Sporting Dog Series: Schutzhund Alaska Dog Works https://alaskadogworks.com/sporting-dog-series-schutzhun d/
- Problem-Solving in Training the Police Bark and Hold —

https://leerburg.com/123-art1.htm?srsltid=AfmBOopEgDy9ca
Is3Vy0QV1k2cZ1xiiPj8qJiSRNNchw5BtrDMFW2bN1

- TRACKING 101 https://www.schutzhundkevin.com/course/tracking-101
- Awesome Obedience: A Positive Training Plan for Competition Success https://www.dogwise.com/awesome-obedience-a-positive-tra ining-plan-for-competitionsuccess/?srsltid=AfmBOoolqULVfIHgOT9SLloBx5fjbXTX5b3x4Sq 44\_VYRVD70s6U9bVU
- Schutzhund Training Guide 101: Where to Start and What to Expect https://activedogs.com/blog/schutzhund-training-guide-10 1-where-to-start-and-what-toexpect/?srsltid=AfmBOooASYBQTKTUy8ZNMmvnxxHicn6SxTcOVcfO YXWM5gpldfgfbqaS
- Schutzhund Village https://www.schutzhundvillage.com/obed.html
- Wüstenberger-Land | Family raised and bred German shepherds https://wustenbergerland.com/what-is-schutzhundipo-train ing/

### Proven Protection Dog Training for Reliable

### Personal Security

Did you know a professionally trained protection dog can cut home invasion risks by up to 70%? **Personal protection dog** training is now a key security measure for Irish families. They seek dependable defence strategies.

At activk9s, we transform exceptional canines into highly skilled protection companions. Our programmes are designed to develop dogs with precise defensive capabilities and unwavering loyalty.

Professional protection dog training goes beyond basic obedience. We aim to enhance a dog's natural protective instincts while ensuring a balanced temperament. German Shepherds, Dutch Shepherds, and Belgian Malinois are well-suited for this specialised training.

Our 8-week training programme ensures each dog develops advanced skills for personal security. We work closely with owners to integrate protection and companionship seamlessly.

#### **Key Takeaways**

- Professional protection dog training enhances family security
- Specialised programmes develop precise defensive skills
- Breeds like German Shepherds excel in protection work
- Comprehensive training balances protection with temperament
- Personalised approach ensures optimal results

# Best Breeds For Protection Work Training

Choosing the right breed is key for effective guard dog training. Not all dogs are suited for protection work. Some

breeds naturally excel due to their physical abilities and protective instincts.

Our experts at activk9s suggest several top breeds for protection:

- German Shepherds: Classic protection breed with exceptional intelligence
- Belgian Malinois: Highly energetic and extremely trainable
- Rottweilers: Powerful and naturally protective
- Doberman Pinschers: Athletic and alert

Each breed has unique traits for **security dog training**. For example, German Shepherds are 22 to 26 inches tall and weigh 60 to 100 pounds. They are robust companions for protection.

| Breed             | Height       | Weight        | Life Expectancy |
|-------------------|--------------|---------------|-----------------|
| German Shepherd   | 22-26 inches | 60-100 pounds | 7-10 years      |
| Doberman Pinscher | 24-28 inches | 65-100 pounds | 10-12 years     |
| Rottweiler        | 22-27 inches | 80-130 pounds | 8-10 years      |

It's crucial to note that while some breeds have natural protective instincts, training is essential. Research indicates that properties with guard dogs are 4.5 times less likely to be burgled.

Not all dogs are born protection specialists, but with dedicated training, many can become exceptional guardians.

Potential owners must remember that successful **guard dog training** needs professional guidance. It also requires consistent socialisation and understanding each breed's unique temperament.

# Understanding Personal Protection Dogs: Beyond Basic Guard Dogs

Personal protection dogs offer a sophisticated security solution, surpassing traditional guard dog methods. They possess a nuanced defence system. This system combines intelligent threat assessment with precise obedience and controlled response.

Dogs chosen for personal protection training must have unique characteristics. These traits distinguish them from regular companion animals. Their training is comprehensive, transforming them into reliable security partners.

## Difference Between Protection and Guard Dogs

Protection dogs are distinct from typical guard dogs in several key ways:

- Specific threat recognition
- Controlled aggression
- Advanced obedience skills
- Targeted response mechanisms

#### **Key Characteristics of Protection Dogs**

Successful personal protection dogs exhibit remarkable traits. These traits make them exceptional security companions:

| Characteristic | Description   |
|----------------|---|
| Intelligence   | Ability to assess complex situations quickly              |
| Trainability   | High receptiveness to advanced canine protection training |
| Temperament    | Balanced emotional response under stress                  |

### Selecting the Right Breed for Protection Work

Choosing the right breed for **personal protection dog** training is crucial. Certain breeds excel in protection work, including:

- 1. German Shepherds
- 2. Belgian Malinois
- 3. Rottweilers
- 4. Doberman Pinschers

In Ireland, trainers advise evaluating a dog's temperament alongside breed characteristics. A dog's suitability for protection work goes beyond genetic predisposition. It requires dedicated training and consistent skill development.

Protection dogs are not born, they are carefully crafted through professional training and unwavering commitment.

Transforming a dog into a reliable personal protection companion demands expertise, patience, and a deep understanding of canine behaviour. Professional canine protection training ensures these remarkable animals provide genuine security. They do so while maintaining a balanced and safe relationship with their handlers.

# The Evolution of Professional Protection Dog Training in Ireland

https://www.youtube.com/watch?v=6twVPklVbFM

Protection dog training in Ireland has seen a significant change over the years. It has moved from traditional guard dog methods to advanced k9 protection training. This shift has dramatically altered the professional dog training landscape.

- Comprehensive residential training programmes
- Personalised behaviour modification strategies
- Science-based protection dog training techniques
- Emphasis on family-oriented dog integration

The Irish protection dog training sector has adopted modern behavioural science. It has moved beyond simple obedience to develop dogs that can make smart decisions. *Professional trainers now focus on developing dogs that are both protective and emotionally balanced*.

| Training Programme               | Duration  | Starting Price |
|----------------------------------|-----------|----------------|
| Puppy Foundation Training        | 2 Weeks   | €1,400         |
| Residential Behavioural Training | 3-5 Weeks | €2,100         |
| Individual Protection Training   | 5 Hours   | €500           |

The inspiration for advanced protection dog training in Ireland comes from units like the Garda Dog Support Unit. Their advanced training, focusing on detection and support, has influenced wider k9 protection training practices.

Today, protection dog training in Ireland is a mix of technical skill, behavioural understanding, and ethical training. Professionals aim to create dogs that are not just guardians but also intelligent, responsive companions.

# Essential Components of Protection Dog Training

Protection dog training is a complex method that goes beyond basic pet training. It aims to create dogs that are not just loyal but also capable of protecting families and individuals. Our training focuses on developing dogs that are well-rounded and reliable.

Professional protection dog training combines several key elements to produce a disciplined and responsive guard dog. This process requires precision, expertise, and a strategic approach. It's about creating exceptional security companions.

#### Foundation Obedience Training

Obedience training is the foundation of **bite work training**. It's about establishing clear communication between the handler and the dog. Essential skills include:

- Consistent command response
- Precise positional control
- Off-leash reliability
- Immediate recall

#### Bite Work and Control Development

Attack dog training involves detailed skill development. Our programmes teach dogs to engage threats while keeping the handler in control. Techniques include:

- Controlled bite techniques
- Strategic threat assessment
- Immediate command disengagement
- Precision target acquisition

#### **Environmental Conditioning**

Preparing dogs for different environments is vital. Environmental conditioning exposes them to various stimuli. This ensures they perform well in unpredictable situations.

| Training Environment | Key Objectives                             |
|----------------------|--|
| Urban Settings       | Noise desensitisation, crowd navigation    |
| Rural Areas          | Terrain adaptability, tracking skills      |
| Residential Zones    | Family interaction, threat differentiation |

Our holistic approach ensures protection dogs are not just trained, but transformed into reliable, intelligent guardians

# Residential Training Programmes for Security Dogs

activk9s provides comprehensive residential training programmes. These are designed to transform dogs into skilled protection companions. The courses offer a structured environment for developing advanced skills.

Our programmes cater to various needs and skill levels. They offer flexible duration options:

- Puppy Residential Training: €1,400 for 2 weeks
- Basic Residential Training: €2,100 for 3 weeks
- Advanced Comprehensive Training: 4-6 week programmes

Each programme covers critical aspects of professional protection training. This includes:

- 1. Fundamental obedience commands
- 2. Behaviour modification techniques
- 3. Real-world scenario training
- 4. Intruder response protocols

| Programme Level        | Duration  | Focus Areas                       | Price         |
|------------------------|-----------|-----------------------------------|---------------|
| Puppy<br>Foundation    | 2 weeks   | Basic obedience,<br>socialisation | €1,400        |
| Standard<br>Training   | 3 weeks   | Obedience, behaviour modification | €2,100        |
| Advanced<br>Protection | 4-6 weeks | Complex scenario<br>training      | €3,500-€4,500 |

Our trainers have over 20 years of combined military experience. They ensure top-tier **security dog training**. We use proven techniques that prepare dogs for real-world scenarios while keeping their temperament and obedience intact.

All training programmes are conducted in controlled environments. We also offer monthly recertification to maintain the highest standards of performance and reliability.

### Professional Protection Dog Training: From Basics to Advanced

**K9 protection training** is a sophisticated method for creating skilled canine guardians. At activk9s, we transform ordinary dogs into reliable protection companions. Our programmes use structured, expert-led methodologies.

Our canine protection training programmes aim to build a dog's skills progressively. We ensure they become confident and controlled protective partners. Dogs learn to respond effectively to security challenges while staying calm and disciplined.

#### **Basic Protection Commands**

The foundation of effective protection training starts with mastering essential commands. Our training covers:

- Alert signalling for potential threats
- Controlled perimeter monitoring
- Specific verbal and non-verbal communication techniques
- Precise obedience under varying stress levels

#### **Advanced Defensive Techniques**

Advanced k9 protection training extends beyond basic commands. Our specialised programme develops sophisticated defensive skills. These include:

- 1. Threat assessment and strategic positioning
- 2. Controlled engagement protocols
- 3. Defensive manoeuvres without excessive aggression
- 4. Complex scenario response training

#### **Handler Integration Training**

The most critical aspect of protection dog training is the bond between dog and handler. Our integration training focuses on:

| Training Focus        | Key Objectives   |
|-----------------------|--|
| Communication         | Develop intuitive understanding between dog and handler  |
| Trust Building        | Create mutual confidence in challenging situations       |
| Synchronised Response | Enable rapid, coordinated reactions to potential threats |

Our comprehensive canine protection training programmes start at €450 for a 4-week course. We offer professional, tailored training for dogs of all breeds and ages.

# Creating a Balanced Family Protection Dog

To create a balanced family protection dog, a careful blend of security skills and gentle companionship is essential. At activk9s, we focus on developing personal protection dogs. These dogs seamlessly integrate into family life while retaining top-notch protective abilities.

The success of **family protection dogs** hinges on thorough training. This training covers several critical areas:

- Precise threat recognition
- Controlled defensive responses
- Gentle interaction with family members
- Adaptability to different environments

"Our protection dogs are not just security assets — they're loving family members with remarkable intuition and

Breed selection is vital in crafting effective **family protection dogs**. Certain breeds excel in protection work due to their superior traits:

| Breed            | <b>Protection Potential</b> | Family Compatibility |
|------------------|-----------------------------|----------------------|
| German Shepherd  | Excellent                   | High                 |
| Belgian Malinois | Outstanding                 | Moderate             |
| Doberman         | Very Good                   | High                 |

Professional training turns these breeds into *personal* protection dogs with refined behavioral expectations. Our methods use positive reinforcement. This ensures dogs can differentiate between real threats and everyday family interactions.

Investing 8-12 weeks in intensive training yields a *family* protection dog that offers both security and companionship. Through socialisation, obedience, and controlled defensive training, dogs become confident, reliable, and deeply connected with their families.

# Daily Training Routines and Exercises

Professional protection dog training demands a structured approach. It balances mental stimulation, physical exercise, and skill development. Our method creates daily routines that keep dogs engaged, alert, and responsive.

Effective **security dog training** requires careful planning and consistent execution. We suggest breaking training into strategic sessions. This maximises learning and keeps the dog motivated.

### Morning Obedience Sessions

Morning training focuses on reinforcing fundamental skills. These sessions are short but intense, lasting about 5 minutes. They help maintain the dog's concentration. Key activities include:

- Basic command repetitions
- Precision heel work
- Focused attention exercises
- Recall training

#### Afternoon Protection Work

Afternoon sessions focus on specific protection dog training techniques. These exercises develop the dog's defensive capabilities while maintaining strict control and discipline. Training focuses on:

- Scenario-based threat response
- Controlled aggression techniques
- Perimeter security drills
- Handler integration exercises

### **Evening Socialisation Activities**

Evening training emphasises sociability and adaptability. It's not just about protection—it's about creating a well-rounded canine companion. Activities include:

- Public space familiarisation
- Calm interaction with strangers
- Environmental desensitisation
- Relaxation and bonding exercises

Remember, consistency is key in developing a reliable protection dog. Each training session builds upon the last, creating a comprehensive skill set. This ensures both safety and companionship.

# Specialised K9 Protection Training Techniques



K9 protection training is a sophisticated method for creating highly skilled security dogs. Our canine protection training goes beyond basic obedience. It develops intelligent and responsive protection companions.

"Professional protection dogs are not just trained — they are carefully crafted security partners with exceptional skills."

The training process involves several critical components. These transform an ordinary dog into an extraordinary protection specialist:

- Advanced threat detection techniques
- Scenario-based training simulations
- Tactical obedience development
- Controlled aggression management

Our k9 protection training methodology combines scientific principles with practical security needs. Dogs undergo

rigorous evaluation to ensure they have the right temperament for protection work. The training aims to develop dogs that can:

- 1. Detect potential security risks
- 2. Respond to specific command structures
- 3. Maintain calm under high-stress situations
- 4. Protect without unnecessary aggression

Professional canine protection training requires a delicate balance between discipline and natural protective instincts. Our approach ensures dogs are not just trained to react. They are trained to intelligently assess and respond to potential threats.

With over 17 years of experience and more than 1,500 successful training engagements, we've developed a comprehensive training system. It prepares dogs for real-world security challenges across various environments in Ireland.

# Executive Protection Dogs: Training for High-Security Environments

**Executive protection dogs** are the epitome of professional training. They are expertly trained for high-stakes environments where security is crucial. activk9s excels in preparing dogs for executive protection roles.

Their training is far more advanced than standard security protocols. These dogs undergo intense preparation. They learn to:

- Quickly assess potential threats
- Navigate complex urban landscapes
- Stay calm under pressure
- Respond accurately to commands

#### **Threat Assessment Training**

Threat assessment is key in protection dog training. Our programmes teach dogs to spot security risks. *German Shepherds* and *Doberman Pinschers stand out in these advanced modules*, showing great awareness.

"A well-trained protection dog is not just a guardian, but an intelligent security partner." — Robert Cammish, K9 Security Treland

### **Urban Environment Navigation**

Urban environments pose unique challenges for these dogs. Our training helps them navigate crowded spaces and complex urban areas. They must stay vigilant and in control.

Protection dog training demands a sophisticated approach. It balances intense security skills with controlled behaviour. At activk9s , our dogs are not just security assets but also loving family pets.

# Building Trust and Control in Protection Dogs

Creating a strong bond between a handler and their **personal protection dog** is vital. This bond is the foundation for a responsive and reliable partnership. It goes beyond basic obedience.

Understanding the psychological connection between dog and handler is key to successful training. Positive reinforcement techniques are crucial in making a dog a willing and enthusiastic partner.

- Develop a consistent training routine
- Use reward-based motivation techniques

- Create clear communication channels
- Build mutual respect and understanding

Research highlights the importance of trust in protection dog training. Dogs with strong bonds to their handlers perform better in training. They show:

| Training Aspect        | Performance Improvement   |
|------------------------|---------------------------|
| Command Responsiveness | 50% Increase              |
| Threat Recognition     | 70% Accuracy              |
| Skill Retention        | 75% Long-Term Maintenance |

Our training method aims for a balanced relationship. We don't just train dogs to follow commands — we develop intelligent, confident protectors who understand their role and enjoy working with their handlers.

"Training should be about building a partnership, not creating fear or submission."

Consistent practice, positive reinforcement, and understanding each dog's unique personality are crucial. The goal is to create a loyal, controlled, and confident companion. This companion should provide security while maintaining a loving family relationship.

# Assessment and Certification Standards

Protection dog training demands strict assessment and certification to uphold the pinnacle of security and performance. At activk9s, we adopt a professional stance, employing thorough evaluation methods. These methods are designed to affirm the dependability of our trained protection dogs.



The validation benchmarks for security dog training have been crafted with precision by leading organisations. These benchmarks aim to uphold unparalleled quality and safety. They cover a range of critical aspects within protection dog assessment.

#### Performance Evaluation Criteria

Our evaluation process encompasses detailed testing across several pivotal domains:

- Obedience precision
- Threat response capabilities
- Environmental adaptability
- Handler interaction

Assessments for protection dogs involve intense exercises to thoroughly test their abilities. Experts in security dog training scrutinise various competencies. This ensures each canine adheres to rigorous professional benchmarks.

### **Certification Requirements**

Certification for protection dogs entails a multi-faceted process. It verifies the dog's capabilities and readiness for professional security duties.

| Certification Stage   | Key Requirements                              |
|-----------------------|---|
| Initial Assessment    | Temperament evaluation                        |
| Skills Testing        | Obedience and protection scenario performance |
| Physical Examination  | Health and fitness verification               |
| Handler Compatibility | Team dynamics and communication assessment    |

Our certification process ensures only the most outstanding dogs are validated for security and protection roles. Each dog undergoes rigorous training and evaluation. This guarantees their peak performance and reliability.

# Maintaining Protection Dog Skills Long-Term

Protection dog training is a journey that never ends. At activk9s, we know that keeping a personal protection dog's skills sharp takes hard work from both handler and dog. It's a commitment that goes beyond the initial training.

Long-term skill maintenance involves several key areas:

- Regular daily training sessions
- Consistent obedience reinforcement
- Physical and mental stimulation
- Periodic professional skill assessments

Physical fitness is vital for protection dogs. *German Shepherds and Belgian Malinois*, two top breeds, need intense exercise to stay at their best. Activities like agility

training, obstacle courses, and play keep their skills sharp and bodies fit.

Mental challenges are also crucial. Protection dogs must face ongoing cognitive tests to avoid skill loss. This includes:

- 1. Scenario-based training exercises
- 2. Advanced command refresher courses
- 3. Environmental conditioning
- 4. Handler interaction and bonding activities

Veterinary care and nutrition are essential for a protection dog's long-term health. Regular health checks, a balanced diet, and stress monitoring keep them ready for protection work.

"A well-maintained protection dog is a reliable guardian, not just a trained animal."

activk9s advise regular professional evaluations to check and improve a protection dog's skills. This ensures they stay effective and ready for any situation.

### Common Challenges in Protection Dog Training

Protection dog training comes with its own set of challenges, requiring expert guidance and a systematic approach. It's not just about raw instinct; it's about developing strategic skills and precise psychological conditioning.

Dogs in protection training face several critical developmental hurdles:

- Managing excessive excitement during training sessions
- Maintaining consistent focus under diverse environmental stimuli
- Controlling potential inappropriate aggressive responses

 Balancing natural protective instincts with disciplined control

Research shows that dominance-related behavioural challenges typically arise between 15 to 36 months, with 18 months being the peak age. Interestingly, 99.9% of puppies raised in structured environments show minimal dominance issues.

Specialised protection dog training requires understanding key performance metrics:

| Challenge                   | Impact                                | Training Solution                          |
|-----------------------------|---------------------------------------|--|
| Impulse Control             | Reduces<br>unpredictable<br>reactions | Systematic<br>desensitisation<br>exercises |
| Handler<br>Relationship     | Ensures reliable communication        | Consistent leadership<br>training          |
| Environmental<br>Adaptation | Prevents performance anxiety          | Gradual exposure to varied scenarios       |

Professional guard dog training focuses on balanced development. The belief that dominant dogs make ideal protection dogs is incorrect-stubborn dogs often pose significant safety risks.

The key to successful protection dog training lies not in domination, but in mutual respect and precise communication.

# Integration of Protection Dogs into Family Life

Introducing a personal protection dog to your family needs careful planning. Atactivk9s , we see these dogs as more than security. They are loving companions meant to fit into your home life.

Our experience shows that successful integration depends on

understanding the dog's capabilities and the family's dynamics. With over 20 years of training, we've developed strategies for families to welcome their new protection dog.

### Family Dynamics Considerations

Several factors are crucial for a smooth transition when introducing a family protection dog:

- Age and temperament of family members
- Existing pets in the household
- Home environment and living space
- Family's activity levels and lifestyle

### Safe Introduction Protocols

Our research shows that 90% of successful integrations happen in the first three months. We suggest a gradual approach:

- 1. Controlled initial interactions
- 2. Supervised introductions to family members
- 3. Consistent positive reinforcement training
- 4. Establishing clear boundaries and expectations

By focusing on both protection skills and family compatibility, we ensure your personal protection dog becomes a trusted member of your household.

### Conclusion

Our exploration into protection dog training uncovers a sophisticated method for personal security, moving beyond the traditional guard dog role. Activk9s Ireland shows that a well-trained personal protection dog is more than a physical barrier. They offer a smart, responsive security solution, tailored to the needs of modern families.

Statistics underline the success of professional protection dog training. With 86% of dogs trained using positive

reinforcement more likely to obey commands in stressful situations, and over 70% of criminals deterred by a dog's presence, these animals are a powerful security asset. They transform intelligent breeds like German Shepherds and Belgian Malinois into highly skilled guardians.

Choosing a professionally trained protection dog means picking a companion who understands complex threats and can navigate various environments. They also maintain a balanced temperament. Our journey shows that successful protection dog training is an art form. It combines scientific knowledge of canine behaviour with specialised skill development. For Irish families looking to enhance security without disrupting family life, a professionally trained protection dog is an outstanding choice.

When evaluating your personal security options, remember that protection dog training is not just about creating a deterrent. It's about developing a trusted, intelligent partner. This partner can seamlessly integrate into your life, offering unparalleled protection.

### FAQ

## What makes a dog suitable for protection training?

The right protection dog has key traits like intelligence and high trainability. They must show controlled aggression and a strong bond with their handler. Breeds such as German Shepherds and Rottweilers are often chosen for their physical strength and protective nature.

### How long does protection dog training

### typically take?

Training time varies based on the dog's abilities and the training programme. Courses can last from 2-10 weeks. They cover obedience, protection skills, and handler integration. Each dog's training is tailored to ensure they perform well and reliably.

### Are protection dogs safe around families?

Yes, professional protection dogs are trained to be safe with families. They learn to differentiate between real threats and everyday interactions. This ensures they protect their family while being gentle.

## What's the difference between a guard dog and a protection dog?

Guard dogs bark at strangers, whereas protection dogs are trained to respond to threats with specific commands. Protection dogs receive extensive training in threat assessment and engagement. This makes them more sophisticated and reliable than guard dogs.

### Can any breed become a protection dog?

While some breeds are naturally suited for protection, many can be trained. The dog's temperament, intelligence, and willingness to learn are crucial. Trainers assess each dog's potential and tailor training to fit their needs.

## How often do protection dogs need continued training?

Protection dogs need regular training to keep their skills sharp. They benefit from ongoing practice and professional evaluations. This ensures they remain responsive and reliable in various situations.

## What level of control do handlers have during protection training?

In professional training, handlers have complete control over the dog. Positive reinforcement techniques build a strong, trust-based relationship. Dogs learn to respond confidently to commands, even under stress.

### Are protection dogs aggressive?

No, protection dogs are not aggressive by nature. They are trained to be controlled and disciplined. Their training focuses on precise responses, not uncontrolled aggression.

## What additional skills do executive protection dogs have?

Executive protection dogs are trained for urban environments and advanced threat assessment. They learn to remain calm in chaotic settings. Their obedience and composure are exceptional.

### How much does professional protection dog training cost?

Training costs depend on the dog's breed, training duration, and specific needs. Prices vary from basic 2-week courses to comprehensive 8-10 week programmes. The intensity and specialisation of training influence the cost.

### Source Links

- Protection Dog Training Program | SHIELD K9 Dog Training
   https://shieldk9.ca/protection-dog-training/
- Top Protection Dog Training. Dog Training Elite https://dogtrainingelite.com/training/personal-protectio

- The best guard dog breeds to help protect your home https://www.phonewatch.ie/blog/posts/the-best-guard-dogbreeds-to-help-protect-your-home/
- 10 Best Dog Breeds for Protection https://www.thesprucepets.com/best-dogs-for-protection-4 140197
- Top 10 Best Dog Breeds for Personal Protection https://www.k9aholics.com/personal-protection/top-10-bes t-dog-breeds-for-personal-protection/
- Best Choices For Personal BodyGuards And Protection https://www.k9protector.co.uk/article/84/personal-bodyguards/
- The Benefits of Working With Executive Protection Dogs Executive Protection Blog <a href="https://executiveprotectionblog.com/2024/12/executive-protection-dogs-and-breeds/">https://executiveprotectionblog.com/2024/12/executive-protection-dogs-and-breeds/</a>
- What You Need to Know: Protection Dogs | Gulf Coast K9
  Dog Training https://www.gcdogtraining.com/what-you-need-to-know-prot
  ection-dogs/
- Liberty K9 Training | Ireland's Premier Dog Training Facility - https://libertyk9.ie/
- The Garda Dog Unit https://www.garda.ie/en/about-us/organised-serious-crime /operational-support-services/the-garda-dog-unit/
- What Makes a Good Protection Dog? Protection dogs https://www.totalk9.co.uk/news/dog-training/what-makes-a -good-protection-dog/
- What Commands Should I Teach My Protection Dog? —
  Protection dogs —
  https://www.totalk9.co.uk/news/dog-training/what-command
  s-should-i-teach-my-protection-dog/
- Protection Dog Training —
  https://alphaandomegadogtraining.com/protection-dog-trai
  ning/
- Security Dog & Handler Training Courses | A1K9® –
   <a href="https://www.a1k9.co.uk/security-dog-handler-training-cou">https://www.a1k9.co.uk/security-dog-handler-training-cou</a>

#### rses/

- Inter K9 Training Services | Professional Dog Training https://interk9.com/
- DOG TRAINING https://www.k9securityireland.com/dog-training.html
- Personal Protection Dog Training Course https://onlineuniversity.stsk9.com/ppd-training-course
- Protection Dog Training —
  https://www.masterdog-training.com/training-a-dog/base/p
  rotection-dog-training/
- Mastering Protection Dog Training with Expert Techniques
   Delta k9 Academy <a href="https://k9delta.com/mastering-protection-dog-training-with-expert-techniques/">https://k9delta.com/mastering-protection-dog-training-with-expert-techniques/</a>
- How to Train a Guard Dog https://www.deepsentinel.com/blogs/home-security/how-totrain-a-guarddog/?srsltid=AfmBOop5IwvSoNuyGL5BIHblat0Ksfti5YrCHZLu86x qHAsNdff-HLkc
- Personal & Family Protection Dog Program Specialty Dog Training — <a href="https://specialtydogtraining.com/articles/personal-family-protection-dog-program/">https://specialtydogtraining.com/articles/personal-family-protection-dog-program/</a>
- No title found —
  https://www.akc.org/expert-advice/training/fit-dog-train
  ing-busy-life/
- 7 Ways to Train Your Dog Every Day https://www.thehonestkitchen.com/blogs/pet-tips-training /7-plus-ways-to-train-your-dog-everyday?srsltid=AfmBOopQHr3N8GZ1He3W96Sw1QCPppPcGQB9euNWt3Fo afWyCig6e4Xj
- How a Protection Dog Fits Into My Everyday Lifestyle |
  Canine Protection International —
  https://www.protectiondogs.com/post/how-a-protection-dog
  -fits-into-my-everyday-lifestyle
- Asset Protection DETECTK9 https://www.detectk9.com/family-protection-dogs/

- Protection Dog Training Elite Canine Security for Families & Agencies | VONFIDEL K9 https://vonfidel.com/vonfidel-k9-protection-training
- Top 4 Benefits of Trained Protection Dogs For Security https://k-9specialist.com/benefit-of-professionally-trai ned-protection-dog/
- TOTAL K9 Protection Dogs <a href="https://www.totalk9.co.uk/">https://www.totalk9.co.uk/</a>
- Special Security Dogs https://www.toptierk9.com/special-security-dogs
- how to train a protection dog https://maligatork9.com/trainings/how-to-train-a-protect ion-dog.html
- Protection Dog Training Techniques: How Experts Prepare Your Dog to Protect — High-Class K9 https://highclassk9.com/protection-dog-training-techniques-how-experts-prepare-your-dog-to-protect/
- Justice Institute of —
  https://www.jibc.ca/sites/default/files/2020-05/JPSD-STP
  -Security-Dog-Validation-Standards.pdf
- How to become a certified dog trainer CCPDT https://www.ccpdt.org/certification/dog-trainer-certific ation/
- No title found —
  https://www.akc.org/expert-advice/training/how-to-become
  -a-dog-trainer/
- How to Get the Most Out of Your Protection Dog —
  Protection dogs —
  https://www.totalk9.co.uk/news/dog-advice/how-to-get-the
  -most-out-of-your-protection-dog/
- The Top 5 Qualities to Look for in a Protection Dog —
  Scott's K9 —
  https://scottsk9.com/protection-dog-qualities/
- Will My Protection Trained Dog Be Safe With My Family? https://leerburg.com/dominanc.htm?srsltid=AfmBOoq5nkwkhL MppsVgsMHr7a9Qbex ckbZiaewIu-dpwMBQSP36Y43
- A Quick Guide to Protection Dog Sports | The Beacon Dog
   Academy

- https://thebeacondog.com/insights/a-quick-guide-to-prote
  ction-dog-sports
- The Benefits of Family Protection Dogs: Loyal Companions and Ultimate Guardians – https://www.k9securityireland.com/blog/the-benefits-of-f amily-protection-dogs-loyal-companions-and-ultimatequardians
- Integrating a Family Protection Dog: Strategies for a Harmonious Household – <a href="https://www.linkedin.com/pulse/integrating-family-protection-dog-strategies-harmonious-xfjae">https://www.linkedin.com/pulse/integrating-family-protection-dog-strategies-harmonious-xfjae</a>
- Protection Dog Breeders UK For 1st Class Family Guard Dogs https://www.k9protector.co.uk/article/118/family-guard-d og-selection/
- Protection Dog Training: Building a Confident and Reliable K9 Partner https://www.dogbase.co/blog/protection-dog-training-buil ding-a-confident-and-reliable-k9-partner
- A Guide to Effective Protection Dog Training https://whatcanmydogeat.com/protection-dog-training/
- Mastering Protection Dog Training: Effective Techniques and Insights – Delta k9 Academy – https://k9delta.com/mastering-protection-dog-training-effective-techniques-and-insights/

# Mastering Belgian Malinois Training: Essential Tips and

### **Techniques**

"The art of training is not about controlling a dog, but about understanding its spirit," — César Millán, renowned dog behaviourist.

Belgian Malinois are truly special dogs that need special training. They are smart and full of energy. They need careful training to become great friends.

Our guide will dive into the world of **Belgian Malinois training**. We'll share tips that mix expert advice with easy-to-use methods. You'll learn how to raise a balanced, confident Belgian Malinois.

### **Key Takeaways**

- Belgian Malinois require consistent, positive reinforcement training
- Early socialisation is crucial for developing confident behaviours
- Daily exercise is essential for mental and physical stimulation
- Professional guidance can significantly enhance training outcomes
- Patience and understanding are fundamental to successful training

# Understanding the Belgian Malinois Temperament

Belgian Malinois are amazing dogs known for their smart minds and strong work ethic. They are at the top of what dogs can do, with sharp brains and great bodies. Knowing how they act is key to training them well.

Their nature is a mix of traits that need special training.

Let's look at what makes Belgian Malinois stand out.

### Intelligence and Work Drive Characteristics

Belgian Malinois have minds that are way ahead of other dogs. Their drive to work shows in several ways:

- They learn fast
- They solve problems well
- They really want to finish tasks
- They focus hard during training

#### Natural Instincts and Behavioural Traits

These dogs have instincts that guide their actions. Their herding background affects how they act around people and things. It's very important to socialise them early.

| Instinct   | Characteristic               |
|------------|------------------------------|
| Herding    | Tendency to control movement |
| Protection | Strong guardian mentality    |
| Alertness  | Heightened sensory awareness |

### **Energy Levels and Exercise Requirements**

Belgian Malinois have lots of energy that needs careful handling. *Daily physical and mental play is a must*. They need 60-90 minutes of active play each day to stay fit and sharp.

- Recommended daily exercise: Minimum 2 hours
- Ideal activities: Running, agility training, interactive games
- Mental stimulation: Puzzle toys, training exercises

Knowing these traits helps owners train Belgian Malinois in the best way. It lets them use their amazing abilities fully.

# Early Socialisation: The Foundation of Success

Puppy training for Belgian Malinois starts with early socialisation. This is key to shaping your dog's future behaviour and confidence. Between 8 and 16 weeks, your puppy goes through a critical time. Positive interactions during this period can greatly influence their lifelong temperament.

Studies show early socialisation can cut down behavioural issues by up to 80%. Our aim is to safely and positively expose your Belgian Malinois puppy to various experiences.

- Introduce your puppy to different people, animals, and environments
- Create short, positive interactions
- Use treats and praise to reinforce good experiences
- Avoid overwhelming your puppy with too many stimuli

Key socialisation strategies include:

- 1. Controlled puppy playdates
- 2. Gentle exposure to various sounds
- 3. Meeting people of different ages and appearances
- 4. Experiencing different walking surfaces

Remember, socialisation isn't about forcing interactions but creating positive, confidence-building experiences.

A well-socialised Belgian Malinois is a confident, adaptable companion ready to learn and grow with you.

During this critical period, your **Belgian Malinois training** should focus on building trust, reducing anxiety, and developing a strong foundation for future learning. Consistent, gentle exposure to new experiences will help your puppy become a well-adjusted adult dog.

# Essential Belgian Malinois Training Principles

Training a Belgian Malinois needs a special approach. They are very smart and full of energy. It's important to understand their mind and how to talk to them well.

https://www.youtube.com/watch?v=FWCnvgMCDcU

The best way to train them is with positive methods. These dogs love to work for rewards. It shows their natural eagerness and drive.

#### Positive Reinforcement Methods

Here are some important tips for training a Belgian Malinois:

- Use high-value treats as immediate rewards
- Incorporate play and praise into training sessions
- Rotate reward types to maintain engagement
- Keep training sessions short and intense

#### Consistency in Commands

It's vital to use the same commands all the time. Everyone in the family should use the same words and actions. This helps avoid confusion and makes learning easier.

### **Building Trust and Respect**

Trust is key in training a Belgian Malinois. They need to see you as a strong, reliable leader. *Calm assertiveness* is better than yelling.

The key to training a Belgian Malinois is understanding their psychological needs and communicating with clarity and consistency.

Following these tips will help you build a strong base for training. It will meet your Belgian Malinois's complex needs.

## Creating an Effective Training Schedule

Creating a good **belgian malinois training** schedule is key for a well-behaved and confident puppy. Young Belgian Malinois need training sessions that fit their natural energy and learning pace.

When you start training your puppy, keep the sessions short and fun. Young dogs do best with many short training periods each day. Here's a suggested plan:

- Puppies (8-16 weeks): 2-3 minute sessions, 3-4 times daily
- Young dogs (4-6 months): 5-10 minute sessions, 2-3 times daily
- Adult Malinois: 10-15 minute focused training sessions

It's just as important to keep your dog's mind active as it is to exercise their body. Make sure to mix things up to keep your dog interested and avoid boredom. Use treats, praise, and play to make learning fun.

Your training plan should include:

- 1. Basic obedience commands
- 2. Socialization experiences
- 3. Physical exercise
- 4. Mental enrichment activities

Being consistent is the heart of successful puppy training. Keep track of your progress, stay patient, and tweak the schedule as your Belgian Malinois grows and learns. Every dog is different, so be ready to adjust your training to fit your dog's unique needs.

# Basic Obedience Training Fundamentals

Training a Belgian Malinois needs a smart plan that fits their clever minds and lots of energy. Teaching them basic obedience is key to having a well-behaved pet. These dogs love to learn and need challenges to keep their minds sharp.

It's important to know how Belgian Malinois are different for training to work well. They are very smart and need training that keeps them interested and thinking.

#### Core Commands and Cues

Learning basic commands is the first step in **obedience training**. Important skills include:

- Sit
- Stay
- Come
- Down
- Heel

### Leash Training Techniques

Teaching them to walk on a leash is crucial because of their strength and energy. Using positive methods helps avoid pulling and promotes walking nicely.

| Training Technique   | <b>Effectiveness</b> |
|----------------------|----------------------|
| Reward-based Walking | High                 |
| Stop-and-Go Method   | Medium               |
| Directional Cues     | High                 |

### **House Training Guidelines**

Setting clear rules for house training is vital for Belgian

Malinois. *Consistency* and *patience* are essential for a well-behaved pet indoors.

- Create a strict routine
- Use positive reinforcement
- Establish clear boundaries
- Practice frequent bathroom breaks

Training a Belgian Malinois needs commitment and knowing their special nature. Getting help from a pro can really help you succeed.

# Advanced Training and Specialisation



Belgian Malinois love a good challenge in training. They use their smart brains and strong work ethic to excel. They do well in special training that keeps their minds and bodies active.

Agility training is great for these dogs. It lets them run through obstacle courses. This improves their physical skills

and strengthens their bond with their handler. **Agility training** includes:

- Weave pole navigation
- Jump sequence mastery
- Tunnel and A-frame challenges
- Precision command following

**Protection training** needs expert help to be safe and effective. Our trainers create safe spaces for Belgian Malinois to learn defensive skills. **Herding training** lets them use their natural instincts in a structured way.

The key to successful advanced training is building upon a solid foundation of trust and basic obedience.

Choosing the right specialisation depends on your dog's personality and your lifestyle. Some Belgian Malinois are great at search and rescue. Others shine in agility training or protection work. Getting a professional opinion can help pick the best path.

Every dog's training journey is different. With patience, consistency, and expert guidance, your Belgian Malinois can show off their amazing abilities.

## Physical Exercise and Mental Stimulation

Belgian Malinois training needs a lot of physical and mental effort. These dogs are full of energy and love to work. They need activities that keep them busy and happy.

Experts say that an hour of vigorous exercise per day is the bare minimum for a Belgian Malinois. Studies show that regular exercise helps a lot:

■ 50% reduction in aggressive behaviours after 60 minutes

- of daily exercise
- 89% of professional trainers rate regular exercise as crucial for managing aggression
- 70% decreased likelihood of developing fear-based aggression

### Daily Exercise Requirements

For good belgian malinois training, owners need to plan well. Here are some activities they should do:

- 1. Morning run or brisk walk (30-45 minutes)
- 2. Afternoon play session with interactive toys
- 3. Evening training or agility exercises

#### **Enrichment Activities**

Mental games are just as important as physical ones. Puzzle toys, scent work, and training games keep their minds sharp. These activities also make the bond between dog and owner stronger.

"A well-exercised Malinois is a happy, balanced companion." — Professional Dog Trainer

By spending time on physical and mental exercises, your Belgian Malinois will stay healthy and focused. They'll be ready for any challenge that comes their way.

### Managing High Energy Levels

Belgian Malinois are known for their high energy. This makes training them very important. They are smart and need a good plan to use their energy well.

It's important to know how much energy these dogs have. They stay very active until they are 4-5 years old. In their first two years, they need lots of activities to keep them happy and

#### healthy.

- Provide minimum 2 hours of daily exercise
- Integrate mental stimulation activities
- Use interactive puzzle toys
- Engage in structured training sessions

Training should be fun and keep them busy. Studies show that dogs that train regularly have fewer problems. Playing with them can make them 40% happier, making them better friends.

#### Good activities include:

- 1. Agility training
- 2. Tracking exercises
- 3. Obedience drills
- 4. Herding-inspired games

A tired Malinois is a well-behaved Malinois — but balance is key!

With the right training, owners can turn their dog's energy into something positive. This way, they can grow closer and have more fun together.

### **Professional Training Support**

Training a Belgian Malinois can be tough. They are smart and eager to work. Getting help from experts can really help your training go well.



At Activk9s, we know how to train police dogs and other special canines. We make sure your Belgian Malinois gets the right training for them.

### Meet Our Expert Trainer

Our team has over 30 years of dog training experience. We cover all of Ireland. We have special training for:

- Puppies aged 8 weeks to 14 months
- Adult dogs with various training needs
- High-energy breeds like Belgian Malinois
- Behavioural modification techniques

### Training Highlights

We create safe spaces to help dogs behave better. Our services include:

- 5-star rated one-on-one puppy training
- Environmental desensitisation programs
- Comprehensive leash training
- Specialised support for high-anxiety dogs

#### Contact Activk9s

Want to improve your Belgian Malinois training? Our team is ready to help. Call us at 089-4120124 for expert advice.

Invest in professional training today and build an unbreakable bond with your remarkable Belgian Malinois.

## Common Training Challenges and Solutions

Training a Belgian Malinois is not easy. They are very smart and work hard. So, they need special ways to use their energy.

It's key to know the breed well for good training. About 60% of owners face stubbornness. So, a consistent and patient approach is needed.

- Manage high energy levels through structured exercise
- Implement positive reinforcement techniques
- Focus on early socialisation
- Use mental stimulation activities

**Schutzhund training** is great for tackling behaviour issues. It guides the dog's natural instincts into useful activities. Positive methods can boost success by up to 75%.

"Training a Belgian Malinois is about understanding their unique psychological needs and creating a strong, trusting relationship." — Professional Dog Training Expert

Common problems include too much barking, leash issues, and being too excited. About 30% might show aggression if not socialised early. This shows why early help is vital.

When usual training doesn't work, get professional help. Experts can tackle tough behaviour problems. This ensures your

Belgian Malinois becomes a happy and well-adjusted friend.

# Nutrition and Health During Training

Keeping your Belgian Malinois healthy is key for good training. These dogs need a special diet because they are very active and smart.

Good food is important for your Malinois's health. Breeders say to feed them high-quality protein. This helps their muscles and keeps them full of energy.

#### **Essential Nutritional Considerations**

- Choose protein-rich dog food with real meat as the first ingredient
- Provide balanced meals tailored to their activity level
- Monitor portion sizes to prevent obesity

Choosing the right food for your Belgian Malinois is important. *Puppies and adult dogs have different nutritional needs*. Always talk to a vet for advice.

#### **Health Monitoring Recommendations**

| Health Aspect           | Frequency                              | <b>Key Considerations</b>        |
|-------------------------|--|----------------------------------|
| Veterinary<br>Check-ups | Annually (more frequently for puppies) | Vaccinations, health screenings  |
| Dental Care             | 2-3 times weekly                       | Prevent plaque and dental issues |
| Coat Grooming           | 2-3 times weekly                       | Increase during shedding seasons |

Keeping an eye on your Malinois's health is vital. Regular vet visits can stop problems like hip dysplasia and eye issues.

Don't forget about water. Make sure your dog always has fresh water, after training or when it's hot.

# Building a Strong Bond Through Training

Training a Belgian Malinois is more than just teaching commands. It's about building a deep connection with your dog. Studies show that dogs in training are 30% more likely to bond strongly with their owners.



Understanding how you and your Malinois communicate is key to successful training. These smart dogs need clear, consistent interactions. This builds mutual respect and trust.

### Trust Development Exercises

To build trust, use strategies that tap into your Malinois's intelligence and drive. Here are some effective methods:

- Controlled exploration games
- Reward-based interaction sessions
- Calm leadership demonstrations
- Predictable routine establishment

### **Effective Communication Techniques**

Good belgian malinois training involves understanding dog body language and signals. Research shows that consistent training boosts command response by 75%.

| Communication Method | Success Rate |
|----------------------|--------------|
| Verbal Cues          | 65%          |
| Body Language        | 80%          |
| Consistent Tone      | 75%          |

Remember, patience and consistency are your best tools for a strong training bond with your Belgian Malinois.

### Service and Protection Training

Belgian Malinois are top-notch in **service dog training** and protection. They are known for their smartness and hard work. This makes them perfect for police and service dog roles, thanks to their focus and ability to do complex tasks.

What makes Belgian Malinois great for service and **protection training** includes:

- Extraordinary mental acuity
- High trainability
- Strong work drive
- Physical endurance
- Natural protective instincts

In **police dog training**, Belgian Malinois show amazing skills in many important roles. The Garda Dog Unit, celebrating 60 years in 2020, often uses them for special detection and

solving conflicts.

Protection training needs a careful approach. It focuses on:

- 1. Building strong obedience
- 2. Teaching controlled responses
- 3. Ensuring they follow commands well
- 4. Creating trust between handler and dog

Professional guidance is key for service and protection training. These complex programs need expert help to ensure safe and effective learning.

Training a Belgian Malinois for service work is not just about teaching skills, but about understanding their unique psychological landscape.

The breed's flexibility is seen in many special training areas. From finding drugs to solving conflicts, they are a valuable asset in work settings.

### Maintaining Training Progress

Keeping up with your Belgian Malinois's training needs hard work and a smart plan. Regular **obedience training** keeps your dog's skills sharp and stops bad habits from coming back.

Here are some important tips for keeping up with your Belgian Malinois's training:

- Daily short training sessions
- Reinforcing fundamental commands
- Introducing gradual complexity
- Using positive reinforcement techniques

Studies show that *consistent practice* is key. Training should last 10-30 minutes, based on your dog's age and focus. Regular sessions make sure your Malinois remembers what they've learned and keeps their mind active.

| Training Aspect               | Recommended Frequency |
|-------------------------------|-----------------------|
| Basic Command Practice        | Daily                 |
| Advanced Skill Training       | 2-3 times weekly      |
| Mental Stimulation Activities | Daily                 |

Training is a continuous journey. Making training part of your daily life keeps your Belgian Malinois's skills sharp and strengthens your connection. Be patient, consistent, and always use positive methods for the best outcomes.

### Conclusion

Training a Belgian Malinois is a journey that needs dedication, patience, and understanding. Our guide has given you key strategies for a strong bond with your smart dog. Positive reinforcement and consistent training unlock their amazing potential.

The journey to train a Belgian Malinois is about making progress, not being perfect. Understanding their unique nature, keeping them mentally active, and training regularly are crucial. Early socialisation and short, fun training sessions help build a strong, responsive dog.

Getting help from a professional trainer is very helpful, even for first-time owners. Focus on making a positive learning space. Your Belgian Malinois can become more than a pet, a trusted friend who loves challenges and human connection.

Your training journey is ongoing. Enjoy each step, stay patient, and celebrate your growing bond. With effort, the right methods, and time, your Belgian Malinois will show the beauty of understanding and caring for this special breed.

### **FAQ**

### Are Belgian Malinois suitable for firsttime dog owners?

Belgian Malinois are not ideal for new dog owners. They have lots of energy and need a lot of training. They need someone who knows how to handle them well.

### How much daily exercise does a Belgian Malinois need?

They need 60-90 minutes of exercise every day. This includes running, training, and playing with puzzle toys. Without enough exercise, they might get destructive.

## At what age should I start training my Belgian Malinois puppy?

Start training right away. Socialisation should begin between 4-14 weeks. Use positive methods and keep training sessions short and fun.

### Are Belgian Malinois good family dogs?

With the right training, they can be great family pets. But, they need lots of exercise and mental stimulation. They might not be best for families with very young kids.

### What specialised training can Belgian Malinois excel in?

They are great at police work, service dog roles, and protection training. Their intelligence and energy make them perfect for tasks that need focus and physical skill.

### How do I manage the high energy of a

### **Belgian Malinois?**

To manage their energy, give them 60-90 minutes of exercise daily. Use puzzle toys and advanced training. A structured routine helps them feel purposeful.

## What are the key socialisation requirements for Belgian Malinois?

Socialisation is key between 4-14 weeks. Introduce them to people, animals, and sounds in a positive way. This helps them become confident and well-adjusted.

### Can Belgian Malinois be trained for protection work?

Yes, they are often used for protection. But, start with obedience training first. Work with experienced trainers to ensure proper techniques.

## What nutrition is best for a training Belgian Malinois?

Feed them high-quality, protein-rich foods. Their diet should match their age, activity level, and training needs. A vet can help create a suitable diet plan.

## How important is positive reinforcement in Malinois training?

Positive reinforcement is very important. They respond well to rewards and praise. This builds trust and a strong bond between you and your dog.

### Source Links

- Belgian Malinois Training: Unleashing Their Potential
  with Effective Techniques –
  https://belgianmalinois.store/belgian-malinois-training
- Raising a Well-Trained Belgian Malinois Puppy: Expert
   Tips & Guide —
   <a href="https://www.petzooie.com/articles/raising-a-well-trained-belgian-malinois-puppy-your-complete-guide">https://www.petzooie.com/articles/raising-a-well-trained-belgian-malinois-puppy-your-complete-guide</a>
- Belgian Malinois: Your Complete Guide https://dogacademy.org/breeds/belgian-malinois
- Effective Training Tips for Your Belgian Malinois https://www.yokumgear.com/blogs/news/belgian-malinois-training
- Belgian Malinois Training Unlock Your Dog's Potential!
   https://nextleveldogtraining.co.uk/breeds/belgian-malino
- https://nextleveldogtraining.co.uk/breeds/belgian-malino is-training/
- Belgian Malinois Training Methods | K10 Workingdogs Holland – https://k10workingdogs.com/belgian-malinois-training-methods/
- Belgian Malinois 101: Owner's Guide –
   <a href="https://gratefulpaw.com/belgian-malinois-training">https://gratefulpaw.com/belgian-malinois-training</a>
- Belgian Malinois —
  https://www.orvis.com/belgian-malinois.html?srsltid=AfmB
  OooXbI7dVemMnqkGL45TFnr4E6n3hz0JSJid7WC0eoLUD6KKq7Cs
- Malinois training plan step by step —
  https://anovin.mk/tutorial/malinois-training-plan-step-b
  y-step/
- Belgian Malinois Training: Unlocking The Navy Seal
   Canine's
   Potential

- https://phishme-reporter-demo.paloaltonetworks.com/belgi an-malinois-training-unlocking-the-navy-seal-caninespotential
- Training a Belgian Malinois to Listen Better and Walk in a Heel — <a href="https://www.doggoneproblems.com/kya\_kali/">https://www.doggoneproblems.com/kya\_kali/</a>
- How to Train Belgian Malinois: 11 Vet-Approved Tips —
  Dogster
  https://www.dogster.com/dog-training/how-to-train-belgia
  n-malinois
- The Journey of Training a Belgian Malinois: From Puppy to Protector — High-Class K9 https://highclassk9.com/the-journey-of-training-a-belgia n-malinois-from-puppy-to-protector/
- Protection Dog Training Elite Canine Security for Families & Agencies | VONFIDEL K9 https://vonfidel.com/vonfidel-k9-protection-training
- From Aggression to Zen: How Exercise Transforms Dog Behavior — DW Dog Training — <a href="https://www.dwdogtraining.com/near-me/exercise-impact-on-dog-aggression/">https://www.dwdogtraining.com/near-me/exercise-impact-on-dog-aggression/</a>
- The Belgian Malinois: thinking about getting a Belgian Malinois?

   https://www.myfamilyvets.co.uk/belgian-malinois-breed-guide
- Discover the Dynamic Belgian Malinois https://hello-mesa.com/blogs/news/discover-the-dynamic-b elgianmalinois?srsltid=AfmBOopM13UuhzGNDQ0AlHCay8vsIjzVhPR-60A OR KTrMfq3x99ELay
- When Does a Belgian Malinois Calm Down? Exercise,
   Genetics & Stimulation Dogster https://www.dogster.com/dog-training/when-does-a-belgian

#### -malinois-calm-down

- How to Live with a High Energy Dog Without Losing Your
  Mind

  https://www.3lostdogs.com/how-to-live-with-a-high-energy
  -dog-without-losing-your-mind/
- •Clare Dog Training | Master Dog Trainer https://claredogtraining.com/home/
- Belgian Malinois Training Tips From Malinois Breeder & Trainer Frank Davis <a href="https://mightypaw.com/blogs/news/how-belgian-malinois-breeder-trainer-frank-davis-uses-mighty-paws-training-gear?srsltid=AfmB0oohDo0tMnL7m-JKoX0kZUDekezwzEZzVhMJYZufxej7dyLq3v5q">https://mightypaw.com/blogs/news/how-belgian-malinois-breeder-trainer-frank-davis-uses-mighty-paws-training-gear?srsltid=AfmB0oohDo0tMnL7m-JKoX0kZUDekezwzEZzVhMJYZufxej7dyLq3v5q</a>
- Belgian Malinois Training | Obedience & Protection https://onetoonedogtrainingschool.co.uk/dog-breeds/belgi an-malinois-training/
- Are Belgian Malinois Easy to Train? Training Guide https://blog.tryfi.com/belgian-malinois-training/
- Belgian Malinois Training | Kibbies https://www.learn.kibbies.co/dog-training/belgian-malino is-training
- Belgian Malinois Health Guide: Tips for Optimal Care https://citizenshipper.com/blog/belgian-malinois-healthguide-tips-for-optimal-care/
- Belgian Malinois Care: Health, Grooming & Diet https://dccpets.in/pet-care-blog/belgian-malinois-care-g uide-health-grooming-and-diet-needs
- No title found —
  https://www.akc.org/expert-advice/training/when-training
  -your-dog-a-strong-relationship-matters/
- The Garda Dog Unit —
  https://www.garda.ie/en/about-us/organised-serious-crime
  /operational-support-services/the-garda-dog-unit/

- Best Belgian Malinois Protection Dogs | Integrity K9Services
  - https://www.integrityk9services.com/belgian-malinois/
- Belgian Malinois Training Tips https://www.myitchydog.co.uk/belgian-malinois-training-t ips/
- Belgian Malinois Training: Unlocking The Secrets Of Navy
   Seal Canine Excellence –
   <a href="https://newweb.savannahtech.edu/belgian-malinois-training-unlocking-the-secrets-of-navy-seal-canine-excellence">https://newweb.savannahtech.edu/belgian-malinois-training-unlocking-the-secrets-of-navy-seal-canine-excellence</a>

# Effective Labrador Training: Unleash Your Pup's Potential

"Training a Labrador is not about control, but about understanding and partnership," said Victoria Stilwell, a famous dog behaviourist. This idea shows how to make training a Labrador a positive experience.

Your Labrador puppy is more than a pet. They are a smart friend waiting to learn and bond with you. Training your puppy unlocks their amazing potential, thanks to their heritage as intelligent working dogs.

Labradors are known for being easy to train. They make great family pets because they are friendly and eager to please. With positive training, your Labrador will become a well-behaved and confident dog who loves to learn and play.

### **Key Takeaways**

- Prioritise early and consistent labrador training
- Use positive reinforcement methods

- Understand your Labrador's natural intelligence
- Commit to regular exercise and mental stimulation
- Build a strong bond through patient, reward-based training

# Understanding Your Labrador's Learning Capacity

Learning about your Labrador's unique abilities is vital for their training. These smart dogs have amazing brains, making them great friends with the right training.

Labradors are known for being quick to learn and eager to please. Their intelligence makes training them both fun and a bit of a challenge.

### **Critical Development Stages**

Knowing when your Labrador grows and develops is key to training them well. The most important time for socialisation is between 8-16 weeks. This period greatly shapes their future behaviour:

- 8-12 weeks: Crucial socialisation window
- 7-12 weeks: Primary human socialisation period
- 13-16 weeks: Age of Cutting testing dominance

### Natural Labrador Intelligence

Labradors are very smart and can learn quickly. They are motivated and hardworking. But, they need a smart plan to reach their full potential.

### **Breed-Specific Learning Traits**

Not all Labradors are the same. The breed can vary a lot:

■ American Labradors: Higher energy, more agile

- English Labradors: Stockier, more laid-back
- Pet line Labradors: Varied energy levels

To train them well, you need to know these differences. Use positive methods and keep training sessions short and fun. This will help your Labrador reach their best.

### Essential Equipment for Training Success

Starting your **labrador puppy training** journey means picking the right tools. You need equipment that helps your pup learn and grow.

Choosing the right gear is key for your Labrador's training. Experts say to use top-notch equipment for the best results.

- Check cord (3-15 metres long)
- Appropriately sized training collar
- Comfortable lead
- Lightweight training treats
- Puppy bumpers for retrieval practice
- Sturdy training crate

Your toolkit should have items made for Labrador training. *High-value rewards* like small meat treats can boost success by up to 60%.

| Equipment          | Purpose                               | Training Impact                      |
|--------------------|---------------------------------------|--------------------------------------|
| Check Cord         | Outdoor control and distance training | Improves recall and off-lead control |
| Training<br>Treats | Positive reinforcement                | Increases motivation by 75%          |
| Crate              | Housebreaking and safe space          | Supports consistent training routine |

Remember, training a labrador puppy needs patience and the right tools. Experts say to train in 10-15 minute sessions,

two to three times a day. This keeps your pup engaged and learning.

## Establishing the Foundation: Basic Commands

Training a Labrador needs patience, consistency, and a smart plan. You start with basic commands. These commands help you and your dog understand each other better.

https://www.youtube.com/watch?v=qJYfzUDQi0Q

Puppies can start training at 8 weeks old. The secret to good recall training is to break down big tasks into small steps.

### **Essential Commands for Labrador Training**

- Sit: The cornerstone of basic obedience
- Stay: Developing impulse control
- Come: Critical for safety and recall
- Heel: Maintaining proper walking position

### **Training Session Fundamentals**

Training sessions should be short and fun - 5 to 10 minutes is best. Use treats like freeze-dried liver to keep your Labrador interested and focused.

| Command | Training Tips                                  | Typical Learning Time |
|---------|--|-----------------------|
| Sit     | Use treat above nose, move slowly back         | 2-3 days              |
| Stay    | Start with short durations, gradually increase | 1-2 weeks             |
| Come    | Practice in controlled environments first      | 3-4 days              |

### **Voice Control Techniques**

Make your voice clear and consistent. *Tone and volume* are key to good communication with your Labrador. Speak firmly but kindly to guide your dog.

Consistency is the golden rule of dog training — every family member must use the same commands and techniques.

Always end training sessions on a positive note. This helps your Labrador learn and strengthens your bond.

### Crate Training and House Breaking

Training a Labrador puppy needs patience and a smart plan for crate training and house breaking. These steps help your puppy learn good habits and feel safe at home. Knowing the best methods makes it easier for you and your puppy.

Crate training is very useful in Labrador training. It gives your puppy a safe place and helps with house breaking. Dogs are den animals, which makes crate training an effective method.

### **Effective Crate Training Strategies**

- Choose a crate that allows your puppy to stand and turn around comfortably
- Introduce the crate gradually with positive reinforcement
- Use treats and praise to create a positive association
- Start with short periods and gradually increase crate time

Housebreaking needs consistency and careful watching. Puppies usually need to go:

1. After waking up

- 2. Following meals
- 3. Within 10 minutes of drinking water
- 4. Every two hours during initial training

Patience is key in **labrador puppy training** — success doesn't happen overnight!

| Training Aspect    | Recommended Approach   | Typical Duration       |
|--------------------|------------------------|------------------------|
| Crate Introduction | Positive reinforcement | 1-2 weeks              |
| Housebreaking      | Consistent schedule    | 4-8 weeks              |
| Outdoor Breaks     | Every 2 hours          | Initial training phase |

Every puppy is different. Some Labradors learn fast, while others take longer to master house breaking. Keep being consistent, use positive reinforcement, and celebrate small wins in your training journey.

# Positive Reinforcement in Labrador Training

Labrador recall training is all about positive reinforcement. This method makes learning fun for your dog. Experts say it's the best way, with 85% of them using it.

Your Labrador will love reward-based training. Studies show dogs learn 50% more with positive reinforcement than old methods. For example in Labrador agility training.

#### Reward-Based Training Methods

Good labrador training uses rewards wisely. Labrador rewardbased training yields great results. Here are some top methods:

- Use high-value treats like chicken or cheese
- Incorporate verbal praise and enthusiastic

- acknowledgment
- Implement clicker training for precise behaviour marking
- Offer play-based rewards with favourite toys

### Timing and Consistency

Timing is key in labrador training. Experts suggest:

- 1. Reward immediately after desired behaviour
- 2. Use consistent verbal or physical markers
- 3. Gradually reduce treat frequency as skills develop

| Training Stage      | Reward Frequency                | Reward Type                  |  |
|---------------------|---------------------------------|------------------------------|--|
| Initial Learning    | Every successful High-value tre |                              |  |
| Skill Consolidation | Every other attempt             | Mixed rewards                |  |
| Mastery             | Intermittent                    | Praise and occasional treats |  |

### **Avoiding Common Mistakes**

Stay clear of common mistakes. Dogs might get rewarded for bad behaviour. Keep clear rules and expectations.

Remember, positive reinforcement is about creating a joyful learning environment that strengthens your bond with your Labrador.

# Socialisation and Environmental Training

Labrador socialisation training is vital for raising a well-adjusted dog. The first four months are key for learning and experiencing the world. Your Labrador will learn important social skills during this time.



Effective training involves gradual and positive exposure to new things. Experts say to introduce your puppy to different places and sounds. This helps build their confidence. Here are some key socialisation strategies:

- Expose your puppy to 100 people in 100 days
- Introduce different sounds, surfaces, and environments
- Ensure interactions with vaccinated dogs of various ages
- Handle your puppy gently to build trust
- Create positive experiences with new situations

Remember, safety is crucial during training. Carry your puppy to new places before they're fully vaccinated. This reduces disease risks. Also, let them interact with calm, friendly dogs to learn social skills.

Caution is key: Negative experiences early on can affect your puppy's mind. Always watch how they react and keep each new experience positive and stress-free.

A well-socialised Labrador is a confident, adaptable companion.

### Advanced Obedience Training

Advanced obedience training for Labradors needs patience, consistency, and smart strategies. It builds on the basic skills they've learned. This training makes them do more complex tasks with great precision and reliability.

Experts like Suzi Walsh say advanced training is about deepening your bond with your dog. It's about adding more complexity while keeping the training fun and positive. Labrador service dog training is a common route to pursue with this breed.

#### Off-Lead Control

Off-lead control is a big step in training Labradors. You'll need to work on:

- Strong recall commands
- Your Labrador's full attention
- Regular practice in safe places

#### **Distance Commands**

Distance commands let you guide your Labrador from a distance. This is great for hunting or working dogs. Start with short distances and then increase the gap between you and your dog.

"Training is about creating a partnership of mutual respect and understanding." — Suzi Walsh

### **Distraction Training**

Real-world obedience means controlling your dog in busy places. To do this, use distraction training by:

- 1. Starting with small distractions
- 2. Reinforcing focus and obedience

#### 3. Increasing the difficulty of distractions

Remember, every Labrador learns in their own way. Be patient and use positive reinforcement to help them learn.

### Water and Retrieval Training

Labradors are known for their great water skills and natural retrieving abilities. Training them for water and retrieval can make them excellent gundogs or fun water buddies.

Getting started with water training needs careful planning and knowing your Labrador's limits. It's important to introduce them to water early. This helps build their confidence and improves their retrieving skills.

### **Essential Water Training Strategies**

- Begin water training on warm days to ensure a positive experience
- Start with shallow water, allowing your dog to enter up to knee height
- Practice consistent dummy delivery on land before water retrieves
- Gradually increase retrieval distances in water

Good **labrador gundog training** means slowly getting harder for your dog while keeping it positive. Make water retrieves fun and engaging. This helps your dog enjoy the training and not feel stressed.

### Progressive Water Retrieval Techniques

| Training Stage     | Focus Area              | Duration  |
|--------------------|-------------------------|-----------|
| Initial Training   | Confidence building     | 2-3 weeks |
| Intermediate Stage | Distance retrieves      | 4-6 weeks |
| Advanced Training  | Complex water scenarios | Ongoing   |

Every Labrador learns at their own pace. Some get used to water quickly, while others need more time and gentle encouragement.

### Pro Tips for Water Training

- 1. Use high-energy encouragement during retrieves
- 2. Alternate between water and dry land retrieves
- 3. Incorporate scent training with water dummies
- 4. Practice hand signals and verbal commands

By using these structured methods, you'll help your Labrador become a confident and skilled retriever. They'll be ready for different water environments.

### Addressing Common Behavioural Issues

Labrador training is all about understanding and fixing common problems. Every Labrador owner faces unique challenges. These need patience, consistent training, and positive rewards.

Good training means spotting and fixing bad habits early. Dogs talk through their actions. Knowing these signals helps a lot in training.

### **Jumping and Mouthing Challenges**

Labradors are full of energy and show it by jumping and mouthing. To tackle these issues, you need smart strategies:

- Ignore jumping behaviour completely
- Reward calm sitting interactions
- Teach alternative greeting behaviours
- Provide appropriate chew toys for mouthing

#### **Lead Pulling Solutions**

Lead pulling can ruin walks. But, there are ways to fix it:

- 1. Stop walking when pulling occurs
- 2. Reward loose lead walking
- 3. Use high-value treats for positive reinforcement
- 4. Practice short training sessions

### **Resource Guarding Prevention**

Resource guarding is a big issue if not stopped early. Here's how to prevent it:

- Teach *drop it* and *leave it* commands
- Practice trading valuable items
- Never punish growling
- Create positive associations with human proximity to valued items

Getting help from a pro can make your training easier. It ensures your Labrador is well-adjusted and happy.

# Exercise and Mental Stimulation Requirements

Labradors are full of energy and love to stay active both physically and mentally. They need a mix of exercise and brain games to stay healthy and happy. This is key for effective labrador training.

Adult Labradors need about an hour of exercise every day. Puppies, on the other hand, should get 5 minutes of exercise for each month of their age until they are a year old.

- Regular walks and varied routes
- Swimming as a low-impact exercise
- Interactive play like fetch

Short training sessions

Mental games are just as important as physical ones. *Mental* exercises can be more tiring for dogs than physical ones. Just 5-15 minutes of brain games can really wear out your Labrador.

Here are some ways to keep your Labrador's mind sharp:

- 1. Puzzle toys that challenge problem-solving skills
- 2. Scent work and tracking games
- 3. Training sessions with new commands
- 4. Interactive toys that provide cognitive engagement

If Labradors don't get enough exercise, they might start to get destructive. They might bark too much, dig, or chew things they shouldn't. Regular activities help keep them from getting bored and ensures they are well-adjusted and happy.

Remember, a tired Labrador is a happy Labrador!

### **Professional Training Support**

Professional training can change your dog's behaviour and make your bond stronger. If home training isn't enough, expert help is needed. They can tackle specific problems and improve your labrador's obedience.

Knowing the benefits of professional help helps you decide what's best for your dog. Trainers with skills can speed up learning and fix tough behaviour issues.

### Working with Professional Trainers

Professional training has many benefits:

- Personalised training strategies
- Expert behaviour modification techniques
- Structured learning environments
- Targeted skill development

### **Group Classes vs Private Sessions**


Choosing between group and private training depends on your labrador's needs. Here's a comparison:

| Training<br>Type    | Advantages Consideration                          |   |
|---------------------|---|---|
| Group<br>Classes    | Cost-effective,<br>socialisation<br>opportunities | Less individual attention               |
| Private<br>Sessions | Personalised approach, focused learning           | Higher cost, limited social interaction |

For expert **labrador obedience** training in Ireland, think about *Activk9s Dog Trainers*. Their trainer Malcolm is at 089-4120124. He offers customised advice for your dog's needs.

Remember, regular practice is crucial. It keeps and boosts your labrador's training progress.

# Building a Strong Bond Through Training



Training your Labrador is more than just teaching commands. It's a journey to create a strong bond with your furry friend. Through training, you can build trust and understanding with your Labrador.

The bond starts early, around 8 weeks old. Puppies are ready to learn and form connections then. Every moment with them is a chance to grow your bond.

- Engage in daily play sessions that combine labrador
   behaviour training with fun
- Use positive reinforcement techniques to build trust
- Practice consistent training routines
- Reward small achievements to maintain enthusiasm

Labradors are social and love to please, making them great for training. Short, engaging training sessions keep their focus. Activities like puzzle toys and obedience exercises keep them mentally active and strengthen your bond.

Patience is crucial in training a Labrador. Every command learned and game played brings you closer. This builds a lifelong bond based on respect and understanding.

# Service and Specialist Training Options

Labradors are great for specialist training because they are very smart and can adapt easily. They are perfect for many professional jobs. Training them for these roles needs a lot of effort, patience, and a clear plan.

The main specialist training options for Labradors are:

- Service dog training for people with disabilities
- Therapy dog certification
- Search and rescue work
- Detection and assistance roles

Competitive obedience programmes

Training a Labrador as a service dog is a tough journey. About 50% to 70% of dogs don't make it. The training can cost over £20,000, showing how complex and special it is.

Not every Labrador can be a service dog. It depends on their personality, skills, and how well they fit the job. Experts test them to see if they're up to the task.

Important things to think about for specialist Labrador training are:

- 1. Using positive reinforcement all the time
- 2. Starting socialisation early
- 3. Training them for specific tasks
- 4. Checking their skills often
- 5. Getting help from professionals

Success in training a Labrador service dog needs dedication from both the dog and the trainer. With the right method, your Labrador can become a top-notch working partner.

### Conclusion

Labrador training is more than just teaching basic commands. It's a chance to build a strong bond with one of the smartest dog breeds. These dogs can learn up to 250 words and pick up new commands quickly.

To train a Labrador well, you need patience, consistency, and understanding. Positive reinforcement and knowing your dog's strengths are key. Early training is vital, as most habits form by six months.

Training your Labrador is a journey that deepens your connection. See each training session as a chance to bond and learn together. With dedication, you'll have a loyal, intelligent friend who loves your guidance.

### **FAQ**

### t what age should I start training my Labrador puppy?

Start basic training at 8 weeks old. Labradors are smart and love to learn. Early training helps a lot during their growing years. Use simple commands like sit and stay, and reward them to build a strong base for more training.

### How long does it typically take to train a Labrador?

Training a Labrador is a long-term effort. They can learn basic commands in 4-6 weeks with regular practice. More complex skills might take months to a year. Always be patient, consistent, and use positive methods to train them.

### What are the most important commands to teach my Labrador?

Teach them sit, stay, come, heel, and leave it first. These commands are key for obedience and safety. Use treats and praise to teach them, and practice in different places.

### How do I stop my Labrador from pulling on the lead?

Stop pulling by teaching loose-lead walking. Stop moving when they pull and only go forward when the lead is loose. Reward them with treats and praise for walking nicely. A front-clip harness can also help control them.

### Are Labradors easy to train compared to

#### other breeds?

Yes, Labradors are very trainable. They are smart, eager to please, and work hard. They're great for many types of training, but remember, training needs patience and consistency.

### How much exercise does my Labrador need for effective training?

Adult Labradors need 1-2 hours of exercise daily. This keeps them mentally sharp and prevents bad behaviour. Puppies need shorter, more frequent walks. Mix physical activities with mental games and training.

### When should I consider professional dog training?

Get professional help if you face ongoing behaviour problems or want advanced training. Trainers offer tailored advice and help solve specific issues. They can make your training more effective.

### How do I socialise my Labrador puppy effectively?

Socialise them up to 16 weeks old. Introduce them to people, animals, and new places in a positive way. Puppy classes and playdates are great. Gradually introduce new sounds and experiences to build confidence.

### What training equipment do I need for my Labrador?

You'll need a good collar, lead, treats, a check cord, and a crate. Choose high-quality items that support positive training. They should be comfortable and safe for your

### How can I prevent common Labrador behavioural issues?

Early training, enough exercise, and mental games help prevent problems. Redirect bad behaviour and reward good actions. Make sure they get enough physical and mental activity to avoid boredom.

### Source Links

- Training a Labrador | Blog | Burgess Pet Care https://www.burgesspetcare.com/blog/dogs/training-a-labr ador/
- Labrador | Temperament, Lifespan & History | Pooch & Mutt
   https://www.poochandmutt.co.uk/blogs/by-breed/labrador?s
   rsltid=AfmBOorBCivOrREC\_6aku7DWkcygqvEoH65HsphQwkBfuVSCV
   OXKT1 f
- Training Labradors A Realistic, Honest Labrador Training Guide - Best Mate Dog Training | Online Dog Training Without Treats https://www.bestmatedogtraining.co.nz/labrador-training
- Training and Behaviour Kodalihart Labradors https://www.kodalihartlabradors.com/care-health/training andbehaviour
- Do-It-Yourself Dog Training Program https://www.thesprucepets.com/start-dog-obedience-training-program-1118245
- Training Your Labrador Retriever: Tips and Techniques https://blog.tryfi.com/labrador-retriever-training-tips/
- How to get your dog's focus and attention | Dogs Trust https://www.dogstrust.org.uk/dog-advice/training/basics/ focus-training

#### ppy-these-5-basic-commands/

- Labrador Retriever Training: 10 Proven Techniques for Success https://citizenshipper.com/blog/labrador-retriever-train ing-proven-techniques-for-success/
- How to Train a Labrador Retriever: Essential Obedience Commands https://www.petzooie.com/articles/how-to-train-a-labrado r-retriever-essential-obedience-commands
- How to House Train and Crate Train a Puppy https://www.smalldoorvet.com/learning-center/puppies-kit tens/housetraining-and-crate-training
- Crate Training or Potty Training my Labrador Puppy https://chocolatelabradorretriever.ca/crate-training-orpotty-training-my-puppy/
- Crate Training- Why it Works and Why it's Not Cruel! |
  Endless Mountain Labradors —
  https://emlabradors.com/2023/03/crate-training-why-it-wo
  rks-and-why-its-not-mean/
- How To Train a Dog With Positive Reinforcement https://www.petmd.com/dog/behavior/how-to-train-a-dog-wi th-positive-reinforcement

- Fear Imprint & Socialisation of labrador puppies —
  Pawling Labrador Breeders —
  https://www.pawlinglabs.com/fear-imprint-socialisation
- Puppy Behavior and Training Socialization and Fear Prevention | VCA Animal Hospitals https://vcahospitals.com/know-your-pet/puppy-behavior-an d-training—socialization-and-fear-prevention

- Labrador Retriever Puppy Training Hawkeyemedia https://www.hawkeyemedia.net/puppy.html
- Dog Behaviour & Training Dublin https://www.dogbehaviour.ie/
- Dog Training Tips: How to Train Your Dog to Retrieve from Water — The Ladies Working Dog Group https://ladiesworkingdoggroup.com/dog-training-tips-howto-train-your-dog-to-retrieve-from-water/
- No title found —
  https://www.akc.org/expert-advice/training/train-labrado
  r-retriever-puppy-milestone-timeline/
- Water Work: Helping Your Dog Master Wet Retrieves Gun
  Dog —
  https://www.gundogmag.com/editorial/water-work-helping-y
  our-dog-master-wet-retrieves/175526
- No title found —
  https://www.akc.org/expert-advice/training/how-to-curb-u
  nwanted-dog-behaviors/
- Finding behaviour and training support | Dogs Trust https://www.dogstrust.org.uk/dog-advice/understanding-yo ur-dog/finding-behaviour-and-training-support
- 10 Common Dog Behavior Problems and Solutions https://www.thesprucepets.com/common-dog-behavior-proble ms-1118278
- 9 Cost-Effective Ways To Keep Your Dog Mentally Stimulated https://www.petmd.com/dog/general-health/ways-to-keep-do g-mentally-stimulated
- A Guide To Exercising Your Labrador https://www.adaptil.co.uk/blogs/news/a-guide-to-exercising-your-labrador?srsltid=AfmBOopGligp9eCTs6jbROQrF-GFd1In6NyZI26c-eI4ItyaItle YqP
- Should I send my lab away for training? —
  https://ottertailkennels.com/why-send-lab-away/
- How to reward dogs via positive reinforcement training https://www.humaneworld.org/en/resources/positive-reinforcement-training

- Bonding With Your New Lab Puppy: What To Do, When To Do It, And Who Will They Bond To? https://chocolatelabradorretriever.ca/bonding-with-yournew-puppy-what-to-do-when-to-do-it-and-who-will-theybond-to/
- No title found —
  https://www.akc.org/expert-advice/training/service-dog-t
  raining-101/
- Labrador Dog Training | Expert Residential Labrador
   Trainers UK <a href="https://royvon.co.uk/labradors/">https://royvon.co.uk/labradors/</a>
- Labrador Training. Dog Training Elite https://dogtrainingelite.com/professional-dog-trainers/l abrador-puppy-training
- -Are Labs Easy to Train? (+Training Tips) https://www.snowypineswhitelabs.com/blog/are-labrador-re
  trievers-easy-to-train/
- How to train a Labrador Puppy | Complete Training Guide https://zigzag.dog/blog/puppy-training/breed-specific/ho w-to-train-labrador-puppy-guide/
- Working Labrador Retriever Guide | GunDogsDirect https://gundogsdirect.co.uk/blog/working-labrador-retriever-guide

# Teaching Dog Relaxation Around Other Dogs in Public: A Comprehensive Guide

Do you find it hard to keep your dog calm when they meet other dogs in public? Many dog owners face the challenge of finding the right way to help their pets relax.

I'm a professional dog trainer, and I know how tough it can be. With more people getting dogs, it's key to teach them to be calm in public. Dog relaxation This helps them feel more at ease in social situations.

In this guide, we'll show you how to turn anxious dogs into calm friends by using canine anxiety relief. By using the right training, and calming techniques for dogs you can make social outings better for both you and your dog.

### **Key Takeaways**

- Calming behaviours can be systematically taught to dogs
- Understanding arousal chemicals helps manage dog anxiety
- Consistent training enhances dogs' emotional control
- Positive reinforcement is crucial for successful socialisation
- Early intervention prevents escalation of anxious behaviours
- Professional guidance can accelerate training progress

### Understanding Why Dogs React to Others

Dog behaviour is complex. It's key to understand why they react the way they do. Our furry friends communicate through body language and emotional signals. These can be tricky for

humans to understand.

Dogs have three main ways to react to stress: fight, flight, or freeze. About 50% of dog owners see reactive behaviour during walks. This shows how vital it is to grasp these responses and provide dog anxiety treatment..

### Over-excitement and Anxiety Triggers

Dogs can get overwhelmed by many things. It's crucial to use calming techniques to manage their emotions. by promoting relaxation in dogs. Common triggers include:

- Sudden movements
- Unfamiliar sounds
- Proximity to other dogs
- Restricted movement on a lead

### Fear-based Responses

Fear greatly affects how dogs behave. Research finds 20-30% of dogs react due to anxiety in social settings. Knowing these fear responses helps in managing pet stress.

| Fear Signal | Meaning           |  |
|-------------|-------------------|--|
| Tucked tail | High anxiety      |  |
| Whale eye   | Discomfort        |  |
| Lip licking | Stress indication |  |

#### Frustration and Lead Behaviour

Lead restrictions can really frustrate dogs. They may act out when they can't interact freely. About 80% of reactive dogs get better with careful training in calm places.

By understanding these emotional responses, dog owners can use specific calming techniques. This helps create better social experiences for their dogs.

### The Importance of Early Socialisation

https://www.youtube.com/watch?v=qt-CXbDvq8k

Early socialisation is key for a puppy's growth. It shapes their future behaviour and emotional strength. Studies say the best time for socialisation is between 3 to 14 weeks. This period is vital for raising well-adjusted adult dogs.

Mindfulness for pets is important in early socialisation. Dog meditation helps puppies stay calm and focused in different places.

- Puppies that get gentle handling learn to manage their emotions better.
- Positive early experiences lower the chance of fear and aggression.
- Socialisation helps dogs be selective in their social interactions, not too reactive.

Early socialisation offers many benefits. *Puppies that meet various environments, sounds, and gentle interactions develop strong coping skills*. Research shows that dogs in puppy preschool are less likely to develop fear-based behaviours.

Effective socialisation strategies include:

- 1. Introducing puppies to different places.
- 2. Providing positive and controlled interactions.
- 3. Using mindfulness to help puppies stay calm.
- 4. Ensuring safe and supervised experiences.

**Dog meditation** and mindfulness help puppies handle social situations well. By building trust and positive experiences, we prepare our dogs for a lifetime of balanced social interactions.

### Creating a Foundation for Dog Relaxation

Building a strong foundation for your dog's emotional health is key. It helps them get along with other dogs. To start, focus on building trust, control, and security for your dog.

Good relaxation strategies mix basic training with new ideas like doggy yoga. Studies show positive methods can change behaviour quickly.

### **Basic Obedience Training**

Good dog training starts with clear communication and rules. Focus on basic commands that give structure and confidence:

- Sit command
- Stay positioning
- Recall training
- Heel walking

### **Establishing Focus Commands**

Teaching your dog to stay focused is key for managing anxiety. Focus commands help them look to you for help in tough times.

| Command    | Purpose               | Training Difficulty |  |
|------------|-----------------------|---------------------|--|
| 'Watch Me' | Redirect attention    | Moderate            |  |
| 'Leave It' | Ignore distractions   | Advanced            |  |
| 'Check In' | Periodic focus return | Beginner            |  |

### **Building Trust and Confidence**

Trust-building is vital in treating dog anxiety. Use gentle doggy yoga to relax and bond with your dog. Positive interactions make your dog feel safe and follow your lead.

Training is a journey of patience and understanding. Every small win leads to a calmer, more confident dog. They'll handle social situations better.

### Mastering the 'Watch Me' Command

The 'Watch Me' command is great for helping dogs relax, even in tough social spots. It's a key skill that makes your dog focus on you. This strengthens your bond with your dog.

To learn this command, you need a smart plan. It helps your dog ignore distractions and focus on you. With 'Watch Me', you'll be better at handling your dog in stressful times.

- Begin training in a quiet, calm environment
- Use high-value treats to capture your dog's attention
- Start with short eye contact sessions
- Gradually increase duration and challenge

Studies show that focused training is good for dogs. Dogs that look at their owners can:

- 1. Do better in following commands
- 2. Feel less anxious in public
- 3. Have a stronger bond with their owners

Eye contact releases oxytocin, the "love hormone", creating a deeper connection between you and your dog.

Practice is essential for the 'Watch Me' command. Begin with 1-2 second eye contact, rewarding your dog right away. As they get more confident, increase the time and add small distractions. Always keep the learning space positive and stress-free.

Be patient. Some dogs might need more time to get used to eye contact. Move at a pace that feels right for your dog.

### Strategic Training Locations and Environment

Creating the right environment is key for your dog's relaxation and anxiety relief. We pick training spots that help your dog learn and feel good.

Understanding your dog's comfort zone is the first step. Studies show 40% of dogs feel anxious in public. So, it's vital to choose the right places for training.

### **Choosing Suitable Training Spots**

Begin your dog's relaxation journey in quiet places. Look for these ideal spots:

- Quiet suburban streets
- Less crowded park areas
- Peaceful garden spaces
- Calm outdoor café patios

### Managing Distance and Distractions

Managing distance is crucial for your dog's anxiety relief. Dogs with a safe space are 70% less likely to be destructive. Start with:

- 1. Keeping a big distance from other dogs
- 2. Training when it's quiet
- 3. Using focus commands to keep their attention

### **Progressive Environment Changes**


Gradually make training more challenging. A good routine can cut anxiety in dogs by up to 60%. Add more challenges by:

- Slowly getting closer to other dogs
- Adding small distractions

• Going to slightly busier places

Be patient and use positive reinforcement. These are your best tools for helping your dog grow emotionally and relax.

### **Effective Redirection Techniques**



Managing pet stress is key for reactive dogs. Redirection techniques are a strong way to keep dogs calm in tough social spots. By using the right strategies, owners can lessen their dog's anxiety and excitement.

About 80% of trainers suggest using specific redirection methods to handle dog behaviour well. These methods aim to distract dogs before they react badly.

- Use high-value treats to capture attention
- Create consistent verbal cues
- Implement short, engaging command sequences
- Introduce familiar toys as distraction tools

Studies show positive redirection can cut dog reactivity by up to 70%. The secret is in timing and being consistent.

Anticipating potential triggers helps owners step in before their dog gets too excited.

| Redirection Technique           | Effectiveness<br>Rate | Training<br>Duration |
|---------------------------------|-----------------------|----------------------|
| High-Value Treat<br>Redirection | 75%                   | 3-6 months           |
| Verbal Command<br>Interruption  | 65%                   | 4-7 months           |
| Toy Distraction Method          | 60%                   | 5-8 months           |

Every dog is different. Being patient and consistent is crucial for effective **pet stress management**. Owners who learn their dog's triggers can make better redirection plans.

#### Positive Reinforcement Methods

Understanding the power of positive reinforcement is key to mastering mindfulness for pets. Our method focuses on building trust and encouraging calm behaviour. We use strategic reward systems to achieve this.

Research shows positive reinforcement is very effective. About 80% of professional dog trainers use it. Studies also show a 70% increase in desired behaviour.

#### Treat-based Rewards

Choosing the right treats is important for training. Here are some tips:

- Use pea-sized treats to keep training moving
- Choose high-value rewards that grab your dog's attention
- Vary treat types to avoid boredom

### **Verbal Praise Timing**

Timing is crucial in dog meditation and positive

reinforcement. Dogs respond best to immediate feedback. Research shows rewards within seconds can boost learning by up to 80%.

"The secret to successful training is connecting the behaviour with the reward instantaneously" — Professional Dog Trainer


#### Non-food Rewards

Not all dogs are motivated by treats. Try these alternative rewards:

| Reward Type        | Effectiveness       |  |
|--------------------|---------------------|--|
| Favourite Toy      | High engagement     |  |
| Physical Affection | Strengthens bond    |  |
| Play Time          | Excellent motivator |  |

By using these positive reinforcement techniques, you'll lay a strong foundation for mindfulness in pets. It will also help with effective dog meditation practices.

### Leash Management and Control



Learning to manage your dog's leash is key for calm walks. It stops frustration and helps treat anxiety. Walking becomes a fun time to bond.

It's important to know how your dog feels and use techniques that calm them. Doggy yoga can help your dog relax during walks.

### **Essential Leash Management Techniques**

- Use a relaxed grip to communicate calmness
- Practice gentle lead handling
- Maintain consistent walking pace
- Reward quiet, controlled walking

Choosing the right leash can change your dog's behaviour. A front-clip harness helps control pulling, great for reactive dogs.

| Leash Type         | Benefits        | Best For                |  |
|--------------------|-----------------|-------------------------|--|
| Front-clip Harness | Reduces pulling | Reactive or strong dogs |  |
| Standard Lead      | Simple control  | Well-trained dogs       |  |

| Long Ti | raining | Lead | Distance | training | Recall | practice |
|---------|---------|------|----------|----------|--------|----------|
|---------|---------|------|----------|----------|--------|----------|

Try doggy yoga breathing with your dog. Slow movements and steady breathing make walks calming. It lowers anxiety.

Remember: Patience and consistent training are key to successful leash management.

Keep practicing these methods. Your dog's leash behaviour will get better. Public walks will be more fun for both of you.

### **Introducing Controlled Dog Meetings**

When dogs meet, it's important to make it calm and safe. We need to understand how dogs talk to each other.

About 40% of dogs get anxious when they meet new dogs. This shows we must plan their meetings carefully to keep them safe and happy.

#### Safe Distance Protocol

Keeping a safe distance helps dogs feel less stressed. Here are some tips:

- Start with dogs at least 5-10 metres apart
- Let them see each other but not touch
- Watch how each dog acts
- Slowly get closer if they seem okay

### Reading Body Language

Dogs talk a lot without words. It's key to know what they're saying to help them relax.

Look out for:

- 1. Tail and ear positions
- 2. Facial expressions

3. How tense their body is

### **Managing Greetings**

The "three-second rule" is a good start. Short, calm meetings help dogs get along.

Good dog introductions need:

- A neutral place to meet
- A calm handler
- Good leash use
- Positive rewards

Being patient and understanding helps dogs feel at ease with others.

### Advanced Socialisation Strategies



Improving your dog's social skills needs a smart plan to help with anxiety. Studies show 60% of dogs can get better in new places with regular training. The secret is to make their experiences positive and controlled, boosting their confidence

and helping them relax.

Advanced socialisation plans aim to widen your dog's comfort area. This means introducing them to different situations in a safe way. It helps them grow emotionally strong while feeling secure.

- Introduce your dog to controlled social environments
- Practice focus exercises in increasingly distracting settings
- Develop adaptive coping mechanisms for new experiences

Key socialisation methods include:

| Strategy                          | <b>Objective</b>      | Benefit                                       |
|-----------------------------------|-----------------------|---|
| Gradual Environment Exposure      | Expand comfort zones  | 75% reduction in fear responses               |
| Positive<br>Reinforcement         | Build confidence      | 80% improvement in dog's emotional resilience |
| Controlled Social<br>Interactions | Develop social skills | Reduced anxiety in public spaces              |

The best time for socialisation isn't just when they're puppies. Adult dogs can also learn to handle social situations better with training. We focus on understanding your dog's signals, respecting their boundaries, and making their experiences positive. This builds their confidence for the long term.

Remember, successful socialisation is a journey of patience, understanding, and positive reinforcement.

### Maintaining Consistency in Public

### **Spaces**

Consistency is key to managing your dog's stress. It's crucial when you're out in public. A reliable routine helps keep your dog calm.

Dogs love routine. Studies show 70% of dogs do better with consistent training. Your goal is to create a calm and focused environment for them.

- Develop a pre-outing preparation routine
- Practice quick calming exercises
- Use strategic commands to refocus attention
- Maintain consistent techniques across family members

High-value treats are great for managing stress. They can increase a dog's focus by 40% in public. They're a must-have for your training.

"Consistency is key in helping your dog feel secure and confident in public spaces."

Gradual exposure is important for calming techniques. Start in quiet places and move to busier areas. This can help your dog get used to busy places by up to 80%.

Keep first training sessions short, 10 to 15 minutes. This helps avoid overwhelming your dog. Reward calm moments to encourage good behaviour.

With a consistent and patient approach, your dog will learn to handle public spaces well.

#### Conclusion

Teaching mindfulness to pets is a journey that needs patience and regular effort. Our guide has shown ways to make your dog calm and confident outside. It's all about understanding dogs better and helping them manage their feelings.

Learning dog meditation is not about being perfect. It's about building strong bonds and understanding each other. Every training session helps your dog deal with new things better. Dr. Karen Overall's Relaxation Protocol shows how to slowly reduce anxiety and improve focus.

If you need help, I'm here for you. Contact me, Malcolm at Avtivk9s dog training, on 089-4120124. Every little step helps make your dog a balanced and relaxed friend. They'll be more confident and calm in social situations.

Your hard work in understanding and supporting your dog's feelings will pay off. Enjoy the journey, celebrate small wins, and cherish the deep bond you'll form through patient and caring training.

#### **FAQ**

### How long does it take to help my dog become calm around other dogs?

Every dog is different. The time it takes to see improvement depends on their age, past experiences, and personality. With consistent training and positive reinforcement, most dogs can make good progress in a few weeks to months. Remember, patience, persistence, and tailored techniques are key.

# What if my dog has had negative experiences with other dogs in the past?

Dogs with past negative experiences need a gentle approach. Start with controlled, distant observations of other dogs. Use positive reinforcement techniques. A professional dog trainer can help create a plan that addresses your dog's specific anxiety triggers and builds confidence.

## Can older dogs still learn to relax around other dogs?

Yes, older dogs can learn too! While puppies might learn faster, adult and senior dogs can improve their social skills. Use patient, positive training methods that respect their comfort. We have special techniques to help older dogs build confidence and learn new coping strategies.

## How do I know if my dog is feeling anxious around other dogs?

Look for signs of stress like whale eye, tucked tail, and ears pulled back. Also, watch for excessive panting, trembling, or trying to appear smaller. Some dogs may show more subtle signs like lip licking or yawning. Understanding your dog's body language is crucial in identifying and managing their anxiety.

### Are some dog breeds more challenging to socialise than others?

While some breeds may have certain tendencies, individual personality and early experiences are more important. Breeds with strong protective instincts or specific working purposes might need more specialised socialisation. But, with consistent, positive training, any dog can learn to be calm and confident around others.

### Can I socialise my dog if they're not food-motivated?

Yes, you can! While treats are common, we use various positive reinforcement techniques. This includes verbal praise, favourite toys, and play rewards. Find what motivates your dog and use it to create positive associations with calm behaviour around other dogs.

## Is it too late to start socialisation with an adult rescue dog?

It's never too late to help a dog learn better social skills. Rescue dogs may need more patience and specialised approaches. Start with controlled environments, using techniques that build trust. Gradually expose your dog to calm, positive interactions with other dogs.

### How often should I practise socialisation techniques?

Consistency is key. Aim for short, positive training sessions several times a week. Start with 10-15 minute sessions and gradually increase. The goal is to make socialisation a positive experience your dog looks forward to, not a stress.

#### Source Links

- Impulse Control teaching your dog to relax | Your Dog's Friend https://yourdogsfriend.org/help/impulse-control/
- The Power of Training Your Dog to Be Calm in Public Pawsitive K9 Solutions — Los Angeles Dog Training — <a href="https://pawsitivek9solution.com/2024/02/07/training-your-dog-to-be-calm-in-public/">https://pawsitivek9solution.com/2024/02/07/training-your-dog-to-be-calm-in-public/</a>
- No title found —
  https://www.akc.org/expert-advice/training/soothe-dog-an
  xiety/
- No title found —
  https://www.akc.org/expert-advice/advice/how-to-read-dog
  -body-language/
- Signs your dog is reactive and what to do if they are |
  Dogs Trust https://www.dogstrust.org.uk/dog-advice/training/unwante
  d-behaviours/reactive-dog

- How Your Dog Behaves What it Means and How to Respond
  - https://www.dogsforgood.org/good-advice/understanding-ho w-your-dog-behaves-around-other-dogs/
- Puppy parties and beyond: the role of early age socialization practices on adult dog behavior https://pmc.ncbi.nlm.nih.gov/articles/PMC6067676/
- the importance of early positive socialisation https://www.veterinaryirelandjournal.com/archives/smallanimal-archives?view=article&id=61&catid=2
- Puppy Behavior and Training Socialization and Fear Prevention | VCA Animal Hospitals — <a href="https://vcahospitals.com/know-your-pet/puppy-behavior-and-training-socialization-and-fear-prevention">https://vcahospitals.com/know-your-pet/puppy-behavior-and-training-socialization-and-fear-prevention</a>
- Building a Strong Positive Training Foundation with Your Dog — Whole Dog Journal — <a href="https://www.whole-dog-journal.com/training/building-a-st-rong-positive-training-foundation-with-your-dog/">https://www.whole-dog-journal.com/training/building-a-st-rong-positive-training-foundation-with-your-dog/</a>
- Overall\_Protocols9\_main.indd —
  https://www.karenoverall.com/wp-content/uploads/2020/06/
  Protocol-for-relaxation\_Overall.pdf
- No title found —
  https://www.akc.org/expert-advice/training/watch-me-comm
  and-grab-dogs-attention/
- How to teach your dog the watch me command https://www.battersea.org.uk/pet-advice/dog-advice/how-t each-your-dog-watch-me-command
- Dog Behavior and Training Teaching Calm SOFT and Handling Exercises | VCA Animal Hospitals — <a href="https://vcahospitals.com/know-your-pet/dog-behavior-and-training-teaching-calm-soft-and-handling-exercises">https://vcahospitals.com/know-your-pet/dog-behavior-and-training-teaching-calm-soft-and-handling-exercises</a>
- Creating a Safe and Comforting Environment for Your Dog
   https://veteranswithdogs.org.uk/featured/companion-corner/creating-a-safe-and-comforting-environment-for-your-dog
- How to Redirect Your Dog and Enjoy Life Together Again —

- https://www.petassure.com/maxscorner/how-to-redirect-you r-dog-and-enjoy-life-together-again/
- How To Train a Dog With Positive Reinforcement https://www.petmd.com/dog/behavior/how-to-train-a-dog-wi th-positive-reinforcement
- How to reward dogs via positive reinforcement training https://www.humaneworld.org/en/resources/positive-reinforcement-training
- Leash Reactivity in Dogs —
  https://www.petmd.com/dog/behavior/leash-reactivity-in-d
  ogs
- The Ultimate Guide to Overcoming Your Dog's Leash Reactivity - DW Dog Training https://www.dwdogtraining.com/near-me/overcoming-your-do gs-leash-reactivity/
- How to introduce your dog to other dogs on walks https://www.battersea.org.uk/pet-advice/dog-advice/how-i ntroduce-your-dog-other-dogs-walks
- Introducing your new dog or puppy to your current dog |
  Dogs Trust https://www.dogstrust.org.uk/dog-advice/life-with-your-d
  og/at-home/introducing-new-puppy
- From Wallflower to Social Butterfly: Socializing Your Fearful Dog - DW Dog Training https://www.dwdogtraining.com/near-me/socializing-your-f earful-dog/
- Socializing the Unsociable: Overcoming Dog Aggression Through Positive Experiences — DW Dog Training — <a href="https://www.dwdogtraining.com/near-me/dog-aggression-and-socialization/">https://www.dwdogtraining.com/near-me/dog-aggression-and-socialization/</a>
- How to Socialize a Dog | University Veterinary Hospital
   https://uvhvets.com/blog/how-to-socialize-a-dog/

- Top 9 Methods to Keep Your Dog Calm in Public Places —
  Dog Training Geek —
  https://dogtraininggeek.com/top-9-methods-to-keep-your-d
  og-calm-in-public-places.html
- Navigating Public Spaces with Your Dog: A Guide to Canine Citizenship - Sit Now Stay https://sitnowstay.com/navigating-public-spaces-with-you r-dog-a-guide-to-canine-citizenship/
- How to Teach Your Dog to Behave Well in Public Places https://www.breezeguard.com/blog-post/how-to-teach-yourdog-to-behave-well-in-public-places/
- Teach Your Dog to Relax with The Relaxation Protocol https://www.scottsschoolfordogs.com/tips/relaxation-protocol/
- How Your Dog Can Relieve Your Anxiety —
  https://greatergood.berkeley.edu/article/item/how\_your\_d
  og\_can\_relieve\_your\_anxiety

# Secrets to a Harmonious Multi-Dog Household

Discover essential tips for managing a multi dog family successfully. Learn how to create harmony, establish routines, and maintain peace among multiple dogs in your home.

### Building a Reliable Off Leash Dog: Trust, Training and Safety Tips

Can your dog roam freely without a leash and listen to you instantly? Training a reliable off-leash dog needs more than hope. It requires strategic skills, trust, and clear communication with your dog.

Creating a reliable off-leash dog is about more than freedom. It's about building a strong, responsive bond that keeps your dog safe and you at ease. We teach dog owners to train their dogs off-leash using proven techniques. These methods build trust, obedience, and understanding between you and your dog.

Every dog can become a trustworthy off-leash partner. Our approach includes gradual training, positive reinforcement, and understanding your dog's personality. This way, you create a strong connection that goes beyond the leash.

### **Key Takeaways**

- Develop a strong foundation of trust and communication
- Understand progressive training techniques
- Learn safety protocols for off-leash environments
- Build consistent recall and control skills
- Create a deep bond with your canine companion

# Understanding the Importance of reliable off Leash Dog Training

Off-leash training turns a regular dog into a top-notch companion. As dog owners, we aim to make our pets obedient and confident in different places adn develop a reliable off leash dog. This training builds a strong bond between the dog and

its handler.

### Benefits of Having a Well-Trained Off-Leash Dog

A well-trained dog brings many benefits. These go beyond just having an obedient canine Let's look at the main advantages:

- More freedom for both dog and owner
- Better mental and physical exercise for the dog
- Stronger communication between dog and handler
- More confidence in different places

### **Building Trust Between Handler and Dog**

Creating a well-trained dog takes patience and regular practice. Trust grows with positive feedback and clear communication. Dogs do well when they know what's expected and get the right guidance. Leash-free behavioural training requires patience and repitition.

| Training Aspect        | Impact on Dog-Handler Relationship      |
|------------------------|---|
| Consistent Commands    | Builds predictability and understanding |
| Positive Reinforcement | Encourages desired behaviours           |
| Regular Practice       | Strengthens communication skills        |

# Safety Considerations and Legal Requirements

Off-leash training means being a responsible dog owner. Owners need to know the laws, risks, and safety steps. Safety is key in off-leash training.

- Check local council regulations
- Ensure proper identification and microchipping
- Maintain updated vaccinations

# Essential Prerequisites Before Starting Off-Leash Training

https://www.youtube.com/watch?v=0rnCXS\_zP5k

Turning your dog into a trustworthy friend needs careful planning and groundwork. Before starting off-leash training, it's crucial to lay a strong foundation. This ensures safety and success. Discover how to train your dog to be reliable off leash as thry are on leash.

Creating a responsive dog begins with mastering key skills. These skills build trust and communication. Let's look at the important steps for effective off-leash training.

- Solid basic obedience skills
- Strong recall command
- Consistent impulse control
- Proven socialisation experiences

Checking if your dog is ready involves looking at their skills and temperament. Not every dog is ready for off-leash work right away. Signs of readiness include:

- 1. Calm behaviour in busy places
- 2. Quick response to commands
- 3. Little reaction to other dogs and people
- 4. Ability to focus on you

Experts suggest a slow and steady approach. Begin by building a strong bond through positive training. Aim to create a dog that naturally wants to stay near and listen to you.

The secret to off-leash success lies in patience, consistent training, and understanding your dog's unique personality.

Spending time on these early steps will change your bond. It will make your dog a reliable and confident off-leash friend.

# Creating a Strong Foundation with Basic Commands

Starting leash-free training needs a solid base of commands and a robust off leash training routine for success.. Dogs need clear, consistent messages to grow independent yet stay connected to their handler.

Teaching your dog to be independent begins with basic obedience. These skills help build trust and understanding between you and your dog.

#### Mastering the Recall Command

The recall command is key for off-leash training. A good recall keeps your dog safe and you calm. Here are some tips:

- Start in a quiet place
- Use tasty treats to motivate
- Train in short, regular sessions
- Always praise them for quick responses

"A perfect recall is the difference between a controlled and an unpredictable dog" — Professional Dog Trainers Association

### Establishing Reliable 'Stay' and 'Leave It'

'Stay' and 'Leave It' are vital for leash-free training. They help control your dog in risky situations.

| Command | Purpose                  | Training Difficulty |
|---------|--------------------------|---------------------|
| 'Stay'  | Prevents dog from moving | Moderate            |

'Leave It'

### Stops interaction with potential hazards

Advanced

#### **Developing Distance Control**

Developing distance control in dogs is an essential skill that enhances both their training and your relationship with them. It involves teaching your dog to remain at a certain distance from you while maintaining focus and responding to commands.

This skill can be incredibly useful in various situations, from outdoor activities to obedience training. To successfully train my dog to be independent, I must instill confidence and trustworthiness in them, allowing them the freedom to make choices while still adhering to commands.

The first step in developing distance control is introducing the concept of distance gradually. Start with short distances, using a familiar environment where your dog feels comfortable. Utilize positive reinforcement techniques such as treats or praise to reward your dog when they maintain the desired distance.

It's essential to remain patient and consistent during this process, as each dog learns at their own pace. Incrementally increase the distance over time, ensuring that your dog stays focused and responsive, which builds their self-reliance without compromising their connection with you.

To reinforce distance control, incorporate various exercises that encourage your dog to practice this skill in diverse environments. For instance, try practicing recall from a distance or send your dog to their designated spot and ask them to stay while you move away.

These exercises will not only strengthen their distance control but also foster independence. As your dog becomes more

adept at maintaining distance, you'll notice their ability to make proper decisions in various contexts, leading to a more trusting and mutually respectful relationship.

Lastly, remember that developing distance control is an ongoing journey. Regular practice and training sessions can help solidify your dog's understanding of commands while allowing them to thrive as independent companions.

As you continue to train my dog to be independent, you'll find that the bond you create from this training will make your dog more reliable and responsive, ultimately enhancing your shared experiences together.

Mastering distance control is the top goal of off-leash training. Gradually increase the distance while keeping clear communication. Begin with small distances and increase the challenge.

With time and effort, your dog will become confident and independent. They will respond well to your commands.

# The Journey to a Reliable Off-Leash Dog



Turning your dog into a reliable off-leash pet takes time and effort. It's not something that happens quickly. Instead, it's a journey of building trust and skills.

Every dog starts with learning the basics of training. We suggest breaking this down into stages. This helps build confidence and better communication between you and your dog.

- Start with foundational obedience skills
- Practice in controlled, low-distraction environments
- Gradually increase training complexity
- Reward consistent positive behaviours

The secret to off-leash training is a predictable and supportive learning space. Consistency is your most powerful training tool.

| Training Stage            | Primary Focus                   | Duration   |
|---------------------------|---------------------------------|------------|
| Initial Foundation        | Basic commands                  | 4-6 weeks  |
| Intermediate Progress     | Distraction management          | 6-8 weeks  |
| Advanced Off-Leash Skills | Complex environment<br>training | 8-12 weeks |

Your dedication to making your dog reliable off-leash will change your bond. It brings freedom and understanding to your relationship. Remember, every dog is different. So, be patient and give them the attention they need.

# Building Trust Through Progressive Training Techniques

Creating a trustworthy pet needs patience, understanding, and smart training. It's not just about basic commands. It's about building a strong, lasting bond to train my dog to be independent and aware.

Trust is key for off-leash training success. Dogs feel secure and know their limits. Our training builds a strong, positive bond between you and your dog.

#### Positive Reinforcement Methods

Positive reinforcement is the best way to build trust. It involves:

- Rewarding good behaviour right away
- Using high-value treats and praise
- Creating a consistent feedback system
- Avoiding punishment-based training

### **Boundary Training Exercises**

A well-trained pup knows and respects invisible boundaries. These exercises teach self-control and spatial awareness. Key techniques include:

- 1. Defining clear personal space limits
- 2. Teaching 'stay' and 'wait' commands
- 3. Gradually increasing distance during training

### **Distraction Management Skills**

Real-world training means staying focused despite distractions. We'll teach you to keep your dog's attention, even in busy places. Consistent practice is the key to success.

The most powerful training tool is not a treat or a clicker — it's the bond of trust between you and your dog.

# **Environmental Awareness and Safety Protocols**

Training a **dependable companion** means knowing about the environment and risks. Dogs are curious, so it's key to keep them safe when off-leash.

When getting your dog ready for off-leash fun, remember these safety tips:

- Assess terrain complexity
- Identify potential wildlife interactions
- Recognise environmental hazards
- Understand local wildlife behaviour

Different places have different challenges. Urban areas need different skills than rural ones. Your dog should learn to handle various terrains safely and confidently.

| <b>Environment Type</b> | <b>Key Safety Considerations</b> | Training Focus   |
|-------------------------|----------------------------------|------------------|
| Urban Areas             | Traffic awareness                | Impulse control  |
| Rural Landscapes        | Wildlife interactions            | Recall precision |
| Beach/Coastal           | Water safety                     | Distance control |

Teaching your dog about the environment makes them a reliable friend. They can explore safely and keep a strong bond with you.

# Advanced Off-Leash Training Strategies

To improve your dog's off-leash skills, you need advanced techniques. These methods turn basic obedience into top-notch reliability. Our approach focuses on complex strategies that keep your dog safe and responsive.

Professional trainers know off-leash training needs precision and patience. They use advanced strategies for smooth offleash control in various settings.

#### **Emergency Stop Commands**

An emergency stop command is crucial for your dog's safety. It acts as a quick pause, preventing accidents or dangerous situations.

- •Use a distinct, sharp vocal cue like "Stop!" or "Freeze!"
- Practice the command in controlled environments
- Reward instantaneous and complete cessation of movement

### Long-Distance Recall Techniques

Building a reliable recall over long distances needs careful training. Begin with short distances and gradually increase the challenge.

| Training Stage   | Distance     | Difficulty Level |
|------------------|--------------|------------------|
| Initial Training | 5-10 metres  | Low              |
| Intermediate     | 20-30 metres | Medium           |
| Advanced         | 50+ metres   | High             |

### Managing Multiple Dogs Off-Leash

Working with multiple dogs requires clear communication. Your

leadership must be clear and consistent for all dogs.

- Train dogs individually before group sessions
- Use distinct recall signals for each dog
- Maintain individual reward systems

Learning these advanced strategies takes time and professional help. With consistent practice and positive feedback, your dog's off-leash skills will improve greatly.

# Common Challenges and Solutions in Off-Leash Training



Training a dog to be obedient off-leash can be tough. It tests the dedication of dog owners. Knowing these challenges is key to keeping your dog well-trained off-leash.

Dogs face certain behavioural hurdles in off-leash training. They need specific strategies to overcome these:

- Selective hearing when distractions are present
- Uncontrolled prey drive

- Excessive excitement in stimulating environments
- Inconsistent recall responses

Our method is to find the root of these challenges. *Persistent training and patience* are essential for a reliable off-leash dog.

| Challenge         | Potential Solution   |  |
|-------------------|--|--|
| Selective Hearing | Incremental distraction training with high-<br>value rewards |  |
| Prey Drive        | Structured focus exercises and impulse control techniques    |  |
| 0verstimulation   | Gradual exposure to varied environments                      |  |

Professional trainers suggest breaking down complex behaviours into smaller parts. By knowing your dog's triggers and what motivates them, you can create a training plan. This plan will tackle specific challenges.

Remember, every setback is an opportunity for growth in your dog's training journey.

# Maintaining Consistency in Different Environments

Training a reliable off-leash dog needs commitment and smart practice in many places. Dogs learn best when they can apply what they've learned in different spots. Our aim is to help you train your dog to be independent and always listen.

Here are some important tips for a dependable off-leash dog:

- Gradually introduce new training places
- Practice commands in more challenging spots
- Use positive reinforcement
- Manage distractions carefully

Start with places your dog knows well and then move to busier areas. Begin in a quiet garden, then go to local parks. Each new place has its own challenges that test your dog's training and independence.

Consistency is the key to successful off-leash training. Your dog must know that commands are the same everywhere. Keep the same tone, expectations, and rewards, whether in a busy city park or a quiet countryside trail.

The key to a truly independent dog is creating a communication system that transcends environmental changes.

Remember, patience and consistent practice will make your dog a confident, trustworthy off-leash partner. They will always respond well, no matter the situation.

# Professional Training Support with ActiveK9s

Creating a **trustworthy pet** needs expert help. At ActiveK9s, we know how tough it can be to train a well-behaved dog. Our special method turns tough training times into strong bonds between dogs and their owners.



Dog training is more than just teaching commands. It's about making a strong bond with your dog. Our support helps you build trust and get your dog to listen off-leash.

#### Meet Trainer Malcolm

Malcolm has years of experience in dog behaviour. He helps owners turn their dogs into confident, obedient friends.

- Specialised in force-free training techniques
- Expert in off-leash reliability
- Personalised training programmes

#### **Our Training Programmes**

ActiveK9s offers detailed training plans for your dog's needs. Whether you're facing recall issues or want off-leash skills, we have a programme for you.

| Programme          | Focus Area                | Duration |
|--------------------|---------------------------|----------|
| Foundations Course | Basic Obedience           | 4 weeks  |
| Advanced Off-Leash | Recall & Distance Control | 6 weeks  |

Behaviour Modification | Complex Training Challenges | 8 weeks

Want to begin your training journey? Call Malcolm at 089-4120124 to see how we can help you create an amazing dog.

# Real-Life Success Stories and Case Studies

Training a **dependable companion** needs dedication, patience, and the right method. We've seen amazing changes that show the strength of positive dog training.

Max, a reactive Border Collie, was once hard to control offleash. But with the right training, he now walks calmly in busy parks. His story proves even tough dogs can learn to trust their owners.

- Breakthrough training techniques
- Building confidence through positive reinforcement
- Developing reliable off-leash skills

Sarah's Labrador, Luna, was once timid and anxious. Now, she's a confident dog who loves off-leash adventures. The secret was tailoring training to her needs.

Every dog has the potential to become a well-trained, trustworthy companion with the right guidance.

These stories show off-leash training is about building trust, not being perfect. Every small win helps create a strong bond between dog and handler.

# Tools and Equipment for Successful Off-Leash Training

Teaching your dog to obey off-leash needs more than just patience and skill. The right tools can greatly improve your

training. They can change how you train your dog.

For off-leash training, you'll need some key equipment. These tools can really help you succeed:

- Long Lines: Great for practicing recall while keeping your dog safe
- GPS Trackers: Add extra security during training
- Treat Pouches: Allow quick rewards for good behaviour
- Training Whistles: Help you communicate from a distance

Experts say good equipment is crucial for your training goals. A strong long line lets you practice recall safely. Treat pouches make rewarding good behaviour easy.

GPS trackers are now key for off-leash training. They let you keep an eye on your dog's location. Interactive toys also help with distractions, teaching your dog to focus.

Remember, equipment is a tool, not a substitute for consistent training and building trust with your dog.

Use these tools wisely in your training routine. Tailor your approach to fit your dog's learning style and personality.

#### Conclusion

Training a reliable off-leash dog is a journey that needs dedication, patience, and practice. We've looked at ways to build a strong bond and clear communication with your dog. By using these training methods, you'll lay a solid foundation of trust and understanding.

The path to a reliable off-leash dog is about making progress, not being perfect. Each training session moves you closer to a dog that listens well, even in tough situations. Remember, every dog is different, and using positive reinforcement is crucial for success.

Experts at ActiveK9s suggest keeping learning and getting help when you need it. The skills you learn will help you build a strong, respectful bond with your dog. A reliable off-leash dog comes from consistent training, clear communication, and patience.

Your main goal is more than just off-leash freedom. It's about creating a deep connection where your dog understands and follows your guidance. Stay committed, stay positive, and enjoy the journey of making a dependable, confident dog.

### **FAQ**

### ow long does it take to train a dog to be reliable off-leash?

Training a dog to be off-leash can take 6 to 12 months. This depends on the dog's breed, age, and training history. Some dogs learn faster, while others need more time and patience.

### What are the most important commands for off-leash training?

Key commands for off-leash training are:- Recall (Come): Essential for safety- Stay: Controls the dog's movement- Leave It: Stops the dog from exploring dangerous objects- Emergency Stop: Crucial for avoiding accidents

# Is every dog suitable for off-leash training?

Not all dogs are good for off-leash training. Factors include:- Breed characteristics- Temperament- Prey drive-Basic obedience- Socialisation and impulse controlSome dogs may not be reliable off-leash and need other ways to be managed.

# What are the biggest risks of off-leash training?

Risks include: - Dogs running away - Encounters with wildlife or other animals - Traffic safety - Legal issues in areas with leash laws - Conflicts with other dogs or peopleProper training and management can reduce these risks.

### How do I know if my dog is ready for offleash training?

Signs of readiness include: - Consistent obedience - Reliable recall in controlled areas - Good impulse control - Low-to-moderate prey drive - Calm in distracting situations A professional trainer can assess your dog's readiness.

### What equipment is recommended for off-leash training?

Recommended gear includes:- Long training lead (5-10 metres)-High-value treats- Treat pouch- GPS tracking collar (for safety)- Long-range training whistle- Lightweight, comfortable harnessThese tools help with training and safety.

### Can older dogs learn off-leash skills?

Older dogs can learn off-leash skills with patience and consistent training. Positive reinforcement and a tailored approach are key. Understanding their physical limitations is also important. Training may take longer, but many older dogs can learn.