
Unleash Your Welmarner's Potential with Expert Dog Training

Owning a spirited, intelligent breed like the Weimaraner demands more than casual attention. These athletic companions thrive when their energy is channelled through **structured routines** and *purposeful engagement*. Without proper direction, their enthusiasm can lead to frustration – for both owner and pet.



Starting early is critical. Puppies as young as five weeks old benefit from foundational lessons that shape lifelong behaviour. Reward-based methods, such as treats or clicker techniques, build trust while reinforcing desired actions. Short daily sessions – adjusted for age and focus – yield better results than sporadic, lengthy drills.

For owners in Clonmel and surrounding Tipperary areas, **activk9s** offers tailored solutions. Trainer Malcolm combines

1-2-1 home sessions with practical walk-based coaching, addressing issues like lead-pulling or socialisation challenges. His approach ensures both canine and handler develop skills harmoniously.

Key Takeaways

- Begin foundational lessons during puppyhood to prevent behavioural issues
- Use reward-based reinforcement for faster, stress-free learning
- Prioritise short daily sessions over irregular intensive training
- Combine physical exercise with mental stimulation for optimal focus
- Seek professional support for persistent challenges like separation anxiety
- Socialise your companion early with diverse environments and people

Introducing Welmarner Dog Training in Clonmel County Tipperary

In Clonmel County Tipperary, transforming spirited canines into focused partners requires more than generic methods. **activk9s** delivers custom solutions shaped by years of regional experience. Trainer Malcolm's hands-on approach addresses the unique needs of high-energy breeds through targeted engagement.

Proven Methods for Discerning Owners

Malcolm's programmes blend practical walk coaching with homebased sessions, prioritising real-world obedience. His expertise with *sensitive breeds* ensures commands like "sit" and "heel" become second nature. Regular rewards and clear communication build attention spans while strengthening trust between handler and companion.


Your Local Training Resource

Residents benefit from flexible scheduling across Tipperary's parks and urban spaces. Consistency is key — Malcolm equips owners with strategies for reinforcing lessons at home. For immediate guidance, contact **089-4120124** to discuss tailored plans.

Every session focuses on creating positive interactions between pets, trainers, and local communities. Structured challenges paired with mental stimulation prevent boredom, channeling natural enthusiasm into productive learning. This approach turns daily walks into opportunities for growth, ensuring both handler and companion thrive.

Essential Training Commands and Techniques

Mastering core obedience skills transforms daily interactions with your energetic companion. For **Weimaraners**, structured learning channels their natural drive into reliable responses. Consistency and clarity prove vital – ambiguous signals or irregular practice hinder progress.



Teaching Basic Commands: Sit, Stay, and Heel

Begin with "sit" by holding a treat near your companion's nose, then slowly raise it upwards. As their head tilts back, their hindquarters naturally lower. Immediately say "sit", reward, and repeat. For "stay", start with your *Weimaraner* seated, then step back while holding your palm out. Gradually increase distance over multiple sessions.

Using Positive Reinforcement with Treats, Praise, and Clicker Training

High-value rewards like chicken pieces work best. Pair treats with verbal praise – "good sit!" – to build dual reinforcement. Clickers mark precise moments of success: click when paws touch the ground during "heel", then treat. **activk9s** in Clonmel County Tipperary recommends rotating rewards to sustain interest during repetitive *activity*.

Command	Technique	Reward Timing
---------	-----------	---------------

Sit	Lure upwards with treat	Immediately after hindquarters lower
Stay	Open palm signal + step back	After 2-second hold
Heel	Treat guidance at knee level	Every 3-4 aligned steps

Establishing Consistent Boundaries and Routine

Practice commands at the *door* before walks to reinforce impulse control. Use identical phrases like "wait" instead of mixing "hold on" or "not yet". Trainer Malcolm from **activk9s** advises 10-minute sessions twice daily – longer drills risk boredom. Always end on success, even if revisiting simpler tasks.

Creating a Fun and Engaging Training Environment

Transforming routine drills into enjoyable experiences strengthens your bond while achieving results. A dynamic approach keeps your companion mentally sharp and physically active, turning lessons into adventures rather than chores. The key lies in blending structure with creativity – think obstacle courses in the garden or treat puzzles during indoor sessions.

Incorporating Agility, Interactive Toys and Reward Systems

Agility exercises like weave poles or low jumps channel energy constructively. These activities improve coordination while reinforcing obedience – a **win-win** for high-drive companions. Rotate interactive toys weekly to sustain interest; puzzle

feeders that dispense treats work particularly well during
"down-stay" practice.

Reward systems thrive on variety. Alternate between verbal **praise**, small treats, and brief play breaks. For leash training, use a sturdy 2-metre lead that allows freedom without compromising control. This **method** prevents common *problems* like tangling or sudden lunging.


Planning Regular Training Sessions at Home

Consistency matters more than duration. Dedicate two 10-minute slots daily – perhaps before walks and meals. Designate a safe indoor area with non-slip mats and outdoor spaces free from distractions. Clear **boundaries** help your pet understand where focused work happens.

Involve family members using identical commands to avoid confusion. A well-fitted harness and retractable **leash** prove invaluable for practising recall in enclosed gardens. Remember: sessions should feel like collaborative games, not military drills. When both parties enjoy the process, skills develop naturally through positive reinforcement.

Advanced Training Insights for Weimaraners

Elevating your companion's skills requires strategic approaches that address both mental and physical needs. Highdrive breeds flourish when challenges align with their natural instincts, creating a partnership built on mutual understanding rather than forced compliance.



Addressing Behavioural Challenges and Aggression

Unwanted behaviours often stem from misdirected energy. The **method** involves identifying triggers through controlled exposure. For resource guarding, practise swapping low-value items for higher rewards during feeding **sessions**. This *step-by-step* approach builds trust while discouraging possessive tendencies.

Preventing Separation Anxiety through Socialisation

Early exposure to varied environments reduces stress during alone time. Start with brief departures, pairing your exit with engaging **activities** like treat-dispensing toys. Gradually increase duration while maintaining calm greetings. activk9s recommends incorporating soundboards – devices that let pets communicate needs like "play" or "outside" – to enhance emotional balance.

Adapting Training Methods to Energy and Exercise Needs

Match session intensity to your companion's daily rhythm. After vigorous exercise, focus on calm **tricks** like "place" commands. Use high-protein **food** to sustain stamina during agility drills. Rotate between scent work, retrieval games, and obedience **activities** to prevent boredom.

Consistency remains paramount. activk9s tailors programmes using three core principles: structured routines, reward variety, and energy-aware scheduling. This holistic **method** fosters a harmonious **life** for both handler and companion, turning potential challenges into opportunities for growth.

Conclusion

Building a fulfilling partnership with your energetic companion starts with **informed**, **consistent efforts**. Mastering core commands like "sit" and "heel" through reward-based methods creates lasting behavioural foundations. Early socialisation and structured routines prevent common challenges, turning potential issues into opportunities for growth.

Local expertise makes all the difference. activk9s' tailored approach in Clonmel County Tipperary addresses specific needs through practical walk coaching and home sessions. Trainer Malcolm's insights help owners transform daily interactions – whether tackling lead-pulling or refining advanced skills.

Take **action** today by implementing these strategies. Start with short daily drills using high-value rewards. If facing persistent issues, contact 089-4120124 for personalised **advice**. Remember: even a small *bit* of early intervention fosters lifelong harmony between you and your companion.

Stay proactive in seeking information as your pet's needs

evolve. Adapt techniques to their energy levels and life stages. With commitment and expert guidance, you'll cultivate obedience that enhances every shared adventure.

FAQ

What's the best age to start training a weimaraner?

Begin as early as 8–10 weeks old. Puppies absorb information quickly, and early lessons in obedience and boundaries prevent future behavioural issues. Focus on short, positive sessions to build trust and engagement.

How do I handle a stubborn weimaraner during sessions?

Use high-value rewards like chicken or cheese to motivate them. Keep sessions dynamic, incorporating games or agility exercises to match their energy. Consistency with commands and patience are key-avoid frustration, as they'll mirror your mood.

Can I train my weimaraner without professional help?

Basic obedience like sit, stay, and heel can be taught at home using positive reinforcement. For complex issues like aggression or anxiety, consider expert guidance. Local trainers like Malcolm at activk9s offer tailored solutions for challenging behaviours.

How much daily exercise does a weimaraner need?

Aim for 90-120 minutes of activity split between walks, play,

and mental challenges. Incorporate fetch, scent games, or agility drills to burn energy. Insufficient exercise often leads to destructive habits like chewing or digging.

What's the fastest way to stop leashpulling?

Stop moving immediately when tension occurs. Wait until the lead slackens, then reward with praise or a treat. Repeat consistently during walks—pair this with "heel" commands to reinforce loose-leash behaviour over time.

Are clickers effective for weimaraners?

Yes, clicker training works well for marking desired actions instantly. Pair the click with treats to create clear communication. This method is particularly useful for teaching tricks or refining advanced obedience skills.

How do I prevent separation anxiety in my dog?

Gradually increase alone time, starting with 5–10 minute intervals. Provide puzzle toys or long-lasting chews to distract them. Avoid emotional farewells-keep departures and arrivals calm to reduce dependency on your presence.

Should I use food rewards for every command?

Phase out treats gradually once commands are mastered. Transition to intermittent rewards paired with verbal praise or play. This maintains motivation while preventing overreliance on food incentives.

Source Links

- How to Train a Weimaraner: 11 Steps (with Pictures) wikiHow Pet – <u>https://www.wikihow.pet/Train-a-Weimaraner</u>
- No title found https://www.akc.org/expert-advice/dog-breeding/life-with
 -weimaraners-tips-from-a-breeder/
- Weimaraner Dog Training Home Visits in Greater Manchester – <u>https://www.manchesterdogschool.co.uk/weimaraner-trainin</u> g/
- No title found https://www.akc.org/expert-advice/training/teach-your-pu ppy-these-5-basic-commands/
- Dog Training Games Make Puppy Training Fun Weimaraner Puppies – <u>https://www.weimaraner-puppies.com/weimaraner-puppy/dog-training-games/</u>
- 12 Secrets for Teaching a Weimaraner Puppy Obedience https://iheartdogs.com/12-secrets-for-teaching-a-weimara ner-puppy-obedience/
- How to Train a Weimaraner: 10 Expert Tips & Common Mistakes – Dogster – <u>https://www.dogster.com/dog-training/how-to-train-a-weim</u> <u>araner</u>
- Training Weimaraners: Guide and Tips WeimLife https://www.weimlife.org/training-weimaraners-guide-andtips
- No title found https://www.akc.org/expert-advice/training/soundboard-tr ained-dogs/
- Finding, Selecting, Raising, Training, Feeding, Socializing, and Loving Your New Weimaraner Puppy : Richie, Vanessa: Amazon.com.be: Books – https://www.amazon.com.be/-/en/Vanessa-Richie/dp/1954288 794

- Life with Weimaraners | Barrett Weimaraners https://www.barrettweimaraners.com/life-with-weimaraners
 ∠
- Weimaraner Puppy Training: The Surprising Truth About When to Start – <u>https://iheartdogs.com/weimaraner-puppy-training-the-sur</u> prising-truth-about-when-to-start/

Rottweiler Training: Unleash Your Pup's Potential

Are you ready to transform your powerful Rottweiler into a perfectly trained companion? This isn't just about commands—it's about building a lifelong bond. Rottweiler puppy training is more than just teaching tricks; it's about creating a deep connection.

Rottweilers are remarkable dogs with incredible potential. Our comprehensive training approach focuses on their unique temperament. We aim to channel their intelligence and foster a harmonious relationship between you and your furry friend.

In Ireland, we understand that these magnificent dogs need specialised training techniques. **Rothweiler training** is an art form that requires patience, consistency, and a deep understanding of the breed's inherent characteristics.

Whether you're a first-time Rottweiler owner or an experienced handler, this guide offers expert insights. You'll learn effective rottweiler puppy training strategies that work.

Key Takeaways

- Understand the unique characteristics of Rottweilers
- Learn specialised training techniques
- Build trust and respect with your dog
- Develop consistent training approaches
- Recognise the importance of early socialisation

Understanding Your Rottweiler Training Heritage and Temperament

Exploring the history of Rottweilers uncovers a captivating narrative of evolution and legacy. These dogs, with their powerful build, carry a rich heritage. This heritage influences their character, making **Rothweiler training** both demanding and fulfilling.

Ancient Roman Origins

The Rottweiler's history traces back to the Roman legions, where they were used as strong cattle drivers. These dogs, with their intelligence and strength, accompanied Roman soldiers across Europe. Their main tasks were herding and guarding livestock, skills still vital in modern rottweiler training.

Modern Working Dog Characteristics

Today, Rottweilers retain their ancestral work ethic. Their physical and mental prowess makes them outstanding working dogs. They excel in various roles, including:

- Police and military service
- Search and rescue operations
- Disability assistance
- Personal protection

Natural Guardian Instincts

Rottweilers have a natural protective instinct, a trait from their historical past. Grasping these instincts is key to effective **Rothweiler training**. It enables owners to harness their dog's innate abilities positively and opions for rottweiler protection training.

Characteristic	Description
Protective Instinct	High — Will defend family and territory
Intelligence Level	Very High — Quick learners
Exercise Needs	2 hours daily recommended

By acknowledging and honouring their unique heritage, owners can forge deeper bonds with their Rottweilers. This transforms training from a mere task into a rewarding journey.

Essential Training Equipment and Setup

https://www.youtube.com/watch?v=GYT4ZDjtzZw

Starting your Rottweiler's training journey requires selecting the right equipment and setting up an ideal training space. Investing in top-notch gear is crucial for effective learning and strengthening your bond. It's the first step towards a successful training experience.

Essential Training Equipment Checklist

- Harness and Collar: The Ruffwear Front Range harness is designed for control during walks. It features foampadded strips for comfort and a chest and belly design for ease.
- Training Lead: Max and Neo Dog Gear's double handle leash is durable and versatile, perfect for Rottweiler training.

- Interactive Toys:
 - KONG Classic: This ultra-durable rubber toy has unpredictable bounce.
 - Chuckit! Ultra Ball: Ideal for extended fetch games.
- Training Treats: Milk-Bone Soft & Chewy treats are made with real chicken breast.

Creating Your Training Environment

For successful training, you need a quiet, distraction-free space. Choose a spot in your home with minimal interruptions. Consistency in your training location helps your Rottweiler puppy focus and learn better, for rottweiler leash training and general obedience.

Additional Helpful Equipment

- FURminator deShedding Tool for grooming
- Comfortable dog bed for rest periods
- Treat pouch for convenient reward delivery

Quality equipment is essential for successful **Rottweiler puppy training**. The right tools make training more efficient and enhance the learning experience for both you and your furry friend.

Starting Early: Puppy Training Foundations

Rottweiler puppy training is a critical journey that begins in the earliest weeks of your pup's life. These initial months are pivotal for establishing a strong foundation in **obedience training for Rottweilers**. This sets the stage for a wellbehaved companion.

Our expert approach recognises that Rottweiler puppies are

most receptive to learning between 6 weeks and 6 months of age. This developmental window is crucial for introducing basic commands and socialisation techniques.

Critical Development Periods

Understanding your Rottweiler's developmental stages is key to effective training. Experts recommend:

- Daily handling from birth to promote early socialisation
- Careful interactions during the first seven to eight weeks
- Exposure to various environments and stimuli

Basic Command Introduction

When introducing **obedience training for Rottweilers**, keep sessions short and engaging. We recommend:

- 1. Five-minute training sessions
- 2. Using the Push, Drop, Stick method to track progress
- 3. Aiming for 5 out of 5 correct responses

House Training Basics


Successful Rottweiler puppy training includes establishing consistent bathroom routines. Key strategies include:

- Creating a designated bathroom area by five weeks
- Crate training to support overnight bladder control
- Consistent positive reinforcement

Remember, patience and consistency are your greatest tools in raising a well-trained Rottweiler.

Rothweiler Training: Core

Principles and Methods



Rothweiler training requires a balanced approach, blending understanding, respect, and clear communication. These powerful dogs excel with intelligent training methods that utilise their natural strengths and cognitive abilities.

Effective **obedience training for Rottweilers** hinges on several key principles:

- Positive reinforcement as the primary training technique
- Consistent, short training sessions
- Understanding the breed's unique psychological needs
- Establishing clear communication channels

Our training philosophy centres on building *trust* and *mutual respect*. Rottweilers, being highly intelligent, respond best to methods that challenge their minds gently.

The key to successful Rothweiler training is understanding their psychology, not dominating their spirit.

weeks of age. Short, daily sessions of 10-15 minutes are most effective. High-value treats and enthusiastic praise motivate these intelligent canines during learning phases.

Positive reinforcement techniques excel with Rottweilers. Rewarding desired behaviours fosters a collaborative training environment, strengthening the bond between dog and owner.

- Use treats strategically
- Provide immediate positive feedback
- Maintain consistent training routines
- Adapt techniques to individual dog's personality

Remember, each Rottweiler is unique. Tailoring your obedience training approach ensures the best possible outcome for both you and your loyal companion.

Establishing Leadership and Trust

Rothweiler training focuses on building a strong, respectful bond between you and your Rottweiler. It's essential to understand pack dynamics for effective **rottweiler behaviour modification**. These powerful dogs need clear guidance and consistent leadership to thrive.

Pack Mentality Understanding

Rottweilers are naturally driven by pack instincts. They seek a structured environment with defined roles. In your home, you must establish yourself as the calm, confident leader. This approach doesn't involve aggressive tactics but rather consistent, gentle authority.

- Maintain calm and assertive energy during interactions
- Set clear boundaries from the beginning
- Use positive reinforcement techniques
- Avoid physical punishment or harsh corrections

Consistent Boundary Setting

Successful Rothweiler training relies on setting and maintaining clear rules. Rottweilers thrive in structured environments. By creating predictable routines and expectations, you'll help your dog feel secure and understand their place in the family hierarchy.

Building Mutual Respect

Rottweiler behaviour modification is most effective when based on mutual trust. Consistent training sessions, lasting 10-15 minutes and conducted several times daily, reinforce desired behaviors. Use high-value treats and enthusiastic verbal praise to encourage positive interactions.

Remember, leadership is about guidance, not dominance. Your Rottweiler should view you as a reliable, trustworthy companion.

Professional training support is invaluable during critical development periods. It helps navigate the nuanced path of establishing leadership with your intelligent and loyal Rottweiler.

Socialisation Techniques for Rottweilers

Rottweiler socialisation techniques are vital for raising a confident and well-adjusted pet. The critical period for socialisation is between 8 and 16 weeks. This is a key time for positive experiences and learning.

Effective rottweiler puppy training starts with understanding the importance of controlled social interactions. Our method involves creating positive, structured environments for healthy development.

- Introduce puppies to diverse people and environments
- Use positive reinforcement with treats and praise
- Conduct supervised puppy class interactions
- Practice gradual exposure to different sounds and textures

Controlled puppy classes are a great way for Rottweilers to safely interact with other dogs. Brief, supervised meetings in neutral territories can significantly enhance social skills and confidence.

Socialisation Stage	Key Objectives	Recommended Techniques
8-12 Weeks	Initial Social Exposure	Gentle introductions, treat rewards
12-16 Weeks	Diverse Environment Exposure	Varied sound/texture experiences
4-6 Months	Reinforcing Social Skills	Structured group interactions

Desensitisation techniques help Rottweilers manage fearinducing stimuli by gradually increasing exposure intensity. Remember, a single negative experience can significantly impact their social development.

Consistent, positive interactions are the cornerstone of successful Rottweiler socialisation.

By implementing these rottweiler socialisation techniques, you'll support your puppy's journey towards becoming a confident, well-adjusted adult dog. They will be ready to engage positively with the world.

Advanced Obedience Training

Advancing your Rottweiler's obedience training demands

dedication, patience, and a strategic approach. These intelligent dogs excel in mental challenges and structured learning environments. With the right obedience training, your powerful companion can become a disciplined and responsive partner.

Rottweiler recall training is essential as your dog moves beyond basic commands. Our professional training methods aim to develop reliable off-leash skills. This ensures your dog's safety and your peace of mind.

Complex Commands Mastery

Advanced training introduces sophisticated commands that challenge your Rottweiler's cognitive abilities. These skills include:

- Multi-step directional commands
- Precision positioning
- Silent hand signal responses
- Extended duration stays

Distance Control Techniques

Distance control is a critical aspect of advanced obedience training for Rottweilers. We use proven methods to keep your dog focused and responsive, even at significant distances.

Off-Leash Reliability

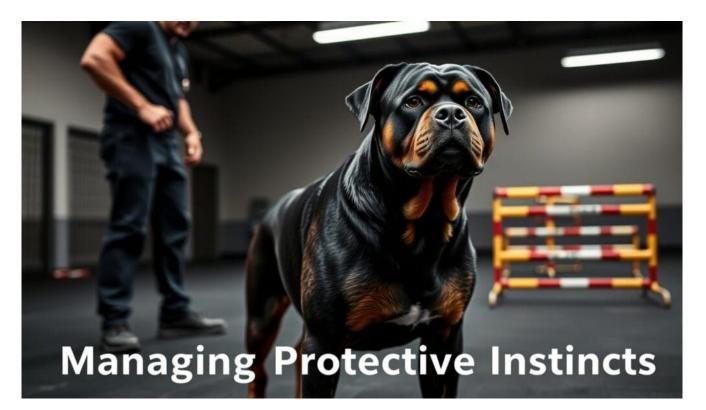
Achieving off-leash reliability requires consistent practice and trust-building. Our training focuses on:

- 1. Gradual distraction introduction
- 2. Reinforcement of recall commands
- 3. Positive reward systems
- 4. Controlled environment practice

Remember, every Rottweiler is unique. Patience and consistent

training are essential for developing exceptional obedience skills.

Managing Protective Instincts



Rottweilers have remarkable protective instincts that need careful management through structured training. These dogs naturally develop strong guardian behaviours. This can be both beneficial and challenging for owners.

It's essential to understand the difference between watchfulness and aggression in Rottweilers. Our method aims to channel these instincts positively. This way, your Rottweiler becomes a reliable companion, not a threat.

- Recognise natural protective behaviours
- Distinguish between genuine threats and normal interactions
- Develop controlled response mechanisms
- Establish clear communication boundaries

Early socialisation is key in managing your Rottweiler's protective instincts. By exposing your dog to various

environments and experiences during their critical development, you can reduce aggressive tendencies.

A well-trained Rottweiler should be a deterrent to threats, not a danger to innocent bystanders.

Professional training uses positive reinforcement and consistent commands. This method helps your Rottweiler learn to differentiate between real dangers and everyday situations. It creates a balanced and controlled guardian dog.

Remember, successful protection training requires patience, understanding, and a commitment to ongoing education and practice.

Exercise and Mental Stimulation Requirements

Rottweilers are powerful, energetic dogs that demand comprehensive physical and mental engagement. Our Rothweiler training approach recognises that these magnificent canines require structured exercise and stimulation to maintain optimal health and prevent problematic behaviours.

Understanding your Rottweiler's exercise needs is crucial for successful **rottweiler behaviour modification**. These robust dogs typically require 1-2 hours of daily physical activity to stay fit and mentally balanced.

Physical Exercise Needs

Rottweilers grow to impressive sizes, ranging from 56-69 cm in height and weighing between 35-60 kg. Their substantial build demands consistent, varied exercise routines:

- Two substantial walks daily
- Structured play sessions

- Strength-building activities
- Interactive games that challenge both body and mind

Mental Enrichment Activities

Intelligent and driven, Rottweilers require mental stimulation to prevent boredom. Our training strategies include:

- 1. Puzzle toys that challenge problem-solving skills
- 2. Scent work and tracking exercises
- 3. Obedience training integrated with play
- 4. Short, engaging training sessions


Structured Play Sessions

Effective Rothweiler training incorporates play that simultaneously exercises and educates. We recommend activities that:

- Reinforce training commands
- Build trust between dog and owner
- Provide physical and mental challenges
- Prevent potential behavioural issues

Remember, a well-exercised Rottweiler is typically a wellbehaved companion. By investing time in comprehensive physical and mental stimulation, you'll develop a stronger, more balanced relationship with your remarkable dog.

Behaviour Modification Strategies



Understanding rottweiler behaviour modification is key to a harmonious relationship with your powerful companion. Dogs that receive positive reward-based training show a 75% improvement in behavioural issues. This makes consistent training essential for managing potential challenges.

Effective **rottweiler aggression control** starts with identifying the root causes of problematic behaviours. Research shows that many behavioural issues come from:

- Lack of mental stimulation
- Insufficient exercise
- Inconsistent training approaches
- Unintentional reinforcement of negative behaviours

Our approach to behaviour modification centres on positive reinforcement techniques. About 55% of dog owners unintentionally reward bad behaviours by giving attention during misbehaviour. We suggest a structured training strategy that redirects and rewards desired actions.

Key strategies for successful rottweiler behaviour modification include:

- 1. Consistent command training
- 2. Positive reinforcement techniques
- 3. Regular exercise and mental stimulation
- 4. Gradual desensitisation to triggers

Patience is the cornerstone of effective behaviour modification. Change takes time, but with dedication, you can transform challenging behaviours.

Statistics reveal that consistent training can reduce unwanted behaviours by up to 50%. By understanding your Rottweiler's unique needs and implementing targeted behaviour modification strategies, you'll create a well-adjusted, confident companion.

Professional Training Support in Ireland

Securing the right support for Rothweiler training can significantly enhance your Rottweiler's learning experience. Professional obedience training for Rottweilers necessitates a deep understanding of the breed's distinct traits.

Activk9s dog training delivers comprehensive training solutions, crafted with Rottweiler owners in Ireland in mind. With a proven track record in professional dog training, they offer bespoke programmes. These are designed to meet the specific needs of this extraordinary breed.

Meet Trainer Malcolm

Malcolm is a standout figure in Rottweiler training, with a wealth of experience. His approach is focused on:

- Personalised training strategies
- Understanding Rottweiler temperament
- Developing strong owner-dog relationships

Activk9s Training Programme Details

Their training programme is a valuable resource for Rottweiler owners, offering comprehensive support:

Programme Feature	Details
Training Coverage	Nationwide across Ireland
Age Range	Puppies 8 weeks to 14 months
Session Availability	Monday to Sunday, 9:00 AM - 8:00 PM
Special Offer	75% discount on first training materials

Ready to begin your Rottweiler's training journey? Contact Malcolm directly at 089-4120124 to explore how professional training can foster a well-behaved, confident companion.

Common Training Challenges and Solutions

Training a Rottweiler comes with its own set of challenges. It requires patience, consistency, and a deep understanding of their nature. To modify their behaviour, a strategic approach is essential, considering their powerful physique and strong will.

The main obstacles in training Rottweilers often arise from their protective instincts and natural guardian traits. To control aggression, it's vital to grasp the breed's inherent characteristics. Then, implement specific training methods tailored to their needs.

- Managing stubborn behaviour through consistent leadership
- Addressing overprotective tendencies
- Controlling high-energy responses
- Redirecting intense guarding instincts

Our training method employs positive reinforcement to harness

their natural strengths. We suggest:

- 1. Early socialisation to reduce aggressive responses
- 2. Structured training sessions
- 3. Reward-based learning techniques
- 4. Professional guidance when needed

It's essential to understand your Rottweiler's psychological needs. *Patience and consistent training* can turn potential challenges into opportunities for a strong, trusting bond.

Effective training is about communication, not confrontation.

Challenge	Solution Strategy
Territorial Behaviour	Structured socialisation and boundary training
Excessive Barking	Positive reinforcement and command redirection
Leash Pulling	Loose-lead walking techniques

Ongoing Training and Development

Rothweiler training is a lifelong journey that continues well beyond initial obedience training for rottweilers. As your canine companion matures, their learning potential remains strong and vibrant. Maintaining mental stimulation and consistent training becomes crucial for their overall development and happiness.

Our approach to ongoing training focuses on several key strategies:

- Continual mental challenges
- Regular skill reinforcement
- Age-appropriate activities
- Adaptive training techniques

Intelligent breeds like Rottweilers require consistent engagement to prevent boredom and maintain their remarkable cognitive abilities. *Structured training sessions* become increasingly sophisticated as your dog grows, introducing more complex commands and nuanced behavioural expectations.

Consider implementing these advanced training methods:

- 1. Advanced obedience drills
- 2. Scent work challenges
- 3. Agility training
- 4. Interactive puzzle activities

Age	Range	Training Focus	Recommended Activities
1-2	years	Advanced Commands	Distance control, off-leash reliability
2-4	years	Refinement	Complex task learning, specialised skills
4+ <u>y</u>	years	Maintenance	Cognitive stimulation, gentle challenges

Remember that your Rottweiler's desire to learn never diminishes. By providing consistent, engaging training experiences, you'll strengthen your bond and ensure a welladjusted, mentally sharp companion throughout their life.

Conclusion

Rottweiler puppy training is a journey filled with dedication, patience, and understanding. The best time to begin training is between 6 weeks and 6 months. This period is crucial for developing a well-adjusted companion. It's important to remember that these intelligent dogs learn best through consistent, positive reinforcement.

Our comprehensive guide has given you the tools to raise a confident, obedient Rottweiler. Early socialisation and structured training sessions are key. By dedicating just 10-20

minutes daily, you can turn your energetic puppy into a disciplined, loving family member. They will understand boundaries and respond to commands effectively.

The success of rottweiler puppy training hinges on building a strong bond. This bond is based on mutual respect and trust. Professional trainers suggest that experienced handlers provide structured guidance and consistent leadership. View each training moment as a chance to strengthen your bond and unlock your Rottweiler's incredible potential.

With the right commitment and approach, your Rottweiler will become more than just a pet. They will be a loyal, protective companion who brings joy and security to your Irish home. Your training journey begins now. Approach it with enthusiasm and patience.

FAQ

At what age should I start training my Rottweiler puppy?

Begin training your Rottweiler puppy at 8 weeks old. This period is critical for laying down the groundwork in obedience and socialisation. Use positive reinforcement and keep training sessions brief, engaging, and enjoyable.

How long does it take to train a Rottweiler?

Training a Rottweiler is a continuous process. Basic obedience can be achieved in 4-6 months. Yet, ongoing training and mental stimulation are vital for their entire life. Consistency, patience, and positive reinforcement are essential for a well-behaved Rottweiler.

Are Rottweilers difficult to train?

Rottweilers are intelligent and eager to please, making them highly trainable. They can, though, be stubborn and need a firm, consistent approach. Positive reinforcement, clear leadership, and understanding their breed characteristics will enhance training effectiveness.

How do I handle my Rottweiler's protective instincts?

Manage your Rottweiler's protective instincts through proper socialisation and training. Teach them to differentiate between real threats and everyday situations. Use controlled exposure to various people and environments, and reinforce calm, controlled responses to potential triggers.

What type of training equipment do I need for my Rottweiler?

Essential training equipment includes a well-fitted harness, a sturdy lead, engaging toys, and treat pouches for positive reinforcement. Opt for high-quality, durable equipment that can withstand a Rottweiler's strength and supports effective training techniques.

How much exercise does a Rottweiler need?

Rottweilers need significant physical and mental stimulation. Aim for at least 1-2 hours of exercise daily, including walks, play sessions, and training activities. Combine physical exercise with mental enrichment to prevent boredom and reduce the likelihood of behavioural issues.

Can I train an adult Rottweiler?

Yes, adult Rottweilers can be trained effectively. It may require more time and patience than training a puppy, but

consistent positive reinforcement and clear communication can help modify behaviours and teach new skills at any age.

How do I prevent aggression in my Rottweiler?

Prevent aggression through early and ongoing socialisation, positive training methods, and establishing clear leadership. Expose your Rottweiler to various people, animals, and environments from a young age. Address any signs of fear or reactivity immediately and seek professional help if needed.

Source Links

- A guide for Rottweiler owners Bella+Duke <u>https://www.bellaandduke.com/dogs/expert-advice/dog-bree</u> <u>ds/rottweiler-owners-guide/</u>
- Rottweiler Dog Breed Information | Halo Collar https://www.halocollar.com/breed-guide/rottweiler/?srslt id=AfmB0ord2aB0V9v9fhb0rStb9KFm8-CrIv7MTbyCTVnrin28ZN7H8LiJ
- Owning a Rottweiler https://www.amrottclub.org/about-the-rottweiler/owning-a -rottweiler/
- Rottweiler Essentials: Care Guide for Strong, Secure Dogs – <u>https://citizenshipper.com/blog/rottweiler-essentials-ca</u> <u>re-guide-for-strong-secure-dogs/</u>
- How to Train a Rottweiler: Tips for Raising a Well-Behaved, Loyal Comp – https://petnpet.us/blogs/news/how-to-train-a-rottweilertips-for-raising-a-well-behaved-loyalcompanion?srsltid=AfmBOoos2LqMytToCwi32NkgWTysSZKrFrFVkv V4BYiw_94v5isT_q1i
- How to Train a Rottweiler to be Protective https://wagwalking.com/training/train-a-rottweiler-to-be -protective

- How to Train a Rottweiler Puppy | Complete Training Guide – https://zigzag.dog/blog/puppy-training/breed-specific/gu ide-how-to-train-rottweiler-puppy/
- No title found https://www.akc.org/expert-advice/dog-breeds/how-to-trai n-a-rottweiler-training-your-rottie-puppy/
- Guide to Rottweiler Dog Training: Building a Well-Behaved Companion – rottweilerlover.com – <u>https://rottweilerlover.com/rottweiler-dog-training/</u>
- Rottweiler 101: Owner's Guide <u>https://gratefulpaw.com/rottweiler-training</u>
- The Ultimate Guide: Training Your Rottweiler for Success
 → Puppypedia <u>https://belavous.com/how-to-train-rottweiler/?srsltid=Af</u>
 mBOorLS YLyRLJIJvGCTuCE-QKqKNb4daApKQvqCpSc2e6ZWWJHNLq
- Rottweiler Training: Building Trust and Respect for a Loyal Companion – <u>https://citizenshipper.com/blog/rottweiler-training-buil</u> <u>ding-trust-and-respect/</u>
- Is Your Rottweiler Misbehaving? Expert Training Tips Here
 <u>https://www.petzooie.com/articles/how-to-train-a-rottwei</u>

https://www.petzoole.com/articles/now-to-train-a-rottwel
ler-to-be-a-well-behaved-family-dog

- Rottweiler Training Next Level Dog Training https://nextleveldogtraining.co.uk/breeds/rottweiler-tra ining/
- Essential Rottweiler Socialization Techniques for Your
 Pet

https://www.petzooie.com/articles/essential-rottweiler-s
ocialization-techniques

- Rottweiler Training Guide How To Train A Rottweiler https://www.rottweilerhq.com/rottweiler-training-guide/
- Rottweiler Training | Obedience & Protection https://onetoonedogtrainingschool.co.uk/dog-breeds/rottw eiler-training/
- •DKV Rottweilers | Rottweiler Trainer –

https://www.rottweiler-trainer.com/

- Rottweiler Guarding Instincts Traits, Training, and Tips – <u>https://www.petzooie.com/articles/rottweiler-guarding-in</u> stincts-understanding-and-managing-your-loyal-protector
- Rottweiler Training with Confidence & Care | Mount Laurel, NJ – <u>https://www.ctodogtraining.com/unleashing-the-guardian-t</u> <u>raining-a-rottweiler-with-confidence-and-care/</u>
- Thinking of Getting a Rottweiler? A Guide to the Breed | Agria Pet Insurance – https://www.agriapet.co.uk/guides-and-advice/rottweilerbreed-care-exercise-training/
- The Ultimate Guide to Caring for a Rottweiler: Diet, Training, Health, and Grooming Tips – Love Pet Care – <u>https://lovepetcare.com/the-ultimate-guide-to-caring-for</u> <u>-a-rottweiler-diet-training-health-and-grooming-tips/</u>
- No title found https://www.akc.org/expert-advice/training/how-to-curb-u nwanted-dog-behaviors/
- Desensitisation and counter-conditioning | Dogs Trust https://www.dogstrust.org.uk/how-we-help/professionals/v et-clinics/resources/desensitisation
- Clare Dog Training | Master Dog Trainer https://claredogtraining.com/home/
- IGP | Liberty K9 Training <u>https://libertyk9.ie/igp/</u>
- Rottweiler https://www.pdsa.org.uk/pet-help-and-advice/looking-afte r-your-pet/puppies-dogs/large-dogs/rottweiler
- Obedience Training For Your Rottweiler | RottweilerHQ.com – https://www.rottweilerhq.com/obedience-training/
- How to solve common puppy problems | Dogs Trust https://www.dogstrust.org.uk/dog-advice/puppy/solve-comm on-puppy-problems
- Training Rottweilers An Honest, Realistic Rottweiler
 Training Guide Best Mate Dog Training | Online Dog

Training Without Treats https://www.bestmatedogtraining.co.nz/training-rottweile rs

 Understanding Rottweiler Behavior: Key Traits & Training Tips
 https://capaceddogcoptor.com/understanding.rottweiler.be

https://capecoddogcenter.com/understanding-rottweiler-be havior-what-every-owner-should-know/

- How to Train a Rottweiler Puppy? (With 9 Professional Tips)

https://dogsacademy.org/how-to-train-rottweiler-puppy/

- How to Train a Rottweiler to Be a Guard Dog (Step-by-Step Guide) – Dogster – <u>https://www.dogster.com/dog-training/how-to-train-rottwe</u> <u>ilers-to-be-guard-dogs</u>
- Rottweiler Puppy Training: The Surprising Truth About When to Start – <u>https://iheartdogs.com/rottweiler-puppy-training-the-sur</u> <u>prising-truth-about-when-to-start/</u>